## 2024

**Budget Overview** 

### Volume I













A premier county in which to live and work.



## 2024 Adopted Budget Dakota County, Minnesota For the Fiscal Year

#### **Beginning January 1, 2024**

This document is an overview of the 2024 Adopted Budget for Dakota County, Minnesota. We hope this document will enhance your understanding of how the County is organized, the services it provides, and the funding sources used to provide those services. The County's purpose is to deliver the highest quality of services as efficiently, effectively, and responsively as possible. Dakota County aims to be a premier county in which to live and work. Thank you for the opportunity to serve you and to make Dakota County the best it can be.

#### **Dakota County Board of Commissioners**

Mike Slavik	1st District
Joe Atkins	2nd District
Laurie Halverson	3rd District
William Droste	4th District
Liz Workman	5th District
Mary Liz Holberg	6th District
Mary Hamann-Roland	7th District



#### GOVERNMENT FINANCE OFFICERS ASSOCIATION

# Distinguished Budget Presentation Award

PRESENTED TO

Dakota County Minnesota

For the Fiscal Year Beginning

January 01, 2023

Christopher P. Morrill

Executive Director

The Government Finance Officers Association of the United States and Canada (GFOA) presented the Distinguished Budget Presentation Award to Dakota County, Minnesota for its Annual budget for the fiscal year beginning January 1, 2023. In order to receive this award, a governmental unit must publish a budget document that meets program criteria as a policy document, as a financial plan, as an operations guide, and as a communications device.

This award is valid for a period of one year only. We believe our current budget continues to conform to program requirements, and we are submitting it to GFOA to determine its eligibility for another award.

## **Table of Contents**

INTRODUCTION	4
DAKOTA COUNTY BOARD OF COMMISSIONERS	2
DISTINGUISHED BUDGET PRESENTATION AWARD	
ORGANIZATION OF REPORT	
2024 ADOPTED BUDGET OVERVIEW	
LOCATION AND HISTORY	<i>1</i>
LAND USELAND HISTORY	
LAND USE	10
DEMOGRAPHIC TRENDS	
ECONOMIC TRENDS	
DAKOTA COUNTY BOARD OF COMMISSIONERS	
COUNTYWIDE, ELECTED OFFICIALS	
COMMITTEES OF THE WHOLE	
CITIZEN ADVISORY COMMITTEES AND COMMISSIONS	
DAKOTA COUNTY ORGANIZATIONAL STRUCTURE	17
COUNTY GOALS & OBJECTIVES	
<u>BUDGET AT A GLANCE</u>	
BUDGET HIGHLIGHTS	
CHALLENGES FACING THE COUNTY	21
MAINTAINING FISCAL HEALTH	
PROVIDING SERVICES FOR ALL RESIDENTS	21
LONG-TERM FINANCIAL FORECAST	.22
PROPERTY TAX LEVY PRACTICE	23
SUMMARY OF EXPENDITURES	
OPERATIONS	
CAPITAL IMPROVEMENT PROGRAM & DEBT SERVICE	26
SUMMARY OF REVENUE	
EXPENDITURES & REVENUES BY MAJOR ACCOUNT GROUPS	20
TOTAL EXPENDITURES	30
SALARIES AND WAGES	
EMPLOYEE BENEFITS	
PUBLIC EMPLOYMENT RETIREMENT ASSOCIATION	
DEPARTMENT/COUNTY SUPPORT	
OFFICE SUPPORT	
TRAVEL & TRAINING EXPENDITURES	Jz
CLIENT SERVICES & MATERIALS EXPENDITURES	
CAPITAL EXPENDITURES (INCLUDING EQUIPMENT AND CAPITAL IMPROVEMENT PROJECTS	
BUDGET INCENTIVE PROGRAM EXPENDITURES	
SUMMARY	
TOTAL REVENUE	
PROPERTY TAX	34
LICENSES, FINES & CHARGES	
OTHER REVENUES	
FEDERAL REVENUES	
STATE REVENUES	
OTHER INTERGOVERNMENTAL REVENUES	
FUND BALANCE	
SUMMARY	36
2024 DAKOTA COUNTY BUDGET SUMMARY BY DEPARTMENT	
BUDGET HIGHLIGHTS BY DEPARTMENT38	3-39
BUDGET DEVELOPMENT PROCESS	
PROCESS PLANNING PHASE (JANUARY – MARCH)	40

COUNTY BOARD/COUNTY MANAGER INITIAL BUDGET DIRECTION PHASE	
MARCH – AUGUST)	40
FINANCIAL FORM COMPLETION PHASE (JUNE – AUGUST)	
REVIEW PHASE (JULY – AUGUST)	41
PROPOSED LEVY PHASE (AUGUST – SEPTEMBER)	
RECOMMENDATION PHASE (SEPTEMBER – NOVEMBER)	
PRESENTATION AND ADOPTION PHASE (SEPTEMBER – DECEMBER)	41
PLANNING BASE DEVELOPMENT	
EXPENDITURESREVENUE	
CHANGES TO THE PLANNING BASE	
FINAL BUDGET ADOPTION	
BUDGET COMPLIANCE POLICY	
BASIS OF BUDGETING (ACCOUNTING PERSPECTIVE)	
FUND TYPES	
GOVERNMENTAL FUND TYPE	
GOVERNMENTAL FUND TYPES INCLUDE:	44 4.45
MAJOR FUNDS	
PROPRIETARY FUND TYPE	
OTHER FUND TYPES	
ORGANIZATION STRUCTURE	47
RESERVED AND DESIGNATED FUND BALANCE	48
NONSPENDABLE	
RESTRICTED	
COMMITTED	_
ASSIGNED	
UNASSIGNED	
FUND BALANCE CHANGES	
SUMMARY OF FUND BALANCE CHANGES – MAJOR FUNDS	
FUND BALANCE HISTORY AND PROJECTION	
DEBT MANAGEMENT	
FUTURE BONDING.	54
RATIO OF NET BONDED DEBT TO TAX CAPACITY	
LONG-TERM LIABILITIES - BONDS PAYABLE	
SUMMARY OF BONDS PAYABLE	
COMPUTATION OF LEGAL DEBT MARGIN	
DEBT EXPENDITURES RATIO	
SCHEDULE FOR BOND RETIREMENT	
CAPITAL IMPROVEMENT PROGRAM INTRODUCTION	
EVALUATION OF PROJECT NEEDS	
CIP BUDGET PROCESS	
FUNDING SOURCES	
IMPACT ON OPERATING BUDGET	
COMPLETED CIP PROJECTS	58
ANTICIPATED OPERATIONAL COSTS ASSOCIATED WITH CIP PROJECTS	
PARKS CAPITAL IMPROVEMENT PROJECTS	
MISSION	
PARK SYSTEM PLAN	
2024 – 2028 PARKS CIPSTRATEGIES TO ACCOMPLISH THE 2024 – 2028 PARKS CIP	
FUNDING STRATEGIESFUNDING STRATEGIES	
2023-2027 PARKS CIP SUMMARIES	
TRANSPORTATION CAPITAL IMPROVEMENT PROJECTS	03
TRANSPORTATION CAPITAL IMPROVEMENT PROJECTS	<b>04</b>
- 11V 01V C VIXII VIVII LI UI VIVIVII I	

PLAN GOALS & PROGRAMMING STRATEGIES	64
PROPOSED INVESTMENTS FOR THE 2024 - 2028 CAPITAL IMPROVEMENT PROGRAM	67
HIGHLIGHTED HIGHWAY PROJECTS	
BUILDING CAPITAL IMPROVEMENT PROJECTS	71-72
BACKGROUND	72
HIGHLIGHTS OF THE 2024 BUILDINGS CAPITAL BUDGET AND 2024-2028 CAPITAL	
IMPROVEMENT PROGRAM	72
BUILDING CIP FINANCIAL SUMMARIES*	72-73
ENVIRONMENTAL RESOURCES CAPITAL IMPROVEMENT PROJECTS	
PLAN GOALS & PROGRAMMING STRATEGIES	73
STRATEGIES TO ACCOMPLISH THE 2024 - 2028 ENVIRONMENTAL RESOURCES CIP	
TRANSPORTATION SALES & USE TAX CAPTIAL IMPROVEMENT PROJECTS	
BYLLESBY DAM CAPITAL IMPROVEMENT PROJECTS	
MISSION	76
DATA NETWORKS CAPITAL IMPROVEMENT PROJECTS	77-79
REGIONAL RAIL AUTHORITY'S CAPITAL IMPROVEMENT PROJECTS	80-81
DEPARTMENTAL INFORMATION	
FINANCIAL POLICIES AND GUIDELINES	
FINANCIAL PHILOSOPHY	
LONG-RANGE FINANCIAL POLICIES	
FUND BALANCE MANAGEMENT	
BACKGROUND	
DAKOTA COUNTY'S FUND BALANCE PLAN	
EXPLANATION OF FUND BALANCE PLAN COMPONENTS	
DEBT ADMINISTRATION POLICY	
INVESTMENT POLICY	112-114
BUDGET COMPLIANCE POLICY	
ITEM 1: METROPOLITAN COUNTIES PROPERTY TAX RATES	
ITEM 2: METROPOLITAN COUNTIES PER CAPITA PROPERTY TAX	116
ITEM 3: DAKOTA COUNTY PARK SYSTEM	
ITEM 4: INTERSECTION CAPACITY MAP	
ITEM 5: INTERSECTION - INTERCHANGES MAP	119

## **ORGANIZATION OF REPORT**

#### 2024 Adopted Budget Overview

The 2024 Adopted Budget Overview contains the following sections:						
Dakota County Facts	Land use, demographic and economic trends					
Dakota County Structure	Board of Commissioners and countywide, officials; Committees of the Whole; Citizen Advisory Committees; and overall organizational structure					
Budget Summary	County goals and objectives; budget at a glance; budget highlights and challenges; property tax levy practices; and summaries of revenues and expenditures					
2024 Adopted Budget Overview	Expenditures and revenues by major account group; expenditures and revenues by department; adopted budget highlights by department; budget development process; fund types and balance; and changes in fund balance					
Debt	Debt management; debt ratio; long-term liabilities; and schedule of bond retirement					
Capital Improvement Program (CIP)	Impacts on operating budget; Park CIP; Buildings CIP; Transportation CIP; Environmental Resource CIP; Transportation Sales and Use Tax CIP; Byllesby Dam CIP: Data Networks CIP; and Regional Rail CIP					
Departmental Information	Department information including position summary schedule; departmental and program descriptions, goals, and objectives; and performance measures					
Financial Policies and Guidelines	Financial philosophy and guidelines; fund balance management; debt administration; investment policy; and budget compliance policy					
Appendix, Glossary and Index	Property tax comparison; employee summary; department summaries; and definition of terms					

Page | 7

This page intentionally left blank.

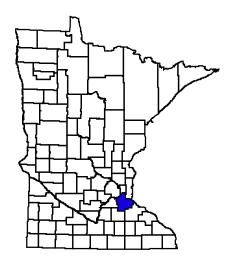
## **DAKOTA COUNTY FACTS**

This Section provides information on the following:

- Location & History
- Land Use
- Demographic Trends
- Economic Trends

#### **Location and History**

In 1849, the Minnesota Territory legislature created nine original counties, including Dakota. The County's original boundary extended only as far south as Hastings but extended west several hundred miles to the Missouri River in the current State of South Dakota. Large numbers of European settlers began arriving to the region in the mid-1850s. With increased population, Minnesota became a state in May 1858, nine years after the creation of Dakota County. Dakota County has an area of 587 square miles, including 12 townships and 22 full and fractional, incorporated municipalities. It is one of seven counties comprising the Twin Cities metropolitan area. The County lies within the confluence of the Minnesota and Mississippi Rivers along the northern border and the confluence of the Mississippi and St. Croix Rivers on the eastern border. The county seat, Hastings, is located on the Mississippi River 18 miles southeast of the state capital, Saint Paul.



#### **Land Use**

Before the 1950s, land in Dakota County was used primarily for agriculture. Since that time, major transportation improvements and continued growth in the metropolitan area have brought more intense land use to the County. Land use in Dakota County is a mix between first-ring suburbs (West St. Paul, Mendota Heights), second-ring suburbs (Eagan, Burnsville) and third-ring suburbs (Lakeville, Rosemount). There are small cities that existed before suburban growth moved close to their borders, such as Hastings and Farmington.

Land development continues in the County, albeit more slowly than in previous decades. Prior to 2010, the rate of consumption (acres converted from agricultural use or open space to development) averaged between 2,200 and 2,900 annually. Since then, the rate has decreased to about 1,000 acres per year. Roughly 65% of Dakota County's total land acres is agriculture and undeveloped. According to 2021 Census (ACS) population estimates, the average population density is 753 people per square mile.

#### **Demographic Trends**

Dakota County is the third most populous county in Minnesota, with an estimated population of 443,341 based on 2022 census data. Between 2010 and 2022, Dakota County's population increased by 11%, adding 44,130 people. According to Census estimates, 2008 was the first year since 1977 that Dakota County gained less than one percent in population, with most subsequent years continuing a growth rate of less than one percent.

Over the next 30 years, regional growth is projected to continue to slow with an average rate of approximately 0.4% per year. The seven-county metropolitan region is anticipated to increase by 12.6% between 2023 and 2050, to a total population of just over 3.6 million residents. The State Demographer projects Dakota County will attain a population of about 494,000 people by 2050.

The estimated total number of households (including living alone) in Dakota County is 179,343, based on the 2022 Census Population Estimates Program. This represents an increase of 12.3% over 2010. The average household size has decreased slightly over the last decade from 2.6 to 2.5 persons.

As development continues to move outwards from the urban core of Minneapolis and St. Paul, largely residential second and third-ring suburban communities will increase in population in Dakota County. At 74,553, Lakeville is the most populated city in Dakota County having overtaken second-ring suburban cities Eagan (67,534) and Burnsville (63,936). With land for development running short in the second ring, the third-ring cities of Lakeville and Rosemount are experiencing significant gains in population. The Metropolitan Council expects Lakeville and Rosemount to gain an additional 19,000 and 12,000 residents, respectively, between 2020 and 2040.

Table 1 Dakota County Population 1970-2040

1970	1980	1990	2000	2010	2020	2030	2040
139,808	194,279	275,227	355,904	399,211	440,317	460,122	479,917

Other important demographic facts about Dakota County:

- Diversity is growing in Dakota County. Since 2000, Dakota County's population is becoming more racially and ethnically diverse, including both native born and foreign-born residents. In 2022, 25% of the population identified themselves as members of a racial minority group and is projected to increase to 45% of the population by 2055. By 2055, the non-white population in Dakota County is projected to grow by almost 30.3%, from an estimate of 112,282 non-white residents in 2022 to 227,835 by 2055. Hispanic/Latino, Asian and Black or African American are the largest non-white population groups.
- Student diversity is also increasing. During the 2022-2023 school year, 41.9% (30,291) of students in grades kindergarten through 12th grade were of racial and ethnic minority groups, having increased almost 80% since 2011. More than 150 different languages other than English are spoken by students in schools in Dakota County.
- Dakota County's median age is increasing. In 1990, the median age was 30.2 years; in 2022 it was 39. By 2030, as a percentage of the total population, the working age population (ages 18-64) will decrease 3%, while the 65 and older population will increase 4%.
- Dakota County residents demonstrate notable levels of educational attainment. In 2022, 95.7% of the population (over the age of 25) had a high school degree or higher; 45.6% had a bachelor's degree or higher. Minnesota attainment rates in 2022 were 94% (high school degree or higher) and 39.1% (bachelor's degree or higher), both exceeding National averages.

#### **Economic Trends**

Dakota County unemployment trends have consistently remained below State and National averages. Between 2010 and 2022, the unemployment rate in Dakota County has generally decreased. In 2023, the State unemployment rate was 3.0%, the National unemployment rate was 3.6% and Dakota County's unemployment rate was 2.7%.

Generally, Dakota County is considered to have an economically healthy mix of industry types. Five industries (retail trade, manufacturing, health care and social assistance, transportation and warehousing, and accommodation and food services) employed over 50% of the total workforce in Dakota County in 2022. The Minnesota Department of Employment and Economic Development (DEED) projects that professions in the leisure and hospitality fields will have the highest growth rate during the next several years. Affordable housing has become more limited with greater competition for existing moderately priced units. Lower income families and renters are affected the most. Further, the demand for affordable housing is critical for senior citizens, the population of which will increase substantially in Dakota County and the metropolitan area in the next 15 years.

The rate of home ownership in Dakota County has decreased from 75.3% in 2010 to 73.9% in 2022. According to the Minneapolis Area Association of Realtors, the median sale price of residential property in Dakota County in 2022 was \$375,000, which is a 20.6% increase from 2020. In 2022, 51% of the renter households and 19% of those who own homes (with mortgage) were cost burdened. Cost burdened households are those that spend more than 30% of their gross income on housing and related costs.

Annual average wages paid by employers in Dakota County have risen from \$45,396 in 2010 to about \$69,732 in 2022. For 2022, the median household income was \$97,501 in Dakota County compared to the State of Minnesota's median income amount of \$82,338.

The labor force in Dakota County has grown over the last decade. In 2023, the number of residents who were eligible to be considered part of the labor force was 243,885, an 7.3% increase compared to 227,259 in 2010. Though labor force growth has slightly more variability than population growth, in general the labor force growth rate is not keeping pace with population growth.

Rates of poverty among Dakota County residents remain below State and National averages. According to the 2022 American Community Survey, 6% of the Dakota County population was below the federal poverty level. The State and National poverty rate were 10.2% and 12.8%, respectively.

Page | 12

## **DAKOTA COUNTY STRUCTURE**

This Section provides information on the following:

- Dakota County Board of Commissioners
- · Dakota County Countywide, Elected Officials
- · Committees of the Whole
- Citizen Advisory Committees & Commissions
- Dakota County Organizational Structure

#### **Dakota County Board of Commissioners**

Dakota County (County) is governed by a seven-member Board of Commissioners (Board) individually elected from seven separate districts. The County Board adopts by resolution a schedule of regular county board and committee meetings each year. Generally, the board meets twice a month in regular meetings, which are recorded for distribution to cable television companies for broadcast and also can be viewed live on the county's website. Each committee generally meets once each month and meetings are not recorded for broadcast and are not available for live streaming.

Dakota County Board of Commissioners									
District	Name	Begin Term	End Term						
1st	Mike Slavik	2013	2026						
2nd	Joe Atkins (Chair)	2017	2026						
3rd	Laurie Halverson	2021	2026						
4th	William Droste	2023	2024						
5th	Liz Workman	2009	2024						
6th	Mary Liz Holberg	2015	2026						
7th	Mary Hamann-Roland	2021	2024						

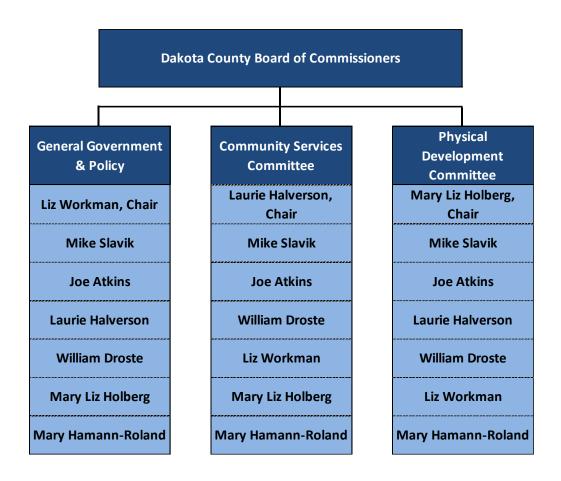
#### **Countywide, Elected Officials**

Dakota County also elects two countywide officers for the discharge of public safety duties: the County Attorney and County Sheriff. These officials each serve a four year term upon election.

Countywide, Elected Officials								
Office	Name	Begin Term	End Term					
County Attorney	Kathryn Keena	2023	2026					
County Sheriff	Joe Leko	2023	2026					

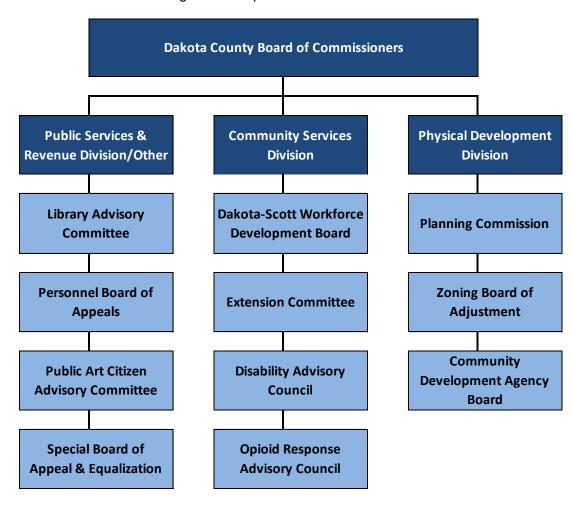
#### **Committees of the Whole**

There are three Committees of the Whole, which all Board members serve on: General Government & Policy Committee of the Whole; Community Services Committee of the Whole; and Physical Development Committee of the Whole.



#### **Citizen Advisory Committees and Commissions**

The Board also appoints a number of individuals from the community to serve on Citizen Advisory Committees. Each of these advisory groups receives direction from the Board in the form of work plans. These various committees, commissions and boards provide advice and insight for the Board when it renders decisions on germane topics.

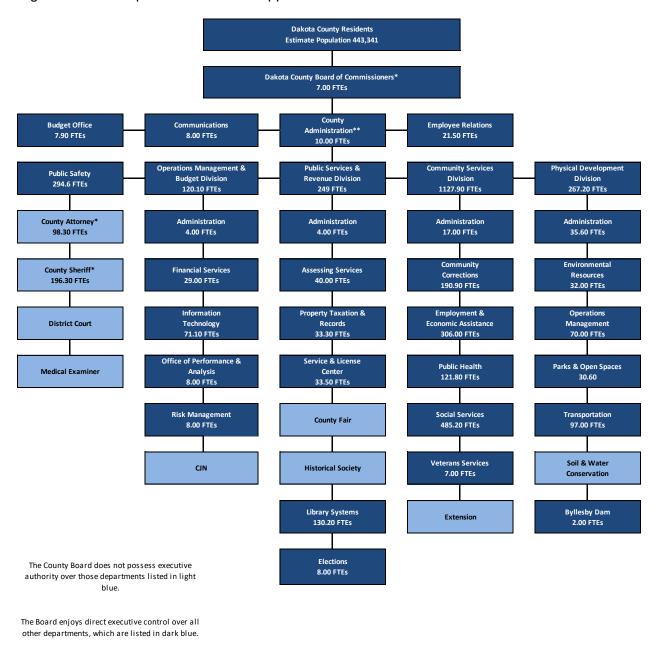


\*Elected Officials

\*\*2.00 FTE in County Administration are being held for future use in other departments.

#### **Dakota County Organizational Structure**

The 2024 Adopted Budget authorizes funding for 2,113.2 Full Time Equivalent (FTE) employees. The following organizational chart outlines the allocation of FTEs among the various County departments as well as the County's reporting relationships. For the description of the County's organization units please refer to the Appendix Item 7.



## **BUDGET SUMMARY**

This section provides information on the following:

- County Goals and Strategies for the Upcoming Fiscal Year
- 2024 Adopted Budget at a Glance
- 2024 Adopted Budget Highlights
- Challenges Facing the County
- Property Tax Levy Practices
- Overview of Expenditures
- Overview of Revenues

#### **County Goals & Objectives**

Dakota County works diligently to manage strategically by using important tools such as a countywide strategic plan with relevant performance indicators, regular cross-departmental meetings to evaluate improvement on performance indicators, ongoing monitoring of community indicators to provide context for our work, and a routine residential survey to gather public opinion.

Dakota County has been engaged in this work for several decades. In 2017, the Board adopted a new strategic plan, which affirmed the existing vision and Dakota County's vision is to be a premier place in which to live and work.

Dakota County's mission is to provide efficient, effective, and responsive government.

mission (above) and identified four goals and 15 strategies to achieve both. Each year, the Board also adopts a set of annual strategic priorities, to emphasize timely initiatives used to meet its longer-term goals. The goals for Dakota County include:

- 1. A great place to live
- 2. A healthy environment with quality natural areas
- 3. A successful place for business and jobs
- 4. Excellence in public service

In alignment with the strategic plan, other efforts further the use of strategy and data to inform policy and budget decisions, such as:

- Fourteen performance measures have been identified and align with the goals and strategies in the strategic plan. These measures represent the County's base business operations and intended intermediate outcomes.
- Quarterly meetings are held with County Administration, internal services, and all
  departments involved in the outcome of strategic plan performance measures. The
  meetings provide an opportunity for departments to talk about operational issues and
  processes, as well as resource needs, in a format that focuses on data and allows for
  collaborative problem-solving across the organization.
- Annual Budget Summaries produced by the divisions and departments document not only budget requests, but achievements and challenges supported by performance indicators and linked to the strategic plan.
- Ongoing monitoring of community indicators provides timely data and analysis on external socioeconomic, demographic, and other trends in the County and informs future strategic direction and policies.
- A statistically valid residential survey is conducted every two to three years. The County conducted such a survey in the spring of 2022. The survey provides valuable information on the priorities and concerns of County residents. This information helps the Board achieve its responsibilities as a policymaking body.

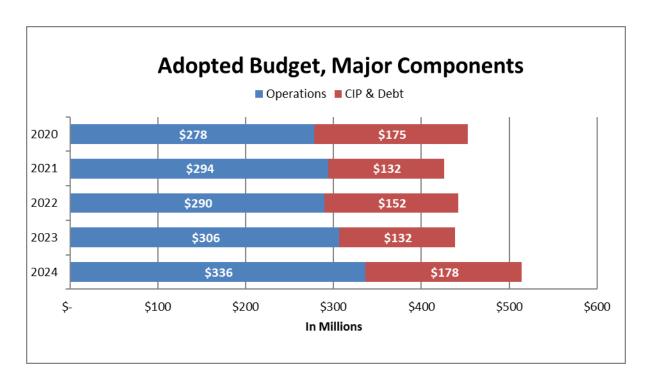
To view more on Dakota County's strategic plan please refer to the County's external website: <a href="https://www.co.dakota.mn.us/Government/Analysis/StrategicPlan/Pages/default.asp">https://www.co.dakota.mn.us/Government/Analysis/StrategicPlan/Pages/default.asp</a>

<u>X</u>

#### **Budget at a Glance**

The Adopted Budget for the upcoming 2024 fiscal year totals \$514.3 million. As compared to the previous year, this budget increased total budgeted spending by \$76.3 million, an increase of 17.4%. Under the 2024 Adopted Budget, Dakota County increased total operating spending by \$30 million, an increase of 9.8% and increased Capital Improvement Program spending by \$46.3 million, an increase of 35.1% as compared to the previous fiscal year. These increases coupled with the increases in state and federal revenues as well as the use of fund balance allowed the County to limit the Certified Property Tax Levy (Levy) to \$152.5 million, an increase of 3.5% for the upcoming fiscal year.

The chart below outlines the two major components of the previous five years of adopted budgets. As indicated by the chart, expenditures in operating and capital budgets increased for 2024.



#### **Budget Highlights**

- Reflects disciplined spending and a 3.5% growth in levy in response to economic uncertainties
- Meeting the challenges of a competitive workforce with increases in employee compensation
- Includes strong investment in our roads, parks, equipment, and technology
- Great Recession and aftermath led to a smaller budget, reaffirmed priorities, and long-term planning
- Sound fiscal management principles continue to apply: levy and fund balance management
- Funds operating cost pressures through internal reallocations and savings and increased external revenues
  - 100.22 Full-Time Equivalent (FTE) employees were added for 2024 funded mainly from additional State & Federal revenues and with internal reallocating of expenses
  - o Since 2020, workforce increased by net 193.2 FTE's
  - Adopted 2024 levy increased 3.5% compared to 2023
  - Median-priced home will see about \$10 increase in County taxes
- Sound long-term financial plan supports future budget and service stability
  - Budget is structurally balanced—ongoing costs funded with reliable revenue sources
  - County reserve levels and state and federal revenue reliance are prudent and recognize continuing long-term economic and budget uncertainty

#### **Challenges Facing the County**

- Maintaining fiscal health during economic and policy uncertainty
- Providing services for all residents

#### **Maintaining Fiscal Health**

The 2024 Adopted Budget recognizes the uncertainty and risk present in both the State of Minnesota and Federal Government budgets. As in previous years, the County assigns general purpose aid revenue from the State of Minnesota to the County Improvement Program (CIP) as opposed to the operating budget. Given the volatility and therefore inherent risk of this funding source, the County prefers to delay or modify the construction of capital projects as opposed to upsetting regular County operations. The County will continue this strategy for the foreseeable future.

#### Providing services for all residents

Many of the services provided by the County are for citizens with specific needs. However, the County provides many services that are intended for the general population--services such as transportation, parks, and libraries. Increasing demand for services for individual citizens having specific needs makes it difficult to provide additional funding to meet the growing needs of the general population.

Page | 21

#### **Long-Term Financial Forecast**

Dakota County practices a long-term financial budget forecast utilizing the following assumptions:

- Total annual operating cost growth: 9.8%
- Amount of 2024 CPA budgeted in operations: 93%
- Future labor contracts renegotiated at rates similar to current contracts.
- · No debt—cash for capital projects
- · Stable state budget
- Maintain structural balance in operations

The following possible significant changes to the outlook have been identified:

- National economic trends
- The labor market
- Federal policy changes
- · State budget, mandates, and systems performance
- Post pandemic future environment

Other long-term issues not currently built into current planning models:

- Housing and self-sufficiency initiatives
- Parks natural resource and visitor services planning implications
- Space planning

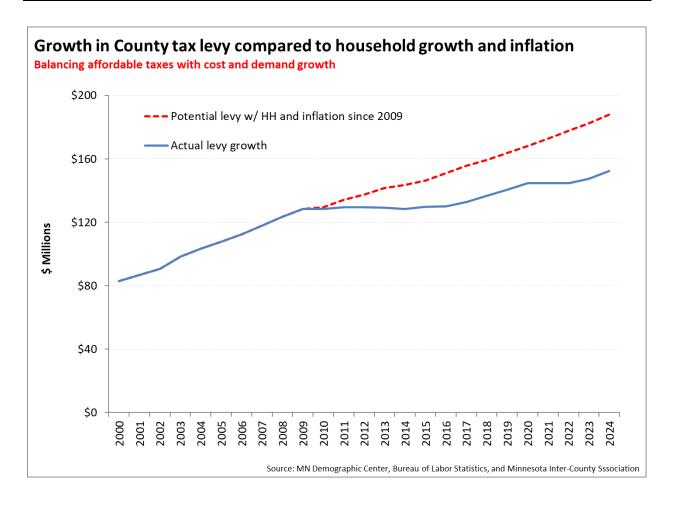
The following chart illustrates how Dakota County is utilizing forecasting to manage levy changes over the next several years. Assuming standard inflationary growth, along with modest increases in revenues and new additions to the budget the County is projected to have levy growth of 10.3% in 2025.

In millions

	A	2024 dopted audget	2025 Estimated Inflation	Pr	2025 ojected Sudget	2026 Estimated Inflation	Pro	2026 ojected udget	2027 Estimated Inflation	Pro	2027 ojected sudget
Expenditures											
Personnel Costs	\$	248.4	6.0%	\$	263.3	6.0%	\$	279.1	6.0%	\$	295.8
Non-Personnel	\$	77.1	2.0%	\$	78.6	2.0%	\$	80.2	2.0%	\$	81.8
Capital Equipment	\$	10.7	0.0%	\$	10.7	0.0%	\$	10.7	0.0%	\$	10.7
	\$	336.2	4.9%	\$	352.6	4.9%	\$	370.0	5.0%	\$	388.4
Revenues											
Charges for Services/Other	\$	70.2	0.0%	\$	70.2	0.0%	\$	70.2	0.0%	\$	70.2
State	\$	74.4	0.7%	\$	74.9	0.7%	\$	75.4	0.7%	\$	76.0
Federal	\$	44.4	1.8%	\$	45.2	1.8%	\$	46.0	1.8%	\$	46.8
	\$	189.0	0.7%	\$	190.3	0.7%	\$	191.7	0.7%	\$	193.0
Property Taxes	\$	147.2	10.3%	\$	162.3	9.9%	\$	178.4	9.5%	\$	195.4

#### **Property Tax Levy Practice**

Since 1989, Dakota County has had the practice of limiting the change in property taxes to the same rate as population growth plus inflation. The County calls this taxing practice "Same Price per Citizen" (SP/C). In 2024, the County maintained the lowest levy per capita in the State of Minnesota and the lowest property tax rate among the seven metropolitan counties. The County is committed to maintaining a low property tax levy, while providing cost efficient, highly effective, and customer-friendly services.



The above chart compares the actual and forecasted levy growth through 2024 to the potential levy per household with inflation since 2009. This chart indicates that the per household levy increase has generally reflected inflation, but has been lower than inflationary increases in recent years. It is projected that this trend will continue into the future. In other words, the price of operating the Dakota County government is considerably less than the average.

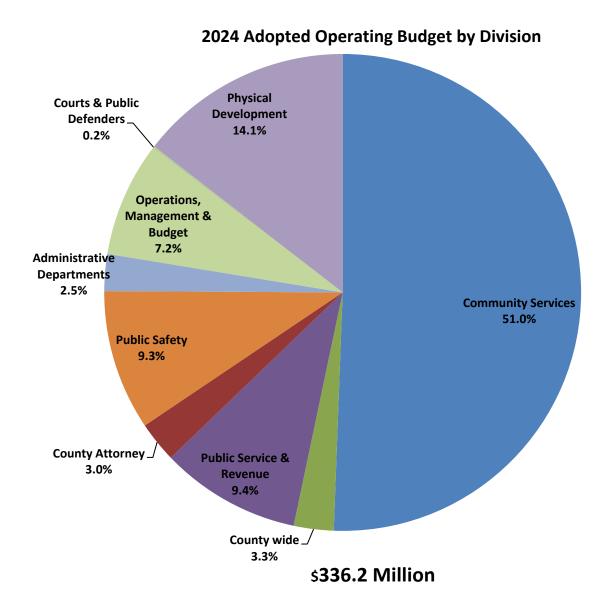
#### **Summary of Expenditures**

The 2024 Adopted Budget authorizes a total of \$514.3 million in expenditures. As mentioned above, the amount represents a 17.4% increase as compared to the 2023 Adopted Budget.

#### **Operations**

Total spending for operations (excluding Capital Equipment) increased from 2023 to 2024. The 2024 Adopted Budget authorizes operating expenditures totaling \$336.2 million, an increase of \$30 million or 9.8%.

The chart below summarizes the authorized expenditures by division. As with past years, Community Services, the County's largest division, consumes slightly more than half of the operating budget.

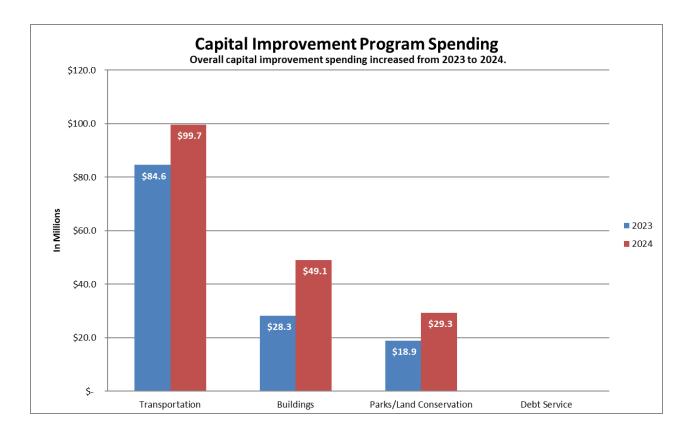


Page | 25

#### **Capital Improvement Program & Debt Service**

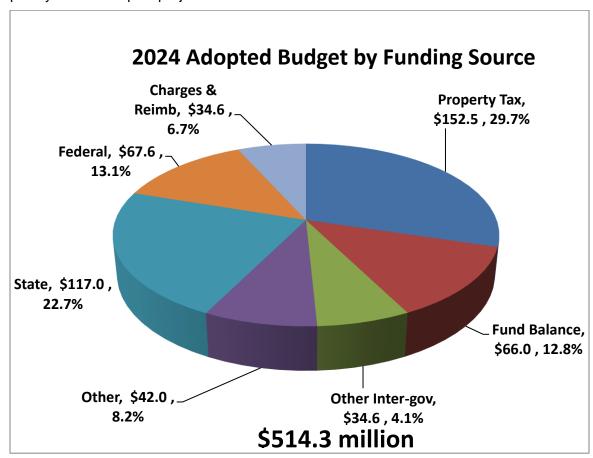
The 2024 Adopted Budget for the Capital Improvement Program (CIP) is \$178.1 million, an increase of \$46.3 million or 35.1%. Generally, the CIP includes the funding for all transportation, buildings, and parks projects. The content of each of these categories is discussed in greater detail beginning on page 57.

Dakota County will not have any outstanding bond debt in 2024. As with the CIP, debt service is discussed in greater detail beginning on page 54. The following chart provides a comparison of the current and previous year's budgets for both CIP and debt service.



#### **Summary of Revenue**

The relative mix of funding sources has remained fairly constant over the past several years with the greatest fluctuations typically occurring in Other Revenue and often in the capital budget, resulting from bond proceeds and revenue from Other Governments including revenue from cities for road construction. Variances in the proportion of State and Federal funding will also more frequently occur in capital projects.



Property tax dollars fund a significant portion of the County's budget: 29.7% for 2024 Adopted Budget. The County's property tax is the largest and most stable source of funding. In recent years, the proportion of the County's budget derived from the property tax has either stayed the same or slightly increased. The property tax levy is set annually by the County Board and cannot be adjusted during the year per State law.

State, Federal, and other intergovernmental revenue (e.g., Metropolitan Council and cities) combined fund 42.6% of the total 2024 Adopted Budget. In total, revenues from these three sources increased from \$159.6 million in 2023 to \$219.2 million in 2024, an increase of \$59.6 million or 37.3%.

Fund balance use also funds a portion of the County's annual expenditures, \$66.0 million for the 2024 Adopted Budget. Environmental Resources is funded by a special revenue fund. The County's practice has been to offset the entire cost of their operation with a budgeted use of fund balance to ensure the costs are covered by non-property tax sources. It is important to note, however, that the source of revenue for their operating fund is general revenue, and the expenditures from that fund do not exceed the revenues on an ongoing basis.

### **2024 Adopted Budget Overview**

This section provides information on the following:

- Expenditures and Revenues by Major Account Groups
- Expenditures and Revenues by Divisions/Departments
- Adopted Budget Highlights by Department
- Budget Development Process
  - Budget Schedule
  - o Planning Base Development
  - Changes to Planning Base
  - Final Budget Adoption
  - Budget Compliance Policy
  - Basis of Budgeting
- Fund Types
- Explanation of Reserved and Designated Fund Balance
- Changes in Fund Balances

#### **Expenditures & Revenues by Major Account Groups**

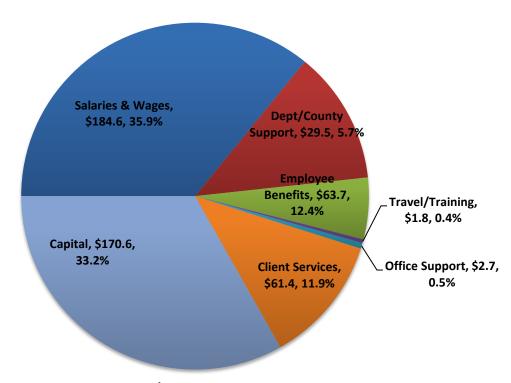
This section provides an overview of revenues and expenditures for the 2024 Adopted Budget by account group. The chart below provides a general summary of the various revenues and expenditures for the 2024 Adopted Budget as well as a summary of the historical data used to inform this budget.

Dakota County Financial Summary							
			2023	2024	2024	% Change	
			Adopted	Planning	Adopted	2023 to	
Expenditures	2021 Actual	2022 Actual	Budget	Base	Budget	2024	
Full-Time Equivalents (FTE)			2012.78	2048.78	2113.00	5.0%	
Salaries & Wages	147,949,691	150,394,061	167,985,809	179,454,902	184,641,586	9.9%	
Employee Benefits	49,013,173	50,703,174	57,285,546	61,668,789	63,742,348	11.3%	
Department & County Support	27,003,501	31,012,586	25,167,262	28,393,504	29,423,069	16.9%	
Travel & Training	981,159	1,329,937	1,729,583	1,825,040	1,840,029	6.4%	
Office Support Costs	2,175,251	2,527,687	2,269,960	2,537,586	2,517,870	10.9%	
Client Services & Materials	83,647,360	62,206,281	60,029,759	60,477,287	61,349,934	2.2%	
Capital	121,989,478	100,613,248	122,624,443	163,007,909	169,852,313	38.5%	
Budget Incentive Program (BIP)	401,480	768,100	897,763	921,513	921,513	2.6%	
Transfers to Other County Funds	8,245,569	121,250	23,750	12,608,251	12,608,251	0.0%	
Total Expenditures	441,406,662	399,676,324	438,013,875	510,894,781	526,896,913	20.3%	
Revenues							
Property Tax	144,613,647	146,563,028	147,361,306	152,518,952	152,518,952	3.5%	
Licenses, Fines & Charges	35,850,214	37,632,539	33,142,244	33,805,085	34,588,760	4.4%	
Other Revenue	24,970,463	23,535,785	45,922,510	52,750,795	54,533,255	18.8%	
Federal Revenue	54,461,431	52,310,136	53,562,498	66,507,386	67,598,183	26.2%	
State Revenue	109,561,559	98,447,857	87,709,557	108,241,686	116,993,007	33.4%	
Other Intergovernmental Revenue	16,278,423	12,371,825	18,274,044	34,491,001	34,621,001	89.5%	
Transfer from Other County Funds	10,527,574	6,580,437	23,750		-	0.0%	
Total Revenue	396,263,311	377,441,607	385,995,909	448,314,905	460,853,158	19.4%	
Fund Balance							
Fund Balance	45,143,351	22,234,717	52,017,966	62,579,876	66,043,755	27.0%	
Total Source of Funds	441,406,662	399,676,324	438,013,875	510,894,781	526,896,913	20.3%	

#### **Total Expenditures**

At \$514.3 million, the 2024 Adopted Budget reflects a 17.4% increase in total spending as compared to the 2023 Adopted Budget. As seen in the graph below, the County spends approximately 48.7% of the total budget on wages, benefits, and travel and training. The remaining portions of the County's expenditures are divided among capital and departmental activities, which include client services and department support. The Other Support category includes office materials and supplies, and other purchased support services.

#### 2024 Adopted Budget, Account Group



\$514.3 Million

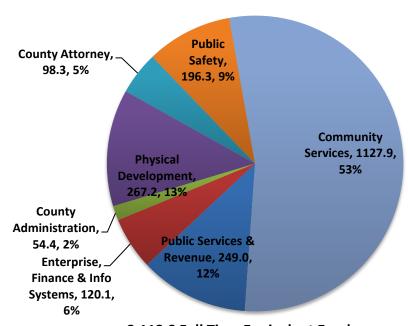
#### Salaries and Wages

The 2024 Adopted Budget increased Full-Time Equivalents (FTEs) from 2012.78 in FY2023 to 2113.2 in FY2024, or an increase of 5.0%. The County maintains the lowest number of employees per 1,000 residents in the seven metropolitan county areas.

The chart below provides a breakdown of the County's workforce by division. The increase in the number of FTEs, coupled with an increase in salaries, bring total budgeted expenditures for salaries and wages increase from \$168.0 million in 2023 to \$184.6 million in 2024, or an increase of 9.9%.

#### **Full Time Equivalent Employees, Division**

More than half of all County employees work in Community Services



2,113.2 Full Time Equivalent Employees

#### **Employee Benefits**

In 2012, the County released Request for Proposals for the entire suite of employee benefits, including health, dental and life insurance. During this process, the County decided to utilize a self-insured health insurance model. This change was effective on January 1, 2013. Consequently, this new financing strategy allows the County to realize considerable savings and slow the ever-increasing cost of healthcare. In total, the Employee benefits budgets increased from \$57.3 in 2023 to \$63.7 million in 2024, or a 11.3% change.

#### **Public Employment Retirement Association**

By Minnesota state law the County contributes a percentage of each employee's gross wages to the Public Employment Retirement Association (PERA). Given the County's increase level of FTEs, the 2024 Adopted Budget PERA budget increased proportionally.

#### **Department/County Support**

Department & County Support expenditures are used for the purchase of services, project support or activities related to the general support of County operations. The expenditures increased from \$25.2 million in 2023 to \$29.5 million in 2024, an increase of \$4.3 million or 16.9%.

#### **Office Support**

Office Support expenditures are used to record administrative costs common to most departments, such as office supplies, postage, printing cost and phone services. In total the Office Support budget increased from \$2.5 million in 2023 to \$2.7 million in 2024, or 10.2%.

#### **Travel & Training Expenditures**

Travel and Training expenditures account for those activities related to the general travel of employees while performing their duties (e.g. commuting to an offsite location for client services) and those costs incurred during employee related training, such as conferences and seminars. The most common expense in this category is mileage reimbursement.

In total the Travel/Training budget increased from \$1.7 million in 2023 to \$1.8 million in 2024, or 6.4%.

#### **Client Services & Materials Expenditures**

Client Services and Material expenditures include costs for both direct materials and supplies for County services generally and for citizen and client services specifically. Direct material and supplies are used to record the cost of materials that directly benefit citizens or clients. Citizen and client services are used to record the cost of purchasing services for citizen or clients, such as payment to vendors, which offer specific or unique services on behalf of the County. Expenditures budgeted in citizen and client services are frequently funded from other entities and are considered "pass-through" funds. Increases and decreases in these types of expenditures typically have corresponding changes in revenue.

For the 2024 Adopted Budget, the client services and material costs are budgeted at \$61.4 million, an increase of \$1.4 million or 2.3% when compared to the 2023 Adopted Budget.

#### Capital Expenditures (including equipment and capital improvement projects)

Capital includes expenditures for the Capital Improvement Program (CIP) and Capital Equipment Program (CEP). The budget for this account category includes all CIP and Debt Service expenditures and capital equipment with a value typically greater than \$20,000. Capital equipment purchases less than \$20,000 are typically purchased with Budget Incentive Program (BIP) funds.

Dakota County has a practice of planning for and funding the operational costs of building projects in advance. An example is that in 2006 the County Board approved the construction of a new library to open in 2009. Beginning with the 2005 budget year, the County began designating current property tax levy for future operating expenses associated with the new library, because property tax levy had been gradually set-aside each year there was not an increase in the County's budget in 2009 related to the opening of the library, above the amount set-aside, nor was there a greater-than-average increase in the 2009 budget. Rather, the funds, which were set aside, were reallocated in the 2009 budget process to the Library department.

Total capital spending (including Debt Service) will increase from \$123.3 million in 2023 to \$170.6 million in 2024, a \$47.3 million increase, or 38.3%. These year-to-year changes reflect the inclusion of large one-time projects budgeted in 2024. The largest components of the CIP

Page | 32

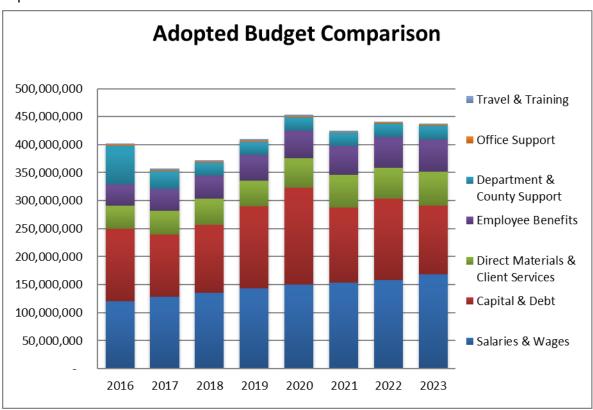
(Building, Parks and Transportation) are discussed in greater detail in the CIP section of the budget.

#### **Budget Incentive Program Expenditures**

Budget Incentive Program (BIP) expenditures are recorded across all account categories; however, for budgeting purposes, BIP is budgeted in one capital expenditure account. Departments are not required to indicate in the budget how they plan to spend BIP funds, although they are requested to formulate a "BIP Spending Plan" for internal review, which is approved by County Administration. For the 2024 Adopted Budget, total BIP expenditures are budgeted at \$0.9 million, with no change from the previous years adopted budget.

#### **Summary**

The graph below provides a general summary of the previous seven years of adopted budget expenditures.



#### <u>Total Revenue</u>

For the 2024 Adopted Budget, revenues increased from \$438 million in 2023 to \$514.3 million, an increase of \$76.3 million or 17.4%. The increase in revenues from 2023 to 2024 is primarily attributed to interest on investments and increased state and federal revenues.

#### **Property Tax**

The Property Tax Levy is the County's largest, most flexible, and most stable source of funding. Given the County's commitment to reallocate internal resources and rely upon fund balance to fund one-time or time-limited expenditures, the County was able to limit the 2024 Certified Property Tax Levy at \$152.5 million in 2024. As in previous years, the County assumes and strives for either no or modest changes in the Property Tax Levy.

#### Licenses, Fines & Charges

Licenses, Fine and Charges account for revenues derived from fees charged for County services. In order to budget for these revenues, the County relies on a five-year average to understand the overall trend. Additionally, the County performs regular fee studies to ensure that charges in this category are recovering the costs of performing the service in question. In some case, however, fees are in fact set by State law or regulation and not subject to modification. In that case, the County assumes the fees will remain flat.

Under these assumptions, the total budget for Licenses, Fines and Charges increased from \$33.2 million in 2023 to \$34.6 million in 2024, an increase of 4.4%.

#### Other Revenues

Generally, Other Revenues include a variety of revenue sources, including property taxes (not collected through the Property Tax Levy), penalties and miscellaneous revenue. The 2024 Adopted Budget assumes Other Revenues to total \$41.9 million, a decrease of \$4.0 million or 8.7%. Like Licenses, Fines and Charges, these revenues are calculated with a five-year average and as reflected in previous budgets and actuals, they remain a volatile source of revenue.

#### **Federal Revenues**

Federal Revenue accounts for aid and other funding received from the federal government, such as monies to support federal entitlement programs. These revenues are adjusted using a five-year average as well as an analysis of the current grant awards maintained by the County. Federal revenues increased from \$53.6 million in 2023 to \$67.6 million in 2024, a change of \$14 million or 26.2%. The first chart on the following page summarizes the major changes in Federal Revenues by department.

Page | 34

Changes in Federal Revenue						
	2024 Adopted	% of	Change from			
Department	Budget	Expenditures	2023			
Employment & Economic Assistance	23,265,988	55.6%	1,770,600			
Social Services	13,176,620	15.6%	(1,850,962)			
Transportation CIP	8,652,000	13.5%	6,657,000			
Parks & Open Space CIP	2,500,000	9.3%	2,500,000			
Finance	37,000	1.0%	(63,000)			
Buildings CIP	0	0.0%	(4,669,072)			
Countywide Operations	2,751,139	30.3%	0			
Public Health	4,217,322	29.9%	(1,543,181)			
Office of Risk Management	30,000	0.7%	0			
County Sheriff	262,200	0.9%	0			
Community Corrections	35,500	0.1%	0			
County Attorney	436,114	4.7%	0			
Sheriff	262,200	1.7%	262,200			
DC Transportation Sales/Use Tax CIP	12,040,000	33.9%	11,040,000			
Total County	67,666,083	15.3%	14,103,585			

#### **State Revenues**

State revenues account for direct aid and other funding obtained from the State of Minnesota, such as County Program Aid (CPA), which the 2024 Adopted Budget allocates to both CIP for the construction of buildings, parks and transportation projects and operations. As with Federal Revenue, the County uses levels of certified aid as well as an analysis of grant awards to adjust the annual County budget. Under these assumptions, the State Revenues for the 2024 Adopted Budget total \$117.0 million, an increase of \$29.3 million or 33.4% compared with 2023 Adopted Budget. The chart below outlines the major changes in State Revenues by division.

Changes in State Revenue							
	2024 Adopted	% of	Change from				
Department	Budget	Expenditures	2023				
Capital Improvement Program	42,602,057	23.9%	13,404,621				
Community Services	36,115,697	21.2%	7,058,321				
Physical Development	10,149,209	21.4%	1,085,140				
Public Safety	2,706,159	9.0%	1,647,406				
Countywide Operations	24,928,901	275.6%	5,772,978				
Public Services & Revenue	440,984	2.3%	314,984				
County Attorney	0'	0.0%	0				
Administration	0	0.0%	-				
Operations, Management & Budget	50,000	0.3%	0				
District Courts	0	0.0%	-				
Total County	116,993,007	26.5%	29,283,450				

#### Other Intergovernmental Revenues

Other Intergovernmental Revenues account for the revenues received from external governmental organizations, such as the Metropolitan Council. These revenue assumptions reflect the commitment made by both external organizations and the County in various contracts and Joint Powers Agreements (JPAs). Intergovernmental Revenues are expected to increase in 2024. In the 2024 Adopted Budget, these revenues total \$34.6 million, an increase of \$16.3 million or 89.5% compared to the 2023 Adopted Budget.

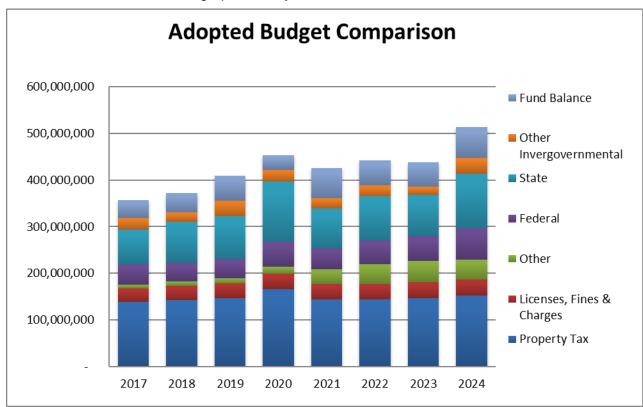
#### **Fund Balance**

Fund Balance, or monies held in reserve usually from positive budget variances from previous years, supports \$66.0 million of the \$514.3 million Adopted Budget. The amount of Fund Balance supporting the Adopted Budget increased from \$52.0 million in 2023 to \$66.0 million in 2024. As mentioned above, this represents a 2.7% increase in the use of Fund Balance for 2024.

As a matter of policy, the County does not use Fund Balance to support County operations; rather it is used for one-time or time-limited expenditures. Identified in the CIP as a five-year projection, the use of Fund Balance is best understood as the projected difference between intergovernmental, federal, property tax and state revenues and the estimated cost of project construction. The County's approach to managing fund balance is discussed in greater detail in later sections.

#### Summary

The graph below provides a general summary of the previous seven years of adopted budget revenues. As reflected in the graph, County revenues continue to decline.



Page | 36

2024 Adopted Budget Dakota County, Minnesota

# 2024 Dakota County Budget Summary by Department

	2023 Adopte	ed Budget		2024 Planning E	ase		Recommende	ed Changes	20	24 Adopted Bu	daet		2024	Adopted	- FTEs
	2020 Maopie	a Daagot			%	%	(Dec. Ch	•	Tota		%	%			ec.
	County	Total	County	Total	County	Total	County	Total	County	Total	County	Total	Current		ew Total
NON-DEPARTMENTAL(COUNTYWIDE)	(27,565,729)	10,169,524	(36,712,341)	8,959,598	33.2%	-11.9%	(40,000)	110,000	(36,752,341)	9,069,598	33.3%	-10.8%	2.0	0.0	0.0 2.0
OFFICE OF THE COUNTY MANAGER	1,376,069	1,525,681	1,430,745	1,580,357	4.0%	3.6%		20,000	1,430,745	1,600,357	4.0%	4.9%	8.0	0.0	0.0 8.0
COUNTY BOARD	941,791	947,991	989,869	996,069	5.1%	5.1%			989,869	996,069	5.1%	5.1%	7.0		0.0 7.0
COUNTY COMMUNICATIONS	1,020,619	1,137,619	1,073,288	1,073,288	5.2%	-5.7%		118,000	1,073,288	1,191,288	5.2%	4.7%	8.0		0.0 8.0
BUDGET OFFICE	800,118	800,118	961,049	961,049	20.1%	20.1%			961,049	961,049	20.1%	20.1%	7.9		0.0 7.9
EMPLOYEE RELATIONS Total Administration	3,231,293	3,346,392	3,564,965	3,680,064 8,290,827	10.3% 8.8%	10.0%		420.000	3,564,965	3,680,064	10.3% 8.8%	10.0%	21.5 52.4		0.0 21.5 0.0 52.4
	7,369,890	7,757,801	8,019,916			6.9%	-	138,000	8,019,916	8,428,827		8.6%			
COMMUNITY SERVICES ADMIN SOCIAL SERVICES	2,129,938 34,804,860	2,134,363 77,388,185	2,255,844 37,055,508	2,260,269 76,108,026	5.9% 6.5%	5.9% -1.7%	135,989 4,065	135,989	2,391,833	2,396,258 84,731,759	12.3% 6.5%	12.3% 9.5%	16.0 456.4		1.0 17.0 8.8 485.2
EMPLOYMENT & ECONOMIC ASST	9,898,962	37,935,172	10,405,783	41,658,225	5.1%	9.8%	47,422	8,623,733 168,614	37,059,573 10,453,205	41,826,839	5.6%	10.3%	282.0		2.0 306.0
PUBLIC HEALTH	5,278,680	14,682,780	6,006,352	14,101,992	13.8%	-4.0%	47,422	100,014	6,006,352	14,101,992	13.8%	4.0%	121.8		0.0 121.8
VETERANS SERVICES	839.303	861,803	888,273	910,773	5.8%	5.7%			888,273	910,773	5.8%	5.7%	7.0		0.0 7.0
COMMUNITY CORRECTIONS	15,117,298	22,918,993	16,179,617	24,257,554	7.0%	5.8%	371,952	1,559,864	16,551,569	25,817,418	9.5%	12.6%	177.9		3.0 190.9
EXTENSION	353,349	364,049	361,217	371,917	2.2%	2.2%	•		361,217	371,917	2.2%	2.2%	0.0	0.0	0.0 0.0
Total Community Services	68,422,390	156,285,345	73,152,594	159,668,756	6.9%	2.2%	559,428	10,488,200	73,712,022	170,156,956	7.7%	8.9%	1061.0	22.0 4	4.8 1127.8
PUBLIC SERVICE & REVENUE ADMIN	347,573	826,280	393,045	871,752	13.1%	5.5%		20,000	393,045	891,752	13.1%	7.9%	4.0	0.0	0.0 4.0
ASSESSING SERVICES	4,365,326	4,371,087	4,633,819	4,655,567	6.2%	6.5%			4,633,819	4,655,567	6.2%	6.5%	40.0		0.0 40.0
PROPERTY TAXATION AND RECORDS	100,904	4,052,248	301,903	4,253,247	199.2%	5.0%			301,903	4,253,247	199.2%	5.0%	33.3		0.0 33.3
SERVICE & LICENSE CENTERS	587,814	2,486,075	734,803	2,633,064	25.0%	5.9%		314,565	734,803	2,947,629	25.0%	18.6%	31.0		2.5 33.5
HISTORICAL SOCIETY COUNTY FAIR	107,185 191,117	107,185 191,117	107,185 191,117	107,185 191,117	0.0% 0.0%	0.0%			107,185 191,117	107,185 191,117	0.0% 0.0%	0.0%	0.0		0.0 0.0
LIBRARY	13,945,216	14,825,216	15,591,655	15,995,275	11.8%	7.9%	175,000	100,000	15,766,655	16,095,275	13.1%	8.6%	123.1		0.0 130.2
ELECTIONS	801,337	1,793,337	1,147,103	2,810,378	43.1%	56.7%	175,000	100,000	1,147,103	2,810,378	43.1%	56.7%	7.0		0.0 130.2
Total Public Services & Revenue	20,446,472	28,652,545	23,100,630	31,517,585	13.0%	10.0%	175,000	434,565	23,275,630	31,952,150	13.8%	11.5%	238.4		2.5 249.0
SHERIFF	22,316,741	26,622,304	23,868,293	28,017,565	7.0%	5.2%	349,000	1,965,000	24,217,293	29,982,565	8.5%	12.6%	192.3		3.0 196.3
COUNTY ATTORNEY	8,157,473	9.052.854	8.241.731	9,137,112	1.0%	0.9%	134,489	134,489	8,376,220	9.271.601	2.7%	2.4%	97.0		1.3 98.3
MEDICAL EXAMINER	1,717,731	1,836,616	1.868.023	1,998,144	8.7%	8.8%	101,100	101,100	1,868,023	1.998.144	8.7%	8.8%	0.0		0.0 0.0
DISTRICT COURT	445,561	469.561	471,561	495.561	5.8%	5.5%			471,561	495.561	5.8%	5.5%	0.0		0.0 0.0
EFIS ADMIN	597.976	708.832	629.483	740.339	5.3%	4.4%		420.480	629.483	1,160,819	5.3%	63.8%	3.0	0.0	1.0 4.0
OFFICE OF RISK MANAGEMENT	2,445,087	3,559,856	2,782,087	4,051,279	13.8%	13.8%	40,000	440,500	2,822,087	4,491,779	15.4%	26.2%	7.0		0.0 8.0
INFORMATION TECHNOLOGY	12,706,627	13,341,043	13,565,769	15,400,185	6.8%	15.4%	150,541	150,541	13,716,310	15,550,726	7.9%	16.6%	70.1	0.0	1.0 71.1
OFFICE OF PERFORMANCE & ANALYSIS	871,832	896,832	944,062	969,062	8.3%	8.1%			944,062	969,062	8.3%	8.1%	8.0	0.0	0.0 8.0
FINANCE	3,208,324	3,470,592	3,424,728	3,623,996	6.7%	4.4%		215,265	3,424,728	3,839,261	6.7%	10.6%	27.0		2.0 29.0
GIS ENTERPRISE	-	82,595	-	82,595	0.0%	0.0%		4 000 700	-	82,595	0.0%	0.0%	0.0		0.0 0.0
Total Enterprise Finance & Information Sys.	19,829,846	22,059,750	21,346,129	24,867,456	7.6%	12.7%	190,541	1,226,786	21,536,670	26,094,242	8.6%	18.3%	115.1		4.0 120.1
FLEET MANAGEMENT	2,208,496	2,977,558	2,358,720	3,127,782	6.8%	5.0%			2,358,720	3,127,782	6.8% 0.0%	5.0%	14.0	0.0	0.0 14.0
CEP - FLEET MANAGEMENT FACILITIES MANAGEMENT	1,324,000 11,994,177	2,260,500 12,737,183	1,324,000 12,966,766	3,391,000 13,780,293	0.0% 8.1%	50.0% 8.2%		94,844	1,324,000 12,966,766	3,391,000 13,875,137	8.1%	50.0% 8.9%	54.0	1.0	1.0 56.0
PHYSICAL DEVELOPMENT ADMIN	2,978,157	2,675,626	3,245,406	3,205,308	9.0%	19.8%		122,834	3,245,406	3,328,142	9.0%	24.4%	33.6		2.0 35.6
TRANSPORTATION DEPARTMENT	1,168,950	9,251,560	1,529,982	9,815,483	30.9%	6.1%		609,005	1,529,982	10,424,488	30.9%	12.7%	95.0		1.0 97.0
PARKS AND OPEN SPACE	910,506	2,629,702	1,063,741	3,308,437	16.8%	25.8%		542,409	1,063,741	3,850,846	16.8%	46.4%	24.0		4.6 30.6
SOIL & WATER	331,302	431,302	· · ·	331,302	-100.0%	-23.2%		50,000		381,302	-100.0%	-11.6%	0.0	0.0	0.0 0.0
ENVIRONMENTAL RESOURCES	-	9,598,985	-	9,414,724	0.0%	-1.9%			-	9,414,724	0.0%	-1.9%	32.0	0.0	0.0 32.0
BYLLESBY DAM	-	680,808	-	892,931	0.0%	31.2%			-	892,931	0.0%	31.2%	2.0		0.0 2.0
COUNTY LEGACY		75,256		75,256	0.0%	0.0%		4 440 000		75,256	0.0%	0.0%	0.0		0.0 0.0
Total Physical Development	20,915,588 142,055,963	43,318,480 306,224,780	22,488,615 145,845,151	47,342,516 320,295,120	7.5% 2.7%	9.3% 4.6%	1,368,458	1,419,092 15,916,132	22,488,615 147,213,609	48,761,608 336,211,252	7.5% 3.6%	12.6% 9.8%	254.6 2012.8		8.6 267.2 64.2 2113.0
Total Operations CIP-COUNTY BUILDING	3,338,405	28,249,958	5,113,996	49,065,441	53.2%	73.7%	1,300,450	15,916,132	5,113,996	49,065,441	53.2%	73.7%	2012.0	30.0 0	4.2 2113.0
CIP-TRANSPORTATION/TRANS, SALES&USE TAX	1,775,591	84.580.847	5,115,550	99,721,576	-100.0%	17.9%			0,110,000	99,721,576	-100.0%	17.9%			
CIP-PARKS	191,347	17,496,895	191,347	26,855,974	0.0%	53.5%			191,347	26,855,974	0.0%	53.5%			
CIP-ENVIRONMENTAL RESOURCES	-	1,461,395	-	2,372,644	0.0%	62.4%		86,000	-	2,458,644	0.0%	68.2%			- 1
CIP-BYLLESBY DAM	-	-	-	-	0.0%	0.0%			-	-	0.0%	0.0%			
CIP-DATA NETWORKS	-	-	-	-	0.0%	0.0%			-	-	0.0%	0.0%			
Total CIP	5,305,343	131,789,095	5,305,343	178,015,635	0.0%	35.1%		86,000	5,305,343	178,101,635	0.0%	35.1%			
Grand Total	147,361,306	438,013,875	151,150,494	498,310,755	2.6%	13.8%	1,368,458	16,002,132	152,518,952	514,312,887	3.50%	17.4%	2012.8	36.0 6	4.2 2113.0

# **Budget Highlights by Department**

The following provides a summary of the 2024 Adopted Budget changes by County department arranged by division.

Department	Major Adopted Budget Changes				
Non-Departmental Funding	Use of \$6.6 million of Levy Management funds. Increase in State Opioid funding.				
Office of the County Manager	Increased expense for Boards and Commissions software, offset by internal revenue funding.				
County Attorney	Reallocated expense budget to add 0.3 FTE for Legal Administrative Assistant. Added 1.0 FTE for Criminal Attorney.				
County Board	Standard inflationary increases				
County Communications	Removed approved request for the Dakota Plus newsletter from 2023, approved request added back in for 2024.				
Budget Office	1.0 FTE moved from Employment and Economic Assistance during 2023. Included in adopted budget for 2024.				
County Sheriff	Added 3.0 FTE Sheriff Deputies. Increase in State Peace Officer Aid for 2024. Added Capital expenditures to be funded with new Public Safety Aid revenue.				
Employee Relations	Inflationary increases for labor benefits consulting, pre- employment screening and FMLA administration.				
Medical Examiner	New contract amount.				
Community Services Division					
Community Corrections	Increased FTE by 13.0 in 2024. State grant allocation increased, offset by expense.				
Community Services Administration	Added 1.0 FTE for Data Management Analyst.				
Employment & Economic Assistance	Increased Federal Incentives revenue based on updated salaries and benefits calculation for 2024 and FTE increases. Workforce grant allocations increased, offset by expenses.				
Extension	Increased contract amount for Program Assistants.				
Public Health	Removed COVID-19 grants from planning base and will carryover if balances remain.				
Social Services	Reallocted expense budget for FTE added in 2024. Housing budgets have grown significantly over the last 2-3 years.  MnCHOICE revenues increased, offsetting waiver revenue.				
Veteran Services	No significant variances in Veteran Services.				
-	nance and Information Services Division  Added 1.0 FTE for Data Practices Analyst. Increased budget for				
Enterprise Finance and Information Services Admin	website redesign and other County project costs.				

Information Technology	Added 1.0 FTE for Business Systems Analyst. Increased budget for software licensing, maintenance, and consulting.
Office of Planning & Analysis	Increased budget for survey tool contract.
Office of Risk Management	Added revenue and expense budget from Special Operations Team Manager position. Increases in Insurance Fees and 800 MHz operations and CEP.
Phys	ical Development Division
Parks, Facilities, and Fleet Management	Added 1.0 FTE in 2024. Expense increases for Fleet and standard utility costs.
Environmental Resources	Expense increase for waste regulation and hazardous waste fees.
Physical Development Administration	Added 2.0 FTE in 2024, increasing expenses, partially funded by State and other revenue sources.
Soil & Water Conservations District	Removed prior year approved request for additional funding, 2024 approved request for additional funding.
Transportation	Added 2.0 FTE in 2024. Increased expense for survey equipment, partially funded by State Aid and other financing sources.

# **Public Services & Revenue Division**

Assessing Services	Inflationary increase for travel/training
County Fair	No changes
Elections	Added 1.0 FTE for Elections, increased budget for temp staff, Department/County support and Office Support in anticipation of Presidential Nomination Primary and JPA agreement with Cities/Schools. State revenues budget increased for grant and anticipated State PNP reimbursement. Other Intergovernmental revenues increased to match the JPA agreement. Increased use of Fund Balance for inflationary increases.
Historical Society	No changes
Library	Increased budget for new Kaposia Library, 7.01 new FTEs and increases for Office Support and Citizen/Client Related Services. Removed budget from prior approved request for Hotspots and then added new request for 2024. Reduced Charges for Services as Fines were removed.
Property Taxation & Records	Inflationary increases for Dept/County Support direct mailings and Travel/Training.
Public Services & Revenue Administration	Increased budget for the Public Art Advisory Committee
Service & License Centers	Added 2.5 FTE for new service counter staff. Increased budget for Vital Records Digitalization Scanning Project.

# **Budget Development Process**

The Budget Office Department is responsible for developing and managing the budget process for the County, including the coordination of the five-year CIP. The Budget Office works closely with the various County departments, the County Manager as well as the Board to develop the annual budget.

As the lead department in the budget process, the Budget Office is also responsible for assuring that budget policies are followed and that the information presented is accurate and complete. This is accomplished through budget review meetings with departments, reconciliation of changes from one budget year to the next and careful monitoring of current year projections.

The County continues to strive to develop a budget process focused around outcome measurement and strategic planning by utilizing both a balance scorecard for identifying objectives and using performance measures to ensure each department is adhering to the County's Strategic Plan. The Department Summary (a performance report prepared by all county departments for the budget) has a separate section for select department objectives that include performance measurement indicators and typically indicate challenges and responses for each specific strategic objective.

The County Board, on a majority vote, adopts the budget for the following year. The budget may be amended by a majority vote of the Board or as authorized by the Budget Compliance Policy.

# **Process Planning Phase (January – March)**

- 1. Consider financial conditions, primarily external factors that will affect revenues or property tax considerations.
- 2. Review prior year process to help improve the process for the coming budget year.
- 2. Develop plan for improving the reporting process for the budget. For instance, format improvements to budget reports and budget instruction enhancements.
- 3. Develop timeline for budget development and schedule future meeting dates.

# County Board/County Manager Initial Budget Direction Phase (March – August)

- Complete reports needed for initial meeting with County Manager to aid in evaluation of programs. The information needed is department mission, major goals, outcome indicators, and challenges/strategies.
- 2. Present programmatic information, including requests for additional resources to the County Manager at department meetings or targets for resource reductions.
- 3. Develop visions for the organization units (divisions, and elected officials) to aid in preparing for the Board budget workshop.
- 4. Prepare material to be presented to the Board at budget workshops.
- 5. Present programmatic and fiscal challenges to the Board at budget workshops.
- 6. Present county management staff with direction provided by Board at budget workshops.

# Financial Form Completion Phase (June – August)

- 1. Develop estimates for planning base expenditures and revenues for each department.
- 2. Review planning base expenditures and revenues at a joint meeting with Budget Office and each department.

3. Identify capital improvement projects for five-year timeframe for review by division directors and ranking by Capital Planning & Project Management Unit.

# Review Phase (July – August)

- 1. Review planning base at joint meetings between Budget Office and each department.
- 2. Present programmatic changes, including requests for additional resources or recommended reductions, and financial information to the County Manager at department meetings.
- 3. Review tax impact of planning base with County Manager.
- 4. Finalize capital improvement project requests.
- 5. Develop the County Manager's preliminary recommendation for funding priorities and proposed property tax levy change (if any) in preparation for Board Budget Workshop.

# Proposed Levy Phase (August – September)

- 1. Hold a County Board Budget Workshop to seek Board input on funding priorities and proposed property tax levy.
- 2. Adopt the proposed maximum levy by the Board as required by state law.

# Recommendation Phase (September – November)

- 1. Present draft capital improvement project plan to the Board for review.
- 2. Submit capital improvement project plan to other local governments (cities and townships) for review.
- 3. Develop and finalize a County Manager budget recommendation for the Board.

# Presentation and Adoption Phase (September - December)

- 1. Prepare for budget presentations to the Board.
- 2. Present County Manager's budget recommendations and individual division budgets to the Board at budget hearings.
- 3. Hold public hearing for public to comment on Capital Improvement Program.
- 4. Present capital improvement project plan to the Board for final adoption.
- 5. Receive to public comment on the budget at Truth in Taxation (TNT) hearing.
- 6. Adoption of the budget by the Board.

# **Planning Base Development**

Identifying a "Planning Base" cost is the first step in budget development. Planning base (previously known in Dakota County as the "current level") is the starting point of budget development, and it is intended to reflect prior year funding levels and updated revenue estimates. In prior years, Dakota County budget development was much more of a "current services" approach, in which prior year funding was adjusted to reflect the cost of providing the same amount of service in the coming year as in the current year, with the exception of categorical revenue changes. This approach created a "Current Level" instead of a planning base. Given the significant declines in revenues from 2010 and 2012, this Current Level approach was modified. Because the budget could not support the cost of continuing the prior year's level of services, there was no attempt to define it as the current level. County departments and Budget Office complete planning base development jointly.

# **Expenditures**

Expenditure amounts in the planning base generally assume a 1.5% inflationary increase from prior year levels, with some notable exceptions. Salary and benefit budgets were adjusted upward to reflect existing contractual obligations, and most of the impact of this was from modest increases in employee salaries and the expansion of the County's pay banding system. However, for 2024 inflation for non-personnel costs was applied at a line-item level after it was determined that excess budget could not be reallocated from elsewhere in the department or division due to continued uncertainties in department budgets. Programs were looked at individually for specific needs.

#### Revenue

State and Federal revenues were adjusted to award amounts, charges for services, fines, fees, and other revenues were decreased by 3.3% where applicable to cover personnel costs, all other decreases were related to specific historical receipts.

# **Changes to the Planning Base**

After the Planning Base is developed, the next step is to prepare the County Manager's recommendation for changes to this base. In prior years, changes often included new or enhanced services or service reductions. These changes would include changes in staffing complement, or other operational enhancements.

#### **Final Budget Adoption**

In preparation for the final budget adoption, all County departments prepare presentations for the County Board of Commissioners. Presentations include a discussion of department mission, goals, performance measurements, as well as a review of Planning Base costs and any changes to the Planning Base. The County Board of Commissioners adopts a final budget for the County, usually at the last County Board meeting of the calendar year.

# **Budget Compliance Policy**

Compliance to budgets is essential for the County to maintain its sound financial condition. Authority for County staff to spend and amend the adopted budget is identified in the Budget

Compliance Policy. The Budget Compliance Policy, which was created and adopted in 1996, and revised in 2018, sets forth varying levels of authority for staff to amend the budget without County Board approval.

The Budget Compliance Policy is described in detail on page 120.

Budget Accountability Points are specified accounting levels to which staff is accountable for meeting set budget amounts. This allows managers authority to mix and match spending below Budget Accountability Points to help achieve their desired outcomes.

# **Basis of Budgeting (Accounting Perspective)**

The basis of accounting refers to the time at which revenues and expenditures are recognized in the accounts and reported in the financial statements. Basis of budgeting relates to the timing of the measurements made regardless of the measurement focus applied.

All Governmental Funds and the Geographic Information Systems Enterprise Fund for which budgets are adopted are budgeted and reported on the modified accrual basis of accounting; all other funds have no budget. Revenues are recognized in the accounting period in which they become susceptible to accrual, that is, when they become measurable and available to finance expenditures of the fiscal period. "Available" means collectible within the current period or soon enough thereafter to pay current liabilities. The current period is generally considered 60 days, although exceptions are made for intergovernmental revenues that are received within 90 days. Revenues are generally budgeted on an accrual basis, meaning that the revenue necessary to support the expense is budgeted in the same period, regardless as to whether it is receivable in the current period. Depreciation is not budgeted; however, expenditures for capital outlays are budgeted. Encumbrances and capital reserves are recognized on a budgetary basis. Encumbrances outstanding at year-end are reported as reservations of fund balances and provide authority for the carry-over of appropriations to the subsequent year in order to complete these transactions.

Ad valorem property tax revenue is reported when it becomes available. Available means when due; past due and receivable within the current period and collected within the current period; or expected to be collected soon enough thereafter to be used to pay liabilities of the current period.

In applying the "susceptible to accrual" concept to intergovernmental revenues (grants, subsidies and shared revenues), the legal and contractual requirements of the numerous individual programs are used as guidelines. There are, however, essentially two types of these revenues. In one, monies must be expended on the specific purpose or project. Therefore, revenues are generally reported based upon the expenditures recorded. If the revenue is not received in the current period, it is then reported as deferred-not available. In the other type, monies are virtually unrestricted as to purpose of expenditure and nearly irrevocable (i.e., revocable only for failure to comply with prescribed requirements). These resources are reflected as revenues at the time of receipt or earlier if they meet the criterion of availability. Intergovernmental revenues received but not earned are reported as deferred revenue. Other revenues susceptible to accrual are investment earnings and charges for services.

Licenses and permits, fines and forfeits, penalties, gifts and contributions, and miscellaneous other revenues are reported as revenues when received in cash because they are generally not measurable until actually received.

# Fund Types

The accounts of Dakota County are organized on the basis of funds and account groups, each of which is considered a separate accounting entity. The operations of each fund are accounted for with a separate set of self-balancing accounts that comprise its assets, liabilities, fund equity, revenues, and expenditures. Government resources are allocated to and accounted for in individual funds based upon the purposes for which they are to be spent and the means by which spending activities are controlled.

# **Governmental Fund Type**

Governmental funds reported and accounted for on a "spending" or "financial flow" measurement focus. This means that the operating statements report increases (revenues and other financing sources) and decreases (expenditures and other financing uses) in available spendable or appropriable resources. Only current assets current liabilities generally included on their governmental fund balance sheets. The reported fund balance (net current assets) is considered a measure "available spendable resources." Non-current portions of longreceivables due governmental funds are reported on their balance sheets, in spite of their spending measurement focus. Special reporting treatments are used to indicate that thev should not considered available spendable resources, since they do not

Fund Types (\$ millions)	Fund Types (\$ millions)					
	Fund Balance					
	as of					
Fund Type	12/31/2022					
Governmental	308.64					
General	110.30					
Special Revenue	198.34					
Capital Projects	(4.43)					
Debt Service	0					
Proprietary	30.04					
Business-type	16.28					
Internal Service*	13.76					
Fiduciary	0.82					
Trust and Agency*	0.82					
Long Term Assets-Net	963.77					
Capital Assets	966.72					
Long-Term Assets-deferred	69.93					
Long-Term Liabilities	(93.86)					
Total County Fund Balance 12/31/2022	308.64					
Total County Net Assets 12/31/2022	1235.31					
Fund Balance 12/31/2021	339.41					

<sup>\*</sup> Indicates the funds for which the County does not budget because of the nature of the fund and its resources.

represent net current assets. Recognition of governmental fund type revenues represented by non-current receivables is deferred until they become available.

#### Governmental fund types include:

- The General Fund is the general operating fund of the County. It is used to account for all financial resources except those accounted for in another fund.
- Special Revenue Funds are used to account for the proceeds of specific revenue sources (other than expendable trusts or major capital projects) that are legally restricted to expenditures for specified purposes.
- Capital Projects Fund is used to account for financial resources to be used for the acquisition or construction of major capital facilities.

Debt Service Fund is used to account for the accumulation of resources for, and the
payment of, principal, interest, and related costs of general long-term debt.
Governmental funds may be either major or non-major, depending upon their proportion
of the total entity.

# **Major Funds**

Dakota County reports the following major funds:

- General Fund is the general operating fund of the County. It is used to account for all
  financial resources except those accounted for in another fund. The Environmental
  Management Special Revenue Fund was moved into the General Fund during the 2016
  Budget process. The fund accounts for environmental management activities within the
  county including waste reduction, planning, administration, regulation, and education.
- Highway Special Revenue Fund accounts for all costs for maintenance and construction of streets and highways. Financing comes primarily from an annual property tax levy and intergovernmental revenue from local, State and Federal Governments.
- Regional Rail Special Revenue Fund is used to account for revenues and expenditures
  of the Regional Rail Authority established by the Dakota County Board of
  Commissioners to plan and develop light rail and other transit alternatives within the
  County.
- Capital Projects Fund is used to account for financial resources to be used for the acquisition or construction of major capital facilities.
- Debt Service Fund is used to account for the accumulation or resources for, and the payment of, principal, interest, and related costs of general long-term debt.
- Environmental Legacy Fund was established to protect, preserve, or enhance the environment.

# **Proprietary Fund Type**

Proprietary funds are accounted for on an "income determination" or "cost of services" measurement focus (similar to commercial/industrial "for profit" organizations). Therefore, the operating statements report increases (revenues) and decreases (expenses) in economic net worth, and the fund equity on the balance sheet provides an indication of the economic net worth. All assets and all liabilities (whether current or non-current) associated with their activity are included on their balance sheets. Their reported fund equity (net total assets) is segregated into contributed capital and retained earnings components.

- Enterprise Funds account for operations (a) that are financed and operated in a manner similar to private business enterprises--where the intent of the governing body is that the costs (expenses, including depreciation) of providing goods or services to the general public on a continuing basis be financed or recovered primarily through user charges; or (b) where the governing body has decided that periodic determination of revenues earned, expenses incurred, and/or net income is appropriate for capital maintenance, public policy, management control, accountability, or other purposes. The County has one enterprise funds, the Geographic Information System (GIS) Fund, to account for the sale of GIS data/maps and updating the GIS database.
- Internal Service Funds account for operations that provide services to other departments or agencies of the County, or to other governments, on a cost-reimbursed basis. The

County has one internal service fund, the Employee Services Reserve Fund, to account for services provided by employees, including compensated absences.

# Other Fund Types

Fiduciary funds are used to report assets held in a trustee or agency capacity for others and which therefore cannot be used to support the government's own programs. The fiduciary fund categories currently used by Dakota County are private-purpose trust funds and agency funds.

- Agency Funds are used to report resources held by the reporting government in a purely custodial capacity (assets equal liabilities). Agency funds typically involve only the receipt, temporary investment, and remittance of fiduciary resources to individuals, private organizations, or other governments.
- Private Purpose Trust Funds are used to report all trust arrangements, other than those properly reported in pension trust funds or investment trust funds, under which principal and income benefit individuals, private organizations, or other governments.

# **Organization Structure**

Dakota County prepares and presents its budget by organization structure versus by fund type. The County adopts a budget for all funds reported in the *Annual Comprehensive Financial Report* (ACFR) with the exception of the Internal Service Fund and Trust and Agency Funds<sup>1</sup>. The table below, lists the fund type where expenditures and revenues for each county department and division<sup>2</sup>. The table is organized by division.

Fund Type to Account for Department Budgets						
Division/Departmnet	Fund Type	Division/Department	Fund Type			
County Administratio	n	Enterprise Finance and Information Services				
Budget Office	General Revenue Fund	Criminal Justice Network	General Revenue Fund			
County Administration	General Revenue Fund	EFIS Division Administration	General Revenue Fund			
County Board	General Revenue Fund	Financial Services	General Revenue Fund			
County Communications	General Revenue Fund	GIS	Enterprise Fund			
Employee Relations	General Revenue Fund	Information Technology	General Revenue Fund			
		Office of Plannign & Analysis	General Revenue Fund			
Public Services and Reve	nue	Office of Risk Management	General Revenue Fund			
Assessor	General Revenue Fund					
County Fair	General Revenue Fund	Physical Development	Division			
Elections	General Revenue Fund	Environmental Legacy	General Revenue Fund			
Historical Society	General Revenue Fund	Parks	Special Revenue Fund			
Library	Special Revenue Fund	Physical Development Administration	General Revenue Fund			
Property Tax and Records	General Revenue Fund	Soil & Water Conservation District	General Revenue Fund			
Public Services and Revenue Administration	General Revenue Fund	Transportation	Special Revenue Fund			
Service & License Centers	General Revenue Fund					
		Public Saftey				
Community Services Divi	sion	County Sheriff	General Revenue Fund			
Community Corrections	General Revenue Fund	Medical Examiner	General Revenue Fund			
Community Services Administration	General Revenue Fund					
Employment & Economic Assistance	General Revenue Fund					
Extension Services	General Revenue Fund					
Public Health	General Revenue Fund					
Social Services	General Revenue Fund	County Attorney	General Revenue Fund			
Veteran's Services	General Revenue Fund					
		County Operations	General Revenue Fund			
Capital Improvement Prog	grams					
Building CIP	Capital Project	Debt Service	Debt Service Fund			
Data Networks CIP	General Revenue Fund					
Environmental Resources CIP	General Revenue Fund	District Court	General Revenue Fund			
Parks CIP	Special Revenue Fund					
Transportation CIP	Special Revenue Fund	Regional Rail Authority	Special Revenue Fund			

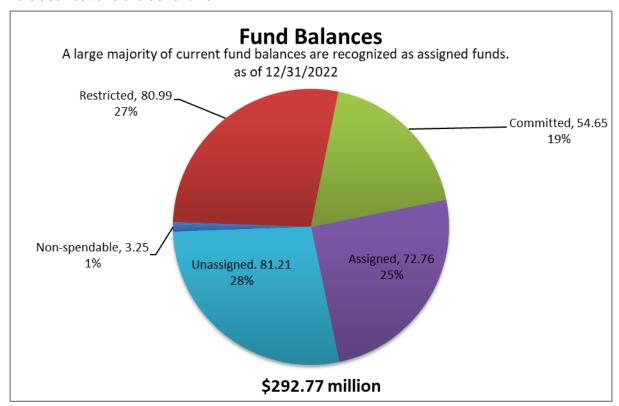
<sup>&</sup>lt;sup>1</sup> The Dakota County Comprehensive Annual Financial Report also presents financial information for two discrete component units, the Dakota County Community Development Agency (CDA) and the Vermillion River Watershed. Neither is included in Dakota County's annual budgeting process; therefore, they are not subject to appropriation or included as part of this document.

<sup>&</sup>lt;sup>2</sup>The budget for the Dakota County Regional Rail Authority is adopted by a legally separate board. Budgeted amounts for the Regional Rail are not included in this report. The activities of the Regional Rail are, however, recorded as a special revenue fund in the ACFR and are, therefore, included in the fund balance.

# Reserved and Designated Fund Balance

In 2011, the County implemented the requirements of GASB Statement No. 54, Fund Balance Reporting and Governmental Fund Type Definitions. The Statement requires retroactive restatement of fund balance for the reclassifications made to conform to this statement. Total fund balance did not change.

Fund balance is divided into five classifications based primarily on the extent to which the County is bound to observe constraints imposed upon the use of the resources in the governmental funds. The classifications are as follows:



# Non-spendable

The non-spendable fund balance category includes amounts that cannot be spent because they are not in spendable form, or legally or contractually required to be maintained intact. The "not in spendable form" criterion includes items that are not expected to be converted to cash. Inventories, prepaids, and advances to other funds fall into this category for the County in its 2021 audited financial statement. For 2022, non-spendable fund balance totaled \$3.25 million.

#### Restricted

Fund balance is reported as restricted when constraints placed on the use of resources are either externally imposed by creditors (such as through debt covenants), grantors, contributors, or laws or regulations of other governments or is imposed by law through constitutional provisions or enabling legislation. This category is comprised of debt service, Recorder's equipment purchases, Spring Lake Park, victim witness, Sheriff 911, early retirement reinsurance program, election-HAVA, boat and water, Attorney-diversion, Sheriff-alcohol compliance and criminal forfeitures. For 2022, restricted fund balance totaled \$80.99 million.

#### Committed

The committed fund balance classification includes amounts that can be used only for the specific purposes imposed by formal action (ordinance or resolution) of the County Board. Those committed amounts cannot be used for any other purpose unless the Board removes or changes the specified use by taking the same type of action (ordinance or resolution) it employed to previously commit those amounts. The Board committed fund balance to the Farmland and Natural Area Program and investigation and remediation of waste sites in 2013. For 2022, committed fund balance totaled \$54.65 million.

# **Assigned**

Amounts in the assigned fund balance classification the County intends to use for specific purposes but do not meet the criteria to be classified as restricted or committed. In governmental funds other than the General Fund, assigned fund balance represents the remaining amount that is not restricted or committed. In the General Fund, assigned amounts represent intended uses established by the County Board or the Financial Services Director who has been delegated that authority by Board resolution. In addition to the governmental fund assignments, the assigned classification includes; insurance, budget incentive program, capital equipment, petty cash, and other post-employment benefits. For 2022, assigned fund balance totaled \$72.76 million.

# Unassigned

Unassigned fund balance is the residual classification for the General Fund and includes all spendable amounts not contained in the other fund balance classifications. In other governmental funds, the unassigned classification is used only to report a deficit balance resulting from overspending for specific purposes for which amounts had been restricted or committed. For 2022, unassigned fund balance totaled \$81.21 million.

The County applies restricted resources first when expenditures are incurred for purposes for which either restricted or unrestricted (committed, assigned, and unassigned) amounts are available. Similarly, within unrestricted fund balance, committed amounts are reduced first followed by assigned, and then unassigned amounts when expenditures are incurred for purposes for which amounts in any of the unrestricted fund balance classifications could be used.

# **Fund Balance Changes**

# **Summary of Fund Balance Changes – Major Funds**

#### General Fund

The General Fund is the chief operating fund of Dakota County. At the end of 2022, the General Fund's fund balance was \$92,036,654 of which \$86,676,897 was committed, assigned or unassigned. As a measure of the General Fund's liquidity, it may be useful to compare committed, assigned and unassigned fund balance and total fund balance to total fund expenditures. Committed, assigned and unassigned fund balance represents 32.51% of total General Fund expenditures of \$266,599,319, while total fund balance represents 34.52% of total expenditures.

#### Highway Fund

The Highway Fund had a total fund balance of \$55,067,332 at the end of 2022. The fund balance of the Highway Fund decreased by \$7.9 Million. This decrease was due to an decrease in grant reimbursements.

# Dakota County Transportation Sales Tax

The DC Transportation Sales Tax Fund was established in 2017. The purpose of this fund is the regional highway and transit investment as part of the broader county transportation system. The DC Transportation Sales Tax Fund's total fund balance at the end of 2022 was \$72,432,359 which is restricted for statutorily defined transportation and transit projects.

# **Environmental Legacy Fund**

At the end of 2015, the County Board approved a change in reporting for the Environmental Legacy Fund. This fund is now combined with the General Fund, The Environmental Legacy Fund had a total fund balance of \$56,973,275 at the end of 2022.

# Capital Projects Fund

The Capital Projects Fund has a negative fund balance of \$2,852,777. The negative fund balance is due to outstanding state bonding revenue.

#### **Bond Fund**

As of February 2016 the County is debt free.

# Summary of Fund Balance Changes - Non-Major Funds

Dakota County's non-major governmental funds include the following special revenue funds: Library, Parks, Regional Rail, Law Library, and the Attorney Forfeiture Fund. The projected total amount of fund balance associated with non-major funds for 2022 is \$19 million versus \$18.78 million for 2021.

# Summary of Net Assets

Total net assets increased from \$1,235.3 million in 2021 to \$1,228.8 million in 2022, or a \$6.5 million decrease.

# **Net Capital Assets**

The value of land; buildings, improvements; machinery and equipment; and construction in progress make up the fixed assets fund balance. The value of the capital assets offset by accumulated depreciation is \$980.8 million at the end of 2022 compared to the 2021 balance of \$966.7 million. Net capital assets increased by \$14.1 million.

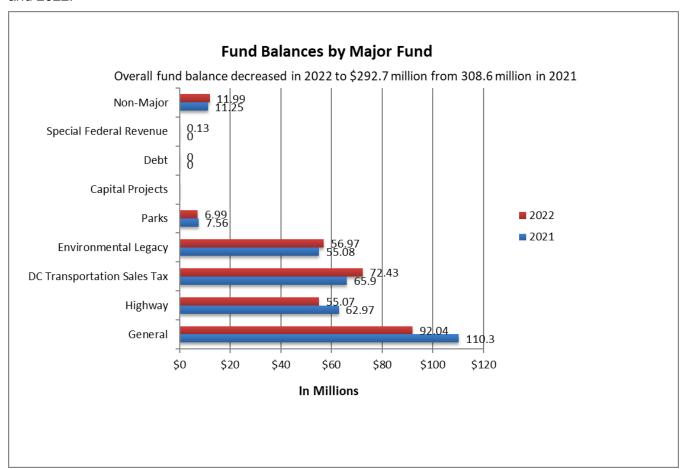
#### Long Term Assets

Long-term assets, such as funds receivable, are considered long term in nature if they are not received within 60 days (90 days for state and Federal revenues). Therefore, long term assets are deducted from the current available fund balance of the governmental funds by deferring as unavailable revenue.

# Long Term Liabilities

Long-term liabilities increased from \$115.9 million to \$209.7 million.

For comparison purposes, the following table compares various, audited fund balances or 2021 and 2022.



Additionally, the table on the following page compares total net assets as well as recent designations and reserved funds from 2016 through the 2022 audited financial statements.

Net Assets									
	2016	2017	2018	2019	2020	2021	2022		
Net Capital Assets	792,539,417	820,792,917	841,653,042	876,350,137	922,594,784	966,715,834	980,846,967		
Other Long Term Assets-									
Deferred	29,787,754	35,545,377	37,855,160	24,964,501	45,928,436	28,652,936	32,912,190		
Internal Service Fund	13,648,705	12,038,172	8,163,626	8,936,324	12,701,168	13,775,758	11,258,614		
Long-Term Liabilities	(166,169,833)	(153,796,861)	(129,105,263)	(130,022,938)	(148,816,007)	(115,900,999)	(209,682,229)		
	Fund Balances								
Nonspendable	2,428,162	2,122,276	2,396,671	2,010,245	2,404,251	2,617,077	3,253,194		
Restricted	4,475,863	28,566,794	47,281,856	64,824,624	82,214,456	71,631,706	80,889,237		
Committed	40,601,526	48,010,163	49,455,436	51,092,680	52,891,738	52,862,042	54,652,341		
Assigned	101,266,957	109,729,716	117,837,233	121,465,719	74,985,010	83,737,504	72,760,916		
Unassigned	121,527,661	121,999,977	124,293,814	114,172,594	127,446,383	97,787,237	81,214,401		
Net Assets - Business-Type									
Activity	11,676,027	11,591,539	11,540,879	18,149,883	17,544,905	16,284,172	23,690,485		
Total Net Assets	1,014,899,793	1,066,753,923	1,123,182,483	1,163,360,199	1,226,135,369	1,235,313,659	1,228,841,387		

Summary of Beginning & Ending Fund Balances							
	2016	2017	2018	2019	2020	2021	2022
Beginning Fund Balance	299,930,693	270,300,169	310,428,926	341,265,010	353,565,862	339,941,838	308,635,566
Ending Fund Balance	270,300,169	310,428,926	341,265,010	353,565,862	339,941,838	308,635,566	292,770,089

# **Fund Balance History and Projection**

The table below shows recent and projected changes in fund balance by fund.

	Fund Balance History								
Fund	Type	2016	2017	2018	2019	2020	2021	2022	2023 Projected
General	Major	136,629,912	139,154,988	142,275,377	130,744,367	142,658,690	110,292,751	92,036,654	114,996,032
Highway	Major	63,720,886	88,290,025	118,340,218	144,550,033	121,248,770	128,921,122	127,499,691	125,889,861
Environmental Legacy	Non-Major	41,724,562	48,010,163	51,143,646	52,955,969	54,938,656	55,075,511	56,973,275	55,662,481
Parks	Non-Major	11,620,888	16,901,521	13,650,927	12,109,018	7,992,987	7,535,834	6,991,045	7,506,622
Library	Non-Major	1,685,239	1,464,316	1,572,005	1,230,561	1,611,289	1,454,422	980,722	1,348,811
Capital Projects	Major	1,151,776	-585,420	103,094	280,570	-	(4,434,957)	(2,852,777)	(2,429,245)
Debt Service	Major	-	-	-	-	-	-	-	-
Special Federal Revenue	Non-Major	-	-	-	-	-	-	133,883	44,628
Regional Rail	Major	12,713,559	16,125,208	13,320,145	10,984,909	10,996,703	9,395,813	8,690,749	9,694,422
Law Library	Non-Major	718,059	674,557	620,053	549,912	365,482	262,167	300,440	309,363
Attorney Forfeiture	Non-Major	335,288	393,568	239,545	160,523	129,261	132,903	96,874	119,679
Opioid Settlement	Non-Major	-	-	-	-	-	-	1,919,533	639,844
Total*	Total***	270,300,169	310,428,926	341,265,010	353,565,862	339,941,838	308,637,587	292,770,089	313,782,498

The 2023 fund balance amount is an estimate. The most recent audited financial statement is for 2022.

# **DEBT**

# **Debt Management**

Dakota County's Debt Service is part of the overall Capital Improvement Program (CIP). Annual debt service payments for debt associated with buildings are funded through property tax levy, Debt Service Fund fund balance, and transfers from the General Fund. Debt Service has infrequently been used for Transportation projects and in the past has also been funded through a transfer from the Highway Fund.

In the 2016 Budget, \$23.9 million of General Fund fund balance was used for debt payments, including all outstanding principal payments due. The County utilizes its Debt Service Policy to guide its debt decisions.

# **Future Bonding**

Dakota County will have no outstanding debt in 2024.

# **Ratio of Net Bonded Debt to Tax Capacity**

The ratio of *net* bonded debt to tax capacity and the amount of bonded debt per capita are useful indicators of the County's debt position for County management, citizens and investors. Due to the fact that all debt was defeased in 2016, the ratio of debt to tax capacity is 0% with a debt per capita of \$0 for both 2022 and 2023.

Dakota County Ratios						
	2022	2023				
Net Bond Debt	0	0				
Ratio of Net Debt						
to Tax Capacity	0.00%	0.00%				
Deb per Capita	0	0				

# <u>Long-Term Liabilities – Bonds Payable</u>

The table below provides a list of changes in the long-term bonded debt for the year ending 2023. The figures below indicate principal only. The figures below have not been audited. The 2023 financial audit conducted by the Office of the State Auditor will not be finalized until the second quarter of 2024.

General Obligation Bonds (in millions)						
	Capital Improvement	Total General				
	Projects (net of escrow)	Refunding	Obligation Bonds			
Payable on December 31, 2022	0	0	0.00			
Bonds Issued in 2023						
Payoff and Interest less Escrow Income						
Bonds Retired in 2023	0.00	0.00	0.00			
Payable on December 31, 2023	0	0	0			

# **Summary of Bonds Payable**

Dakota County currently has no bonds payable.

# **Computation of Legal Debt Margin**

State statute (Minn. Stat. Section 475.53 subd. 1) requires that no municipality, except school districts or a city of the first class may incur or be subject to a net debt in excess of three percent of the estimated market value, except as provided in Minn. Stat. Sections 475.51 to 475.75.

Debt margin is determined by comparing market value to total debt applicable to debt limit. Applicable debt is the difference between total bonded debt and amount available in Debt Service funds. For 2023 year-end, the legal debt margin is \$2.029 billion. At the end of 2023, the total bonded debt amount is adjusted by the amount in Debt Service Fund balance of \$0 for a bonded debt applicable to debt limit of \$0.

Computation of Legal Debt Margin as of December 31, 2023 (unaudited)					
Estimated Market Value	67.627				
Debt Limit (3% of Estimated Market Value)	2.029 Billion				
Total Bond Debt (Net)	0				
Legal Debt Margin	2.029 Billion				

# **Debt Expenditures Ratio**

The amount of debt paid as a proportion of total expenditures gives an idea of the debt burden in a year. The table below shows a comparison of the annual debt service expenditure compared to the total general governmental expenditures projected through 2024.

Ratio of Annual Debt Service Expenditures for General Obligation Bonded Debt to Total General Government Expenditures					
				Total General Gov.	
Year	Principal	Interest	Total Paid	Expenditure	Ratio
2014	12,825,000	1,658,381	14,483,381	287,155,834	5.04%
2015	10,155,000	1,174,596	11,329,596	353,791,496	3.20%
2016	23,420,000	481,834	23,901,834	354,659,290	6.74%
2017	0	0	0	0	0.00%
2018	0	0	0	0	0.00%
2019	0	0	0	0	0.00%
2020	0	0	0	0	0.00%
2021	0	0	0	0	0.00%
2022	0	0	0	0	0.00%
2023 Est	0	0	0	0	0.00%
2024 Est	0	0	0	0	0.00%

# **Schedule for Bond Retirement**

As of February 2016, the County is debt free.

# CAPITAL IMPROVEMENT PROGRAM

# Introduction

The Capital Improvement Program (CIP) is a five-year plan that is reviewed, updated, and adopted annually in conjunction with the operating budget for the County. It serves as a blueprint for the growth and development of Dakota County. There are three major funds included in the CIP: Parks Fund, Transportation Fund, and Building Fund. A detail of the five-year expenditures and funding is available later in this section.

#### Three Main Parts of the CIP

- Parks
- Transportation
- Building

The Parks CIP serves as the plan for parkland acquisition and development within the existing park system. The Transportation CIP is a plan for major improvement and construction of County Roads. The Building CIP is a plan for major improvements to existing County property and construction of new facilities.

The CIP also includes sections on the County's Environmental Resources Program, Transportation Sales and Use Tax Program, Byllesby Dam Program and Data Networks Program. Although it is adopted through a separate resolution, the Dakota County Regional Railroad Authority's (RRA) capital improvement program is included in this document as well.

The CIP does not include capital equipment purchased directly by departments such as vehicles, computers and furniture. Department capital equipment purchases exceeding \$20,000 are identified in the operating budgets of the departments. Capital equipment purchases less than \$20,000 are not specifically identified during the budget process but rather are part of the Budget Incentive Program.

# **Evaluation of Project Needs**

The CIP is based on numerous long-range planning documents that are updated periodically and on projected capital needs as identified by County staff, cities and townships. The CIP is the primary tool for implementing the Board's goals regarding the future of the County's infrastructure.

#### **CIP Budget Process**

The Budget Office coordinates the CIP process. Early in the budget process, the Budget Office provides direction as to the total estimated amount of CIP resources available as guidance to the individual departments preparing the CIP. Transportation and Parks departments are responsible for preparing their CIP and submitting it to the Budget Office. The Building CIP is prepared by the Capital Project Management Department. At several times during the process, cities and townships within the County are provided opportunities to comment on elements of the CIP and request that projects be included. Once the projects have been defined, the Budget Office incorporates the CIP into the County budget in the fall.

# **Funding Sources**

The Transportation CIP receives funding from cities and townships, and State and Federal governments. The Parks CIP is funded mostly from revenue from the Metropolitan Council, property taxes, and general-purpose state aid. The Building CIP is funded mostly by property taxes, general purpose state aid, and occasionally bond proceeds. In order to help manage the risk of additional losses of state revenue, \$1.89 million of general-purpose state aid is budgeted across the capital programs in 2024. The combined amounts of levy and general-purpose state aid (County Program Aid or CPA) for the 2024-2028 CIP are indicated below.

	2024 - 2028 CIP (Co	unty Property	y Tax Levy & C	PA)
Year	Transportation	Parks	Buildings	Total
2024	-	1,202,622	5,988,405	7,191,027
2025	-	1,202,622	5,988,405	7,191,027
2026	-	1,202,622	5,988,405	7,191,027
2027	-	1,202,622	5,988,405	7,191,027
2028	<u>-</u>	1,202,622	5,988,405	7,191,027
Total	-	6,013,110	29,942,025	35,955,135

# **Impact on Operating Budget**

# **Completed CIP Projects**

The operating budget is impacted by changes in maintenance and utility costs for additional or improved buildings, parks, bikeways and highways. Depending on the project, there are also other aspects of the operating budget that may be impacted by the CIP that are not known until incurred. Therefore, in most cases, the full impact of the project on operations is not recognized until the year following project completion. The exception to this is when a project is projected to have a significant impact on operations, or an impact is easily identifiable before project completion (i.e. construction of major new facilities).

# **Anticipated Operational Costs Associated with CIP Projects**

Dakota County recognizes the correlation between the CIP and the operating budget. An example is that in 2006 the County Board approved the construction of a new library to open in 2009 with budgeted total costs of \$6,440,000. Beginning with the 2005 budget year, the County began designating current property tax levy for future operating expenses associated with the new library. Because property tax levy has been gradually set-aside each year, there was no increase in the 2009 Adopted Budget related to the opening of the library, above the amount set-aside, nor is there a greater-than-average increase in the 2009 budget. Rather, these funds that have been gradually grown over the past several years and set aside in the Countywide Operations department were reallocated in the 2009 budget process to the Library department for use in 2009. The additional operating costs incurred for the new library were approximately \$995,050. While no similarly sized projects are currently planned, this practice is long-standing in Dakota County.

In the case of capital improvement projects that are not anticipated to have a major impact on the operating budget, the budget base is adjusted in the year in which the improvement is completed.

One area in which additional operational costs have not been quantified, however, has been in the Transportation area. The cost to maintain lane miles is not specifically budgeted in conjunction

with the construction. However, in the process of preparing the operating budget for the Transportation department, the number of road miles requiring maintenance is considered, as well as the rating of the quality of the existing infrastructure. An industry standard is applied, and the Construction Cost Index is applied when reviewing inflationary costs associated with the road maintenance.

# Parks Capital Improvement Program

#### Mission

The mission of the Dakota County Parks Department is to enrich lives by providing high quality recreation and education opportunities in harmony with natural resource preservation and stewardship.

The Dakota County Parks System includes and operates 3 regional parks, 2 regional park reserves, 1 county park and 7 regional trails:

- Lake Byllesby Regional Park (LBRP)
- Lebanon Hills Regional Park (LHRP)
- Miesville Ravine Park Reserve (MRPR)
- Spring Lake Park Reserve (SLPR)
- Thompson County Park (TCP)
- Whitetail Woods Regional Park (WWRP)
- Big Rivers Regional Trail (BRRT)
- Lake Marion Greenway Regional Trail (LMGW)
- North Creek Greenway Regional Trail (NCGW)
- Mendota to Lebanon Hills Greenway Regional Trail (MLHGW)
- Minnesota River Greenway Regional Trail (MNRGW)
- Mississippi River Greenway (MRG)
- River to River Regional Greenway Trail (RRGW)

Dakota County parks and greenways are part of the ten-agency regional park system and offer diverse and year-round natural resource recreation and education. Recreation opportunities include hiking, biking, camping, picnicking, swimming, boating, fishing, archery, cross-country skiing, mountain biking, snowshoeing and horseback riding, among other activities

# **Park System Plan**

The 2008 Dakota County Parks System Plan (PSP) provides the foundation for the strategies guiding the 2024-2028 Capital Improvement Program (CIP). The PSP created a system vision, with 10 year development priorities.

The PSP vision includes a park and greenway system that results in:

- 1. Great Places: More For Visitors To See and Do
  - All parks are full service and year-round designations providing recreation that the public expects and desires.
  - Fill service gaps adding the most popular nature-based recreation to all parks such as looped paved trails and picnicking.
  - Add signature activities such as water play areas, winter use areas, and special events.
- 2. Connected Places: Bring Parks To People
  - Collaborate to interconnect parks with community places via a network of 200 miles of regional greenways.

- 3. Protected Places: Protecting Green Infrastructure
  - Provide stewardship strategically protecting, improving and managing the park lands and natural resources.
  - Restore landscapes near visitor use areas.
  - Improve landscape by converting cropland within parks and restoring prairies and savannas.
  - Protect high quality natural resources.

#### 2024 - 2028 Parks CIP

The Parks CIP is formatted to reflect the categories of capital projects the Parks department pursues. These categories are:

- Planning
- Acquisition
- Natural Resources & Land Conservation
- Greenway Development
- Park Development
- General Improvements

# The 2024 – 2028 capital projects focuses on:

- Planning preparing contemporary plans that strategically guide improvements, build partnerships, optimize investments, and inform the management of the park and greenway system.
- Acquisition acquiring key inholdings to advance protection of natural resources and providing recreation opportunities for parks and greenways
- Natural Resources & Land Conservation stabilize and restore the vegetation, wildlife, and water resources by advancing natural resource protection and restoration within the County (parks, greenways, conservation easements, and other County owned land).
- Greenway Development design and constructing new regional trail segments to achieve the 200-mile greenway vision by leveraging non-County funds and promoting partnerships with the cities and other agencies.
- Park Development design and constructing full service and year-round parks that
  provide the recreation that the public expects and desires in accordance with approve
  park master plans.
- General Improvements implementing projects of a general nature or those that serve multiple or all park and greenway locations, or yet-to-be determined sites.

# Strategies to Accomplish the 2024 – 2028 Parks CIP

#### **Planning**

The recommended 2024-2028 CIP results in all parks having updated master plans and natural resource management plans. Approved master plans are required for Metropolitan Council and State funding and increase competitiveness for grants. Natural resource management plans direct stewardship, protection, and enhancement of the natural resources of parks and greenways. These updated plans will guide project priority and investment in future CIP budgets. The recommended five-year CIP also provides for an update of the Park System Plan, including updates to the Natural Resource Management System Plan and Visitor Services Plan.

Planning activities totaling \$900,000 represents 3% of the 2024 CIP. The recommended 2024 CIP also includes use of carryover from the Planning set-aside to supplement this request..

# Park & Greenway Acquisition

Acquisition is necessary to realize the vision of parks and greenways per approved master plans by protecting lands and natural resources and providing for recreation.

The recommended CIP includes annual parks and greenway acquisition funding of \$4,533,333 using Metropolitan Council Park Acquisition Opportunity Fund (AOF) grants at 75% matched with 25% Dakota County funds. If acquisition expenses exceed budgeted revenue, the County Board may consider a CIP budget amendment using other County funds and requesting eligibility for future reimbursement from the Metropolitan Council.

The \$4.5M of Acquisition expenses represents 17% of the 2024 CIP, 75% of which is funded externally.

# Park Development

In order to advance the 2008 Park System Plan goal of filling recreation gaps and providing full service parks, the recommended CIP includes funding to advance park improvements based on the priorities within the approved park master plans over a five-year period. A comprehensive evaluation of these approved high priorities established the park projects listed within the recommended 2024-2028 CIP. High priority park development projects occur after the updating and approval of the park master and natural resource management plans. This approach provides the delivery of projects based on the most contemporary vision and information. While park development activities may focus predominantly on recreation improvements, most projects also include natural resource improvements.

Park development activities totaling \$6M are derived 70% from external funding and represent 22% of the 2022 CIP.

#### Greenway Development

The recommended CIP proposes improvements to greenways by filling key gaps, constructing grade-separated crossings, improving wayfinding, adding new fullservice trailheads and beginning preliminary engineering on new segments. While greenway development may focus on greenway trails and amenities, a majority of these projects also include associated natural resource improvements and cultural resource interpretation.

Greenway development activities total \$8.5M, representing 32% of the 2024 CIP.

#### **Natural Resources & Land Conservation**

In 2014, the County Board tripled the annual Natural Resource base funding from \$150,000 to \$511,000, and a reorganization of the Parks Department doubled natural resource staff from two to four resulting in a robust program that protects and enhances natural resources with the park and greenway system. In 2017, the Board adopted the Natural Resource Management System Plan (NRMSP) and in such time growth of the program has continued with two additional full-time staff. In 2023, Natural Resource base funding totaled \$1.2M.

The recommended 2024-2028 CIP advances natural resource management on the approximately 5,415 acres of habitat in the Dakota County Parks and Greenways System. By the end of 2023, it is projected that over 3,000 acres will have been stabilized, restored, maintained, or otherwise managed to achieve long-term resource management goals.

The Natural Resource Base funding request aligns with the workplan and goals established in the NRMSP. Revenues are derived primarily from the Environmental Legacy Fund (ELF). Base funding plus Grant Match CIP funding is also used to leverage external grants and in-kind assistance.

The direct natural resource expenses included in the proposed 2024 Parks CIP represents \$2.6M, or 8% of the 2024 Parks CIP request. Overall natural resource investments are also included in Acquisition, Greenway and Park Development categorical areas representing about 30% of the 2024 Parks CIP request.

# 2024-2028 Parks CIP Summaries

The following two charts summarize first the various funding sources for the Parks CIP and second the expenditure categories those revenues are committed to.

#### **Overall Revenue Sources**

Funding Source	Amount	% of Total CIP
County	60,792,541	44.0%
Metropolitan Council	28,504,923	20.0%
Federal	2,600,000	2.0%
State	46,637,595	34.0%
City	649,800	>1.0%
Total 5-Year Revenue	139,184,859	100%
External Funding	78,392,318	66.0%
Internal Funding	60,792,541	44.0%

# Funding Distribution by Category

Category	Amount	% of Total CIP
Planning	1,935,000	1.0%
Acquisition	22,666,665	16.0%
General	25,012,502	18.0%
Park Development	30,453,976	22.0%
Greenway Development	38,829,156	28.0%
Natural Resources	20,287,560	15.0%
Total 5-Year Revenues	139,184,859	100%

# <u>Transportation Capital Improvement Program</u>

The Dakota County transportation system is intended to move people and goods in the safest and most efficient manner possible. The Dakota County Board of Commissioners envisions the transportation system as a critical element of the quality of life for the public and a significant contributor to businesses and a strong economy. Transportation systems must safely, efficiently, and effectively allow the public to travel to work and to conduct their personal lives. Transportation systems must further provide for the efficient movement of goods to markets to support the county's economic vitality. Multiple transportation options should work in coordination to minimize congestion and provide modal options for the traveling public. Additionally, transportation decisions should carefully consider and reflect environmental and community concerns.

#### Mission

The Transportation Department is dedicated to planning, constructing, and maintaining a safe and efficient transportation system that is responsive to the needs and values of Dakota County.

# **Plan Goals & Programming Strategies**

Projects programmed in the Transportation Capital Improvement Program (CIP) implement policies, strategies and investment levels identified in the Dakota County 2040 Transportation Plan (Plan). The Plan identifies the most current transportation system condition, traffic volumes and projections, principles, policies, and strategies that guide system investments in development of this CIP.

The Plan includes twelve overarching principles that apply to all Plan goals. These include five guiding principles identified in the Dakota County Comprehensive Plan, DC2040, and seven principles specific to transportation. These principles together guide the Plan policies, strategies and help in forming the basis for decision-making and priority determination.

The County will incorporate the following principles into all aspects of transportation system development and operations. Each principle is supported by strategies and policies to implement the principal objective. DC2040 Guiding Principles:

- Sustainability: Living comfortably in a friendly, clean, and healthy community and growing
  without placing environmental, economic, and social burdens on current and future
  generations. Sustainable transportation is characterized by a transportation system that links
  people to activity centers through modes of transportation that reduce our use of natural
  resources and energy.
- Connectedness: Land use patterns and multimodal transportation networks that allow people to easily move between neighborhoods, providing jobs near housing and offer convenient shopping and services.
- Collaboration: Coordinating the efforts of public agencies and private entities toward
  maximizing transportation infrastructure, services, and resources. Transportation corridors
  and transit services should provide access and mobility to business and residential
  communities. Collaboration is especially important as estimated resources are not sufficient
  to keep pace with anticipated transportation needs.
- Economic Vitality: Identifies transportation and technology infrastructure playing a large role
  in attracting high-paying employers in growth industries that are situated to help the region
  compete nationally and internationally. Interrelationships between transportation
  investment, telecommunication systems, and other public infrastructure are recognized and
  coordinated with economic development goals.

- Growing and Nurturing People: Providing a variety of transportation choices to meet the needs of people of all ages, abilities, incomes, and backgrounds. A safe and efficient transportation system helps promote a positive quality of life.
- Transportation Planning: Activities include the development of plans and studies that identify potential solutions to transportation issues and future transportation system needs. The county developed a travel demand model for 2040 traffic projections to assist with future transportation plans and studies. Dakota County participates with state, regional and local jurisdictions in transportation planning activities. Transportation planning activities also include the continual monitoring of land use and development for coordination with the county transportation system. Planning activities also include identification of methods to integrate transit and other transportation modes within the overall transportation system.
- Transportation Safety and Standards: Safety is the top consideration underlying all transportation products and services provided by Dakota County. Safety for all modes of the traveling public is the top priority on the county transportation system. This principle pertains to system planning, design, operations, and maintenance. The most notable activities are relevant to system design including design standards, traffic control devices, shoulders, trails, speed limits and intersection lighting in consideration of all modes of transportation.
- Social, Economic, and Environmental Impacts (SEE): This principle identifies activities that
  result in avoiding, minimizing, or mitigating impacts associated with the transportation
  system. Also identified are ways to address air pollution, erosion, noise, wetlands, storm
  sewers, water quality, aesthetics, and waste management within the transportation system.
  Federal and state requirements pertaining to this principle will be followed.
- Public and Agency Involvement: Activities resulting in opportunities for residents and agencies to contribute to transportation plans, studies, and projects. Examples include open houses, workshops, surveys, publications, web site information and e-mail. In addition, staff will frequently meet with staff from local county communities and MnDOT regarding transportation planning documents, studies, and projects.
- Context Sensitive Design and Complete Streets: Roadway standards and development
  practices that are flexible and sensitive to community values allows roadway designs to
  better balance economic, social, and environmental objectives. Complete streets is an
  approach to road planning and design that evaluates and balances the needs, safety,
  accessibility, and usability of all transportation users to preserve safety and efficiency for all
  modes.
- ADA Transition Plan: In 2018, Dakota County developed the Dakota County Americans with Disabilities Act (ADA) Transition Plan for County Highway Rights of Way. This plan guides the county as it continues to provide accessibility to its transportation infrastructure including the highways, sidewalks, adjacent trails, and pedestrian crossings. The plan also includes an inventory of these facilities with an evaluation of infrastructure conditions
- Transportation Technology: : Advancement in transportation-related technology has the potential to produce a number of safety, mobility, and environmental benefits for the traveling public over the Plan period. Transportation technology includes advances in both traditional transportation technology such as traffic signal operations and traveler information along with potential newer technologies including electric, connected, and autonomous vehicles. Electric vehicles provide potential environmental benefits. Connected and autonomous vehicles have the capability to use wireless exchange of data to allow vehicles to communicate between one another and with transportation related infrastructure.

The Plan focuses on six goals with desired outcomes, products, or services.

# Goal 1 Limited Resources are Directed to the Highest Priority Needs of the Transportation System.

Dakota County will develop the best transportation system possible to Trans 3 provide for safe and efficient movement of people and goods within financial constraints.

# Goal 2 Preservation of the Existing System

The most effective way to protect Dakota County's transportation system investments is to continually evaluate and maintain the existing system to reduce unnecessary or premature replacement investments while maintaining safety and mobility.

# Goal 3 Management to Increase Transportation System Efficiency, Improve Safety and Maximize Existing Highway Capacity

Safe travel on routes with minimal congestion while balancing multi-modal accommodation is an integral part of Dakota County's vision for its transportation system. Fiscal, social, and environmental constraints limit the ability for an accelerated road construction program to achieve this vision alone. Management strategies are intended to optimize the safety and capacity of the existing transportation system to maximize safety for all modes and to defer more costly expansion investments.

#### Goal 4 Replacement and Modernization of Deficient Elements of the System

Transportation system elements such as pavement and bridges deteriorate over time. Even with proactive preservation over the life of the transportation system, replacement eventually becomes the most cost-effective approach. Additionally, standards and practices change, affecting system safety and operation to maintain safe and efficient movement of people and goods. Dakota County will replace and modernize deficient elements of the transportation system as they become structurally or functionally obsolete to enhance safety and efficiently operate the system.

#### Goal 5 Transit and Transitways

There are a range of potential transit services to align with the diverse land use and transit needs of the county. The Plan provides guidance regarding Dakota County's role in developing, coordinating, and supporting transit services in partnership with transit providers, communities, employers, and the traveling public to enhance transit in a successful manner across the county.

## Goal 6 Expansion of Transportation Corridors

Dakota County will expand the existing transportation system within available financial resources left after addressing preservation, management and replacement and modernization needs to address emerging capacity needs to provide for safe and efficient travel with minimal congestion.

# Proposed Investments for the 2024 - 2028 Capital Improvement Program

Goal 1 in the Plan is: Limited Resources are directed to the Highest Priority Needs of the Transportation System. Specific investment categories in Goals 2 through 6 of the Plan are:

Goal	Investment Categories		
Preservation	Paved Highway Surface		
	Gravel Highway Surface		
	Roadway Safety and Operation		
	Pedestrian and Bicycle Facilities		
	Storm Sewer System Repair		
	Retaining Wall Maintenance		
	Rail Crossing Resurfacing		
Management	Jurisdictional Classification		
	Safety and Management		
	Signal Projects		
	Rural Intersections		
	Right of Way Preservation and Management		
	Bicycle, Pedestrian and Greenway Trail Gaps and Crossings		
	Greenway Crossings		
	Non-Greenway Crossings		
Replacement	Highway Replacement and Modernization		
and	Bridge Replacement		
Modernization	Gravel Road Paving		
	Traffic Signal Replacement		
	Through-Lane Reduction		
	Two- to Three Lane Modernization		
Transit	Non-transitway Service Enhancements (capital and operating)		
Expansion of	Lane Additions/Expansion		
Transportation	Future County Highway Alignments		
Corridors	Interchanges and Overpasses		
	Future Studies		
* Transitway investments are currently funded by the Dakota County Regional Railroad Authority CIP.			

The Transportation CIP is guided by the Plan.

The chart below identifies the 2024- 2028 CIP investments by Plan Goal and compares that to the estimated investment needs identified in the Plan.

Transportation Plan Targets vs. Amount Budgeted in CIP				
	Proposed 5- Year Plan Target	Proposed 5-Year CIP Actual	Target to Actual (%)	
Preservation	55,400,000.00	81,895,000	148%	
Resources	45,200,000.00	52,665,564	117%	
Replacement/Modern	124,500,000.00	138,176,687	111%	
Management	79,800,000.00	68,371,514	86%	
Expansion	98,300,000.00	80,767,750	82%	
Transit	8,300,000.00	2,100,000	25%	
Total	411,500,000.00	423,976,515		

It should be noted that projects typically include elements in more than one project type category. Categories include projects in later years of the CIP that at this time do not have all funding identified, but these projects are included in the CIP to assist with the pursuit of additional funding.

The Resources category includes all costs necessary to support delivery and implementation of programed CIP studies and projects. These costs include staff and consultant costs along with reimbursement to the Attorney and Survey Offices. This category also includes the revenue for Township Road Distribution.

The Plan determined that over \$1.65 billion will be required to meet the county transportation system needs over the 20-year plan period, and approximately \$412 million during the 5-year CIP timeframe. The current 2024-2028 Transportation CIP totals approximately \$424 million, excluding investments on Trunk Highways, and \$500 million with proposed Trunk Highway investments. The Trunk Highway allocated investments are primarily related to interchanges and roundabouts interacting with our County highways.

# **Highlighted 2024 Highway Projects**

# Goal 1: Limited Resources are Directed to the Highest Priority Needs of the Transportation System

In 2024, several strategies will be utilized to support this goal:

The CIP includes federal funds for projects that were successfully funded and estimates of federal funds for future candidate projects that will be submitted through the Regional Solicitation process for Federal funding. Federal Safe Routes to School funds were secured for pedestrian and safety enhancements on CSAH 63 between TH 62 and Mendota Heights Road (Mendota Heights/West St. Paul) in 2024. The roadway reconstruction of CSAH 26 from TH 13 to I-35E (Eagan) was selected for federal funding through the Regional Solicitation Roadway Modernization category for fiscal year 2024 (2025 construction). Federal Highway Safety Improvement Program (HSIP) funding was obtained for intersection improvements at CSAH 11/Burnsville Parkway (Burnsville) in 2024 and for 2026 construction of roundabouts at the intersections of CSAH 86/TH 3 and CSAH 86/TH 56. Federal funds through the appropriations bill were applied to the preliminary and final design phases of the I-35/CSAH 50 interchange in Lakeville. State funds are identified for several projects at intersections of County and State highways.

State funds are also identified for interchange studies at CSAH 28/TH 55 and CSAH 63/I-494 based on the results of the recent update to the Regional Roadway Visioning Study. The interchange of TH 52 and CSAH 42 includes state funds for on/off ramp intersection modifications to accommodate increased traffic levels driven by development in Rosemount.

Updated estimates of revenues for County State Aid Highway funds, Wheelage Tax, Leased Motor Vehicle Sales Tax and Transportation Sales and Use Tax funding are included in the CIP. The Transportation Advancement Account provides new revenues to the County due to new legislation in 2023. Factors such as impacts resulting from the pandemic, fuel consumption, and vehicle sales may result in differences between estimated and actual revenues.

# Goal 2: Preservation of the Existing System

#### **Paved Highway Surface**

The County will program projects for bituminous milling, overlays, and pavement recycling at various locations throughout the County. These projects will repair roadway deterioration and restore the asphalt surface, prolong the life of the roadway, and improve travel comfort and ride quality. They also frequently include improvements to trail and sidewalk pedestrian ramps at intersections, other small safety improvements, and storm sewer repair. The County also programs trail resurfacing projects for trails adjacent to County highways.

Potential bituminous resurfacing projects for consideration in 2024 are listed below. Final project selection will be determined based on a review of the roadways and pavement ratings and in coordination with the cities involved.

- CR 4 from TH 52 to Concord St South St. Paul
- CSAH 5 from CSAH 46 to CSAH 42 Lakeville and Burnsville
- CSAH 11 from CSAH 42 to CSAH 38 Burnsville
- CSAH 28 from CSAH 63 to TH 3 Inver Grove Heights
- CSAH 50 from the Vermillion River bridge to TH 3 Farmington
- CSAH 54 from Hasting's city limits to CSAH 68 Ravenna Township
- CSAH 70 from the Scott County line to east of I-35 Lakeville
- CR 81 from TH 50 to CSAH 66 Empire and Vermillion Township

The County also considers preservation projects that can utilize federal funds from the National Highway System Preservation funding. Projects planned for construction in 2024 include:

- CSAH 23 from CSAH 42 to 138th Street Apple Valley
- CSAH 32 from TH 13 to I-35E Burnsville and Eagan

# Goal 3: Management to Increase Transportation System Efficiency, Improve Safety and Maximize Existing Highway Capacity

Safety and Management Projects

- CSAH 11 and Burnsville Parkway safety and management improvements in Burnsville; construct a single lane roundabout at the intersection of CSAH 11 and Burnsville Parkway including pedestrian improvements.
- CSAH 28 at Elrene Rd and at Mike Collins Drive safety and management improvements in Eagan; implement intersection modifications including restricted access at Mike Collins Drive/Ivy Lane and construct a new traffic signal at Elrene Road including pedestrian enhancements.

 CSAH 46 and CSAH 85 safety and management improvement in Nininger and Vermillion Township; construct a single lane roundabout at the intersection of CSAH 46 and CSAH 85.

# Goal 4: Replacement and Modernization of Deficient Elements of the System

# Bridge Replacement

The Bridge Replacement Program recommends replacing deficient bridges. The projects are funded with federal, county, state, and local funds. No bridge replacement projects are programmed for 2024.

# Roadway Replacement Projects

- CSAH 26, TH13 to I-35E (Construction Fall Award) Eagan
- CSAH 28, CSAH 73 to Bowman Avenue (Construction Fall Award) Inver Grove Heights
- CSAH 32 at Slater Rd Traffic Signal (Construction) Eagan
- CSAH 43, CSAH 32 to Wescott Dr (Construction Fall Award) Eagan
- CSAH 88, TH 56 to West of Finch Ct (Construction) Randolph Township

# **Goal 5: Transit and Transitways**

# **Transit Projects**

Dakota County may partner with transit providers, communities, employers, and the traveling public to enhance transit across the county. Transit projects that are not associated with a designated Transitway are included in the Transportation CIP and funded through the Transportation Sales and Use Tax fund. The Sales and Use Tax fund includes an annual set aside for transit service expansion that can be used for capital projects or operating needs that are identified in partnership with transit providers and other entities and approved by the County Board. Installation of bus pads at priority bus stops along County highways are included in each year of the CIP.

Dakota County's contribution toward designated Transitway projects is funded through the Dakota Regional Railroad Authority, and those projects are found in the Dakota County Regional Railroad Authority CIP.

## **Goal 6: Improvement and Expansion of Transportation Corridors**

# **Future County Highway Alignments**

- 117th Street (Future CSAH 32), CSAH 71 to TH 52 (Construction Fall Award) Inver Grove Heights
- CSAH 60, Expansion from CSAH 50 to CSAH 9 (ROW Acquisition) Lakeville

#### **Future Studies/Professional Services**

- CSAH 8, Robert Street to CSAH 74, Trail Gap Preliminary Engineering (West St Paul)
- CSAH 9, 208th Street to CSAH 50, Roadway reconstruction Preliminary Engineering (Lakeville)
- CSAH 11 at CSAH 38, Intersection Modification Preliminary/Final Engineering (Apple Valley, Burnsville)

- CSAH 31, CSAH 74 to CSAH 50, Roadway Modernization Preliminary Engineering (Farmington)
- CSAH 32 at I-35W East Frontage Road, Intersection Modification Final Engineering (Burnsville)
- CSAH 42 at TH 3, Grade Separation Preliminary Engineering (Rosemount)
- CSAH 42, 147th Street to CSAH 33, Federal Mill & overlay Final Engineering (Apple Valley)
- CSAH 42 at TH 52 Interchange, Intersection Modifications Preliminary/Final Engineering (Rosemount)
- CSAH 50 at I-35 Interchange, Interchange Reconstruction Preliminary Engineering (Lakeville)
- CSAH 73 at Connemara Trail, Intersection Modification Preliminary/Final Engineering (Rosemount)
- CSAH 80, TH 3 to 1 mile west of CSAH 79, Roadway Reconstruction, Preliminary/Final Engineering (Castle Rock Township)
- CSAH 86 at TH 56, Intersection Modification, Preliminary/Final Engineering (Randolph Township)
- CSAH 86 at TH 3, Intersection Modification, Preliminary/Final Engineering (Castle Rock Township)

# **Facilities Capital Improvement Program**

# **County Facilities Plan Vision**

County facilities exist to provide County services to residents. The County Board of Commissioners supports the concept that our facilities are a critical element of service delivery. Therefore, County facilities must: safely, efficiently, and effectively permit residents access to services; provide secure, safe and productive workspaces for its employees; and be inviting to the public.

#### **Mission**

To provide functional, inviting, safe, accessible, energy efficient and sustainable facilities which provide County services.

# **Facilities CIP Drivers and Key Areas**

- Code compliance
- Aging infrastructure
- Security enhancements
- Staff turnover/space capacity
- Project staging/scope changes
- Countywide Office Space Study
- Countywide Accessibility Study
- Maintenance Facilities Optimization Study
- Long-Range Facilities Plan Implementation
- Scheduling for economy of related projects

- High Performance | Sustainable Design Standards
- · Energy efficiency to address increasing utility costs

# **Facilities CIP Program Goals**

Projects programmed in the Facilities Capital Improvement Program (CIP) implement policies, strategies and investment levels identified in the Long-Range Facilities Plan adopted by the County Board.

**Goal 1** County facilities will be designed, constructed, and maintained at a high-quality level within established resource guidelines.

**Goal 2** County facilities will be highly energy efficient and fully comply with the adopted High-Performance Building Standards. Projects will exceed Energy Code requirements.

**Goal 3** Libraries will be renewed periodically to meet the changing service level and needs of the citizens.

**Goal 4** Aging systems and major building components will be replaced in a timely manner to prevent collateral cost implications.

**Goal 5** Building space needs will be planned for 2030 and beyond.

# 2024 - 2028 Facilities Capital Improvement Program Highlights

This 2024 – 2028 CIP is a continuation of the previous 2023-2027 CIP, except for the following:

# New Projects for 2024:

- Energy Efficiency Program 2024 and beyond
- Recycling Zone Plus

Some projects in 2024 were removed from last year's listing. These include:

- Carpet Replacement Program (COVID-19 hold on program)
- Open Office Space Sound Masking (incorporated into countywide office project)
- South Grounds and Transportation Maintenance Shop moved to 2026 & 2027
- LEC Locker Room Renovation

Please note: Because of the substantial increase of new, large projects all departmental requests submitted in 2023 for consideration in 2024 and beyond have been held and will be reevaluated in 2024 Facilities CIP cycle for inclusion in 2025 and beyond.

# New Projects for 2025 include:

None

Some projects in 2025 were removed from last year's listing. These include:

- Inmate Release combined with two other LEC projects in 2023
- South Grounds and Transportation Maintenance Shop- Moved to 2026 & 2027

#### Projects for 2026 include:

• Wescott Library Renovations – reordered in the renovation program.LEC Housing Unit Flooring Program (2nd of 3 years)

Some projects in 2026 were removed from last year's listing. These include:

- LEC Housing Unit Floor Replacement completed in earlier years
- Robert Trail Library Renovations reordered in the renovation program

#### Projects for 2027 include:

- Wescott Library Renovations reordered in the renovation program. Some projects in 2026 were removed from last year's listing. These include:
- Robert Trail Renovations reordered in the renovation program

#### Projects for 2028 include:

• All projects are new, and most are standard reoccurring programs.

#### Recommended Funding Level for the 2024-2028 Facilities CIP:

Year	Annual Cost	State Bonding	County Funding
2024	49,065,441	8,000,000	41,065,441.00
2025	30,555,428	-	30,555,428.00
2026	40,429,174	-	40,429,174.00
2027	49,913,697	-	49,913,697.00
2028	12,366,931	-	12,366,931.00
Total	182,330,671	8,000,000	174,330,671

# **Environmental Resources Capital Improvement Program**

#### **Mission**

Protect, preserve and enhance the environment for the health, enjoyment and benefit of current and future generations.

#### 2024 - 2028 Strategies

- Partner with farmers, other farming interests, SWCD, University of Minnesota, and State agencies to promote water quality Best Management Practices and Alternative Management Tools (1B1A)
- Provide cost-share funding through the SWCD for agricultural water quality Best Management Practices and Alternative Management Tools (1B1C and ACRE 4B)
- Partner with SWCD to provide incentives to farmers for completing nutrient management or irrigation management plans (ACRE 4C)
- Partner with SWCD to facilitate, promote, and provide cost-share funding for irrigation practices and technologies that reduce groundwater contamination and conserve water (1B1E and ACRE 4E)
- Leverage County Land Conservation, State, and federal funds and County and SWCD staff expertise to acquire easements on private lands that promote practices that improve water quality and restore and preserve natural areas in place of turf grass (1B1G and 1B2D)

- Partner with SWCD, cities and townships, watershed organizations, and others to
  promote and provide cost-share funding for the conversion of turf grass and annual
  vegetation to perennial vegetation with an emphasis on native species using native
  plantings, raingardens, shoreline restorations, and other practices (1B2B and 1B2C)
- Manage stormwater to maximize clean groundwater recharge (1B3A)
- Provide cost-share funding for investigation, remediation, and mitigation of contamination relating to brownfield development (1C1B)
- Develop, monitor, protect, restore, and manage wetlands for water retention and habitat (2B2C and ACRE 4D)
- Expand strategic partnerships with agencies and organizations (1B)
- Use CFAs to identify, prioritize, protect, and restore wetlands, shoreland, headwaters, and groundwater recharge areas for water quality, and supply and flood reduction (2A)
- Partner with the Dakota County Soil and Water Conservation District (SWCD) and other
  entities to promote, incentivize and implement water quality and quantity management
  and soil health practices in agricultural use areas (2B)
- Protect and restore critical infiltration areas outside of CFAs (2C) Capital Improvement Program ER 2
- Restore, enhance, and maintain natural resources on protected private lands and public lands (3A and 3B)
- Use CFAs to protect habitat for rare, declining, and special concern species on public and private lands (4A and 4B)
- Provide new and enhanced opportunities for compatible outdoor recreation activities through addition of publicly accessible lans within CFAs (6A)
- Improve outdoor recreation activities on public lands through enhanced natural resource quality, information, and amenities (6B)
- Partner with Local Government Units (LGU's) to reduce surface water pollution through the construction of stormwater improvements
- Survey, design and install water quality projects to achieve County required load reductions or otherwise improve water quality
- Investigate and remediate potentially contaminated sites on County natural area easements and fee title acquisition projects

#### **Project Locations**

- Riparian Corridors/Lakeshore Acquisition
- High priority natural areas
- Newly and previously acquired easements and fee title properties
- Large tracts of cultivated, hydric soils and potential water retention basins
- Properties adjacent to regional parks and within greenway corridors
- Properties located within preliminary Conservation Focus Areas, as identified in the Land Conservation Plan for Dakota County, November 2020.
- Priority groundwater recharge areas
- Vulnerable Drinking Water Supply Management Areas (DWSMAs)
- Local government unit and County project sites where best management practices can address specific water quality improvements
- Tax Forfeit and publicly owned properties that pose a public health risk and/or have been identified as economic development opportunities

#### 2024 - 2028 Funding Strategies

- Seek cost-share from partner organizations for water quality projects.
- Pursue other traditional and non-traditional funding opportunities, such as the Clean Water Fund, Environmental Protection Agency Brownfields Assessment Grants, Minnesota Department of Employment and Economic Development Contamination Cleanup and investigation grants, Watershed-based Implementation Funding, Minnesota Department of Health Groundwater Protection Initiative Accelerated Implementation Funding, and other Minnesota Department of Health and Minnesota Department of Agriculture grant opportunities.

Environmental Resources CIP									
Year	Annual Cost	State	Wetland	Environmental					
real	Allitual Cost	State	Credits	Legacy Fund					
2024	2,458,644	-	1,042,000	1,416,644					
2025	3,217,476	1,000,000	-	2,217,476					
2026	1,418,350	-	-	1,418,350					
2027	3,219,268	1,000,000	-	2,219,268					
2028	1,420,232	-	-	1,420,232					
Total	11,733,970	2,000,000	1,042,000	8,691,970					

# **Transportation Sales and Use Tax Capital Improvement Program**

Dakota County Transportation Sales and Use Tax Fund The Dakota County Transportation Sales and Use Tax (Sales and Use Tax) fund provides investments in regional and multi-modal transportation projects as part of the broader county transportation system. The funds are collected through a quarter-cent sales tax and \$20 excise tax on new vehicle sales authorized under Minn. Stat. §297A.993. The Sales and Use Tax was enacted by the Dakota County Board of Commissioners on October 1, 2017.

Dakota County designated the use of the Sales and Use Tax for regional multi-modal transportation projects. These types of projects have been defined by the County as those that meet the following criteria:

- County Highway projects o Principal Arterials
  - o Highways with greater than one-half mile access spacing
  - o 10-ton highway replacement and modernization, and expansion projects
  - o 4-lane County Highways on new alignment
  - o County State Aid Highways
- Trunk Highway projects with Dakota County highway intersections/interchanges
- Transit service expansion capital and operating costs

#### **Draft Dakota County Transportation Sales and Use Tax Eligible Projects:**

Pro	<b>Estimated Cost</b>						
COL	INTY HIGHWAY PROJECTS						
1.	CSAH 46 Expansion: TH 3 to TH 52 - Rosemount, Coates, and	\$43,000,000					
	Empire						
2.	CSAH 46 Reconstruction: 1,000 feet west of Pleasant Drive to TH 61 - Hastings	\$12,500,000					
3.	CSAH 32 Expansion: CSAH 71 to TH 52 - Inver Grove Heights	\$14,000,000					
4.	CSAH 42 Management Improvements: Western County line to TH 52 - Burnsville, Apple Valley, and Rosemount	\$30,000,000					
5.	CSAH 86 Reconstruction: Western County line to TH 3 – Greenvale, Eureka, and Castle Rock Townships	\$22,000,000					
6.	CSAH 23 Pedestrian Overpass: 140 <sup>th</sup> Street - Apple Valley	\$3,500,000					
7.	CSAH 60 Expansion: CSAH 9 (Dodd) to Highview - Lakeville	\$8,100,000					
8.	CSAH 88 Reconstruction: CR 94 to TH 56 - Randolph Township	\$8,000,000					
9.	CSAH 88 Reconstruction: TH 56 to west of Finch Ct - Randolph Township	\$8,400,000					
10.	CSAH 91 Reconstruction: 210 <sup>th</sup> to TH 316 - Marshan Township	\$6,000,000					
11.	CSAH 91 Reconstruction: Miesville Trail to TH 61 - Miesville, Douglas Township	\$5,000,000					
12.	CSAH 54 Reconstruction: Hastings east city limits to CSAH 68 – Ravenna Township <i>(New)</i>	\$33,000,000					
TRU	TRUNK HIGHWAY PROJECTS WITH COUNTY HIGHWAY INTERSECTIONS/INTERCHANGES						
13.	TH 3 Safety and Mobility Improvements: 55th Street to TH 55 - Inver Grove Heights	\$24,000,000					
14.	TH 3 Safety and Mobility Improvements: TH 149 to downtown Rosemount - Eagan, Inver Grove Heights, and Rosemount	\$42,000,000					

Project Description	<b>Estimated Cost</b>
15. TH 55 Safety and Mobility Improvements: TH 52 to General Sieben	¢48,000,000
Drive - Rosemount, Nininger Township, and Hastings	\$48,000,000
16. I-35/CSAH 50 Interchange: Lakeville	\$63,000,000
17. I-494 and Future CSAH 63 Interchange: Inver Grove Heights	\$75,000,000
18. TH 55 and CSAH 28 Interchange: Inver Grove Heights (New)	\$50,000,000

Project Description	<b>Estimated Cost</b>
TRANSIT SERVICE EXPANSION CAPITAL AND OPERATING COSTS	
19. Up to \$420,000 annually for non-transitway transit service	\$4,200,000
expansion capital and operating costs	

# **Byllesby Dam Capital Improvement Program**

#### Mission

As per the Dakota County Comprehensive Plan, it is our goal to maintain and improve hydroelectric power productivity of the Byllesby Dam with energy policies that incorporate sustainable renewable energy into Dakota County operations and support sustainable, efficient energy supply infrastructure in the County.

#### Issues/Responsibilities

Dakota County is the sole owner and operator of the Byllesby Dam, located on the Cannon River approximately one mile upstream of the city of Cannon Falls. The hydroelectric facility is regulated by the federal government through the Federal Energy Regulatory Commission and is considered a high hazard project. The primary issues at the dam include:

 Properly meeting Federal Energy Regulatory Commission (FERC) dam safety requirements and responsibilities.

- Compliance with water management plan and permit requirements set by the Minnesota Department of Natural Resources, including maintaining "run-of-river" status for the Cannon River, maintaining summer and winter operating pool elevations and responding efficiently to high water events.
- Respond effectively to FERC mandates, including the development, maintenance and implementation of the Supporting Technical Information Document, the Owner's Dam Safety Program, the Dam Safety and Surveillance Monitoring Report, the Emergency Action Plan, the Dam Security Plan, and the Operations and Maintenance Manual. All these requirements are to ensure dam safety.
- Produce hydroelectric-generated revenue to finance our annual operating budget and advance payback of past capital improvements, with the goal of not impacting Dakota County taxpayers.
- There are no new projects in the 2024-2028 CIP.

Byllesby Dam CIP								
Year	ar Annual Cost State		General					
1601	Allitual Cost	Annual Cost State Fur						
2024	-	-	-					
2025	-	-	-					
2026	-	-	-					
2027	-	-	-					
2028	-	-	-					
Total	-	-	-					

# **Data Networks Capital Improvement Program**

#### **Vision**

Data networks, using broadband technology to provide internet access, are essential for County business and other public institutions. In Dakota County, the Information Technology (I.T.) department is responsible for development and maintenance of the Capital Improvement Program (CIP) for data networks. Information Technology will lead the County's strategic development of broadband infrastructure to connect County buildings with high-speed data networks and for connecting the County to other institutional or commercial networks as appropriate and beneficial.

#### **Mission**

Dakota County's interagency collaborative networks fall into one of two categories:

- Dakota County Network: Network connections explicitly used for Dakota County Government services.
- Institutional Networks: Dakota Broadband Board network connections for educational, state, municipalities, and any other government agencies beyond Dakota County Government.

The Dakota County Network is further broken down into three tiers:

#### Core

- Networks to and from the County's internet service provider (State of Minnesota) and all
  principle Dakota County facilities, and networks connecting principle Dakota County facilities
  to one another. Examples of locations serviced by core networks:
  - Administration Center
  - Western Service Center
  - Northern Service Center
  - Judicial Center
  - Juvenile Service Center
  - Law Enforcement Center

#### Satellite

- Networks provided by Dakota County for County staff at facilities other than those serviced by core networks. Examples of locations serviced by satellite networks:
  - Historic sites and museums
  - Soil and Water Conservation District
  - Extension and Conservation Center
  - Empire Transportation Facility
  - Community Development Agency
  - Drug Task Force
  - All libraries
  - All license centers
  - All parks and trails

#### Remote

Networks provided by Dakota County to non-staffed County locations. Examples of locations serviced by remote networks:

Networks provided by Dakota County to non-staffed County locations.

Data Networks CIP							
Year	Annual Cost	County					
Teal	Allitual Cost	Funds					
2024	-	-					
2025	-	-					
2026	1,100,000	1,100,000					
2027	1,100,000	1,100,000					
2028	1,100,000	1,100,000					
Total	3,300,000	3,300,000					

## Regional Railroad Authority's Capital Improvement Program

In 1987, the Dakota County Regional Railroad Authority (Authority) was formed under Minnesota Statutes, Chapter 398A, which allows broad powers for the Authority to plan, acquire, and construct railroads, including light rail transit (LRT). Minnesota Statutes 398A.04, authorizes the Regional Railroad Authority to plan, establish, acquire, develop, purchase, enlarge, extend, improve, maintain, equip, regulate and protect; and pay costs of construction and operation of a bus rapid transit system located within it's county on transitways included in and approved by the Metropolitan Council's 2040 Transportation Policy Plan.

Within the powers granted by statutes, the Authority evaluates modes of transportation for their application to reduce congestion, improve mobility and provide alternative forms of transportation. Many of the initiatives supported by the local Authority are funded by a combination of federal, state, Dakota County, local agencies and Authority funds.

In 2019 the Authority acted to reduce its levy to zero. With no projected revenues, the existing Authority fund balance of approximately \$9.0 million will be drawn down by projects identified in this and future CIPs. Funding for future projects overseen by the Authority will be supplemented through the Transportation Sales and Use Tax revenues when eligible. The Authority fund balance is projected to be \$7.0 million at the end of 2027 based on projects identified in this CIP.

The 2024 – 2028 Authority CIP includes the following projects:

# Cedar Avenue Bus Rapid Transitway/ METRO Red Line Pedestrian and Bicycle Connections

The Cedar Avenue Bus Rapid Transitway (METRO Red Line) was completed in 2013 and provides service between Mall of America and Apple Valley Transit Station along Cedar Avenue. Development of the METRO Red Line consists of several stages, guided by the Cedar Avenue Transitway Implementation Plan Update, with service and facility expansion as service demand warrants. The 2024-2028 CIP provides funding for construction of bicycle and pedestrian connections between Red Line station areas and destinations along the corridor such as businesses and residences.

#### **Dan Patch Rail Corridor Preservation Study**

The Dan Patch rail corridor connects Northfield and Minneapolis through Dakota, Scott, and Hennepin counties. Canadian Pacific currently owns the 20-mile corridor within Dakota County between Burnsville and Northfield. In the early 2000's the corridor was identified as a potential commuter rail corridor by the Minnesota Department of Transportation and the Metropolitan Council. The Dakota County Regional Railroad Authority completed a Commuter Rail Feasibility Study in 2001 that concluded the real and perceived impacts of operating the line as a commuter rail corridor were impractical. Due to significant resident and community concerns about the impacts of commuter rail in the Dan Patch Corridor, the State Legislature instituted a ban on further study in 2002 that was lifted in 2023.

The corridor currently contains segments of active rail, inactive rail, and active rail storage within Dakota County. The segment of the Dan Patch Rail Corridor between downtown Lakeville and Burnsville has been identified by the Dakota County Parks Department as a potential alignment

for the Lake Marion Greenway. In 2024, The Authority proposes to conduct a Dan Patch Rail Corridor Preservation study to examine the feasibility, costs, and impacts of converting portions of the Dan Patch Corridor into a regional greenway trail between downtown Lakeville, and the Minnesota River in Burnsville. The study will convene project partners, engage the public, assess infrastructure conditions, evaluate public purposes for the corridor, and establish the steps for corridor acquisition and/or rail banking necessary to utilize the corridor as a greenway trail as an interim use. Minnesota Statutes, Chapter 398A identifies the "preservation of abandoned rail right-of-way for future transportation uses, when determined to be practicable and necessary for the public welfare" as a purpose of the Regional Railroad Authorities Act.

Regional Railroad Authority CIP							
Year	Annual Cost	Regional Rail					
real	Allitual Cost	<b>Authority Funds</b>					
2024	301,250	301,250					
2025	-	-					
2026	-	-					
2027	-	-					
2028	<u>-</u>	-					
Total	301,250	301,250					

# **Departmental Information**

The purpose of this section is to provide an understanding of the following:

- Dakota County's allocation of positions
- Descriptions, goals, and objectives of departments and programs
- Dakota County's strategic plans and performance measures

## **Dakota County Full Time Equivalents (FTEs) by Department**

A Full-Time Equivalent (1.0 FTE) employee totals 2,088 hours per year. Departments are authorized a specific number of FTEs under the Adopted Budget. Generally, changes to FTEs must be authorized by the County Board. Under certain circumstances, County staff has the authority to adjust the number of FTEs. These exceptions are outlined in the Position Control Policy, Budget Compliance Policy and the Innovative Program Policy. Each of these policies allow for certain modifications in FTEs, including adding limited-term position and temporary positions; and eliminating FTEs if funding for the position has been reduced or eliminated. The table below outlines the number of FTEs by County department and division.

Department	2020	2021	2022	2023	2024
Non-Departmental (Countywide)	2.00	1.00	2.00	2.00	2.00
Public Services & Revenue Administration	3.50	3.50	4.00	4.00	4.00
Assessing Services	40.00	40.00	40.00	40.00	40.00
Property Taxation & Records	34.30	34.30	34.30	33.30	33.30
Service & License Centers	30.00	30.00	30.00	31.00	33.50
Library	130.81	130.81	124.30	124.14	130.20
Elections	5.00	5.00	5.00	7.00	8.00
Public Services & Revenue Division	243.61	243.61	237.60	239.44	249.00
EFIS Administration	0.00	2.00	3.00	3.00	4.00
Risk Management	7.00	7.00	7.00	7.00	8.00
Information Technology	69.00	69.10	69.10	70.10	71.10
Financial Services	28.00	27.00	27.00	28.00	29.00
Office of Planning & Analysis	8.00	8.00	8.00	8.00	8.00
Criminal Justice Network	8.00	8.00	8.00	0.00	0.00
Enterprise Finance Information Systems Division	120.00	121.10	122.10	116.10	120.10
Office of the County Manager	11.00	10.00	8.00	8.00	8.00
County Board	7.00	7.00	7.00	7.00	7.00
County Communications	8.00	8.00	8.00	8.00	8.00
Employee Relations	19.45	19.45	20.45	20.45	21.50
Budget Office	8.00	7.90	6.90	6.90	7.90
Total County Administration	53.45	52.35	50.35	50.35	52.40
Community Services Administration	17.00	16.00	15.00	16.00	17.00
Social Services	382.35	394.35	424.35	456.35	485.20
Employment & Economic Assistance	271.20	273.20	282.50	283.00	306.00
Public Health	110.02	110.02	121.27	121.77	121.80
Veterans Services	7.00	7.00	7.00	7.00	7.00
Community Corrections	176.92	176.92	176.92	177.92	190.90
Community Services Division	964.49	977.49	1027.04	1062.04	1127.90
County Sheriff	188.25	191.25	191.25	192.25	196.30
County Attorney	94.00	94.00	97.00	97.00	98.30
Fleet Management	14.00	14.00	14.00	14.00	14.00
Facilities Management	52.00	52.00	54.00	54.00	56.00
Parks and Open Space	21.70	20.70	21.00	22.00	30.60
Physical Devlopment Administration	26.35	26.35	25.85	26.60	35.60
Transportation	97.00	97.00	97.00	99.00	97.00
Environmental Resources	35.00	35.00	36.00	36.00	32.00
Byllesby Dam	2.00	2.00	2.00	2.00	2.00
Physical Development Division	248.05	247.05	249.85	253.60	267.20
Total County Full-Time Equivalents	1913.85	1927.85	1977.19	2012.78	2113.20

# **Organization Units**

Dakota County has included performance measure data for each department in Volume-II of this document.

#### Office of the County Manager

The Office of the County Manager is responsible for executive leadership of the County, including budget development and financial planning, staff leadership, and implementation of tools to support County functions. Staff is also responsible for supporting the Board of Commissioners in their governance and policy-setting role, by developing Board agendas, supporting and maintaining Board correspondence, and managing citizen advisory committee membership. Finally, the Office of the County Manager is responsible for intergovernmental relations, including coordination of state and federal legislative activities, support for Board participation on intergovernmental bodies, and representation of the County to other government administrators.

#### **County Board**

The Board is responsible for adopting an annual budget, setting the annual property tax levy, hiring of the County Manager, adopting ordinances, setting staffing levels, compensation and benefits, developing annual priorities, representing the County in multijurisdictional organizations, providing direction and strategic planning for County services, approving plats, and approving design and development projects. The Board also acts as the Community Public Health Board.

#### **Communications**

The Dakota County Communications Department was established in 2008. The staff of eight provides web content management, media relations, publications, social media, legislative support, internal communications and other communications functions to county departments as well as the Dakota County Board of Commissioners, along with overseeing the county's volunteer efforts. They also keep county residents and businesses informed about the functions of county government as well as the services and other resources provided by the county.

#### **Employee Relations**

In strategic partnership with County leadership and pursuant to Minnesota Statute § 383D, Employee Relations discharges functional responsibilities through five program delivery areas:

- Recruitment and Selection Facilitate the recruitment of competent, diverse staff through open and competitive processes that provide County management and citizens with a workforce exhibiting the highest level of service, professionalism and integrity.
- Compensation and Classification Develop, administer and promote a system that reflects external market conditions, internal pay equity considerations, and the County's merit philosophy.
- **Employee Benefits Administration** Develop and administer employee benefit options that are market competitive, affordable and offer flexible choices for employees' needs.
- Human Resource Development Design and implement integrated programming that fosters individual and organizational capacity to achieve strategic organizational objectives.
- Labor Relations Promote positive, stable, labor relations through effective labor negotiation and dispute resolution.

#### **Budget Office**

 The Budget Office is responsible for budget development and financial oversight of Dakota County.

### **Public Safety Division**

#### **County Attorney**

The county Attorney's Office promotes justice by prosecuting cases involving juveniles and all adult felony crimes that occur within the County. Victims and witnesses of crime receive information and referral services in addition to support for trial appearances. Legal counsel and representation are provided to the County Board and to County departments. The County Attorney's Office initiates legal actions to protect abused and neglected children, adults who are vulnerable or a danger to themselves or others; and provides child support enforcement services. The County Attorney's Office is also a leader in crime prevention initiatives that promote public safety, including multiple diversion programs as well as alternative court processes.

#### **Sheriff's Office**

#### Services Provided:

- Patrol
- Investigations
- Civil Process
- Electronic Crime Unit
- Detention Services
- Inmate Programs
- MAAG and Crisis Negotiation Team
- Dive Team
- Canine Team
- Records and Warrants
- School Liaison
- Parks, Lakes, and Trails
- Narcotics (Dakota County Drug Task Force)
- Drug Enforcement Administration Task Force
- Dakota County Minnesota Joint Analysis Center (MNJAC) Liaison
- Prisoner Transport
- Emergency Preparedness
- Prescription Drug Drop Off
- Court Security and Point of Entry Screening
- Recruitment and Training
- Fit for Duty

## Enterprise Finance and Information Systems (EFIS) Division

#### **EFIS Administration**

EFIS Administration is responsible for the business needs of departments within the Division. EFIS Administration allocates resources to support needs across division departments and drives operational excellence throughout the division by working in partnership with staff and internal customers.

#### **Finance**

Finance is responsible for the review and preparation of the annual financial statement, managing cash, banking relations, and investments, processing payroll, billing for and receipting of vendor and client payments, collecting and recognizing non-tax levy revenue, managing debt financing (currently no County debt), coordinating internal and external audits and procurement management.

#### Information Technology (IT)

Dakota County IT is a complete IT service provider. They have 66 full time equivalents performing duties of IT infrastructure, Business Application Solutions, Portfolio and Project Management. The Hastings data center is a major hub for institutional networks inclusive of the State of Minnesota. IT's mission statement has the acronym; ICE – Innovate, Collaborate, Empower.

#### Office of Performance & Analysis (OPA)

The Office of Performance and Analysis serves Dakota County by developing, analyzing, and evaluating information to improve Dakota County's programs and services as well as providing data to support informed decision making. This includes performance measurement and continuous improvement efforts along with research, evaluation, and facilitation projects.

#### **Risk Management**

Risk Management identifies and evaluates organizational risks, develops and implements methods and programs that can reduce or eliminate such risks, and monitors programs to ensure they are effectively addressing the identified exposures. Risk Management provides direction and support in the following areas:

- Emergency Management
- 800 MHz Radio Support
- Insurance and Claims Management
- Loss Control
- Homeland Security Planning and Coordination
- Risk Analysis

#### **Public Services and Revenue Division**

#### **Public Service and Revenue Administration**

Work in partnership with citizens and communities, divisions and departments to provide efficient, reliable and high-quality service. Public Services and Revenue has responsibility for:

- Quality, responsible and accessible land and property services
- Fair and representative elections
- Fair and equitable tax administration, Vital Records, Motor Vehicle and Passport Services
- County Public and Law Library Services

#### **Assessing Services**

Our mission is to accurately and equitably value and classify all property in Dakota County and provide assistance with assessment data. The primary services provided include:

- Value and classify all property in the County as of January 2
- View and revalue 20% of the real estate parcels in the County annually
- Value all new construction
- Maintain a level of assessment between 90% and 105% on all property types
- Reach the best resolution possible on petitions filed with the Tax Court
- Provide assessment information to stakeholders

#### **Property Taxation & Records**

Deliver quality services to the residents that protect citizen's rights and meet state mandates. The primary services provided include:

- Property Taxation and Distribution
- Document recording
- Passports
- Tax forfeited properties
- Central phone

#### **Service & License Centers**

Offer residents and departments accurate, timely and courteous service. The primary services provided include:

- Property Tax collection
- Vital records
- Passport processing
- Motor Vehicle transactions and Driver's License
- DNR and Game/fish transactions
- Mail processing

#### Library

Dakota County Library cultivates community, creativity, and learning. The Library offers materials and resources online and in person at nine library locations. Welcoming staff create opportunities for residents to access technology, resources, books, and meet with other community members resulting in educational growth and connections to their community.

#### **Elections**

The County Elections Department conducts the county role in election administration. This includes working as the primary registrar of voters, provider of absentee ballots, voting equipment, ballots and training for the 282,000 registered voters in 34 municipalities and 11 school districts in the county. The Elections department is also responsible for providing support for all steps of the election process to all customers – from voters to candidates. The office also serves as the filing officer for County elected officials which involves accepting affidavits of candidacy and candidate financial statements.

# Community Services Division

#### **Community Services Administration**

The Community Services Division is comprised of five departments and Community Services Administration. In addition, locally funded educational services are provided through a partnership with the University of Minnesota Extension Service and the United States Department of Agriculture. As the primary conduit to Dakota County Administration, Community Services Administration develops, communicates, and ensures compliance with Dakota County and Community Services strategic direction, priorities, policies and operational processes. Community Services Administration has shared accountability with departments for business model development, advocacy, and stakeholder relations with the Dakota County Board of Commissioners, Administration, the legislature, and other partners and stakeholders. Core functions of Community Services Administration include:

- Strategic, Operational and Budget Planning and Oversight
- Administration and Support Services
- Contracts and Vendor Management
- Data Management
- Performance Measurement
- Project Management

#### **Community Corrections**

Dakota County is a Community Corrections Act (CCA) County, providing services to adult and juvenile clients under the authority of the First Judicial District. Dakota County Community Corrections (DCCC) provides a variety of services to our clients including

- Pre-trial community supervision, Intake and Court services including bail evaluations, assessments and pre-sentence/pre-disposition recommendations to the Court
- Community restoration programs such as Sentence to Service (STS) and Work Release
- Integrated service delivery programs such as Reentry Assistance Program (RAP) and provide support for clients transitioning from jail or prison to the community, and diversion programs
- Intensive Supervision
- High Risk Supervision
- Adult and Juvenile Drug Courts
- Probation Service Center (PSC) providing low to moderate risk supervision for clients utilizing phone reporting
- Juvenile Detention Alternatives Initiative (JDAI)
- Secured juvenile facility and New Chance Day Treatment Program for youth

Community Corrections is part of the Community Services Division and the Criminal Justice System in Dakota County. Safety and well-being are at the forefront of the work they do. DCCC is committed to working through the lens of the Social Determinants of Health (SDoH) to assist with bringing clients and families to achieve stability and self-sufficiency and to thrive in the community. The department uses research-based interventions and practice to facilitate change in clients and their families. The department's goal is to support individuals and families in choosing productive, positive, and stable lives. This work helps prevent recidivism and assists with maintaining safe communities. Staff members work with clients to identify root causes to criminal behavior and determine how they can assist the change. Probation officers also work with clients to maintain or develop pro-social skills and competencies. Probation officers supervise clients in the community where they live, work, and attend school. They engage the client's family and friends to create support systems and stability. Community Corrections collaborates with law enforcement, prosecutors, defense attorneys, the Courts, Community Services Departments, and community partners to ensure public safety and to meet the self-sufficiency needs of clients and families.

#### **Public Health**

The mission of the Public Health Department is "Building healthy individuals, families and communities in Dakota County through partnerships to prevent disease, disability and injury; promote physical and mental wellbeing and safety; and protect health and the environment." The Public Health Department provides a broad range of services to individuals, families, and communities to promote and protect the health of the residents of Dakota County. The focus is on promoting healthy families and communities; working with community partners to create systems that support people with functional limitations to live independently; and responding to emerging diseases and health threats. Targeted at-risk individuals and families receive assessment, prevention, early intervention and case management services through home visits. Population-based prevention services target youth and communities to promote healthy behaviors. The department has 6 areas of responsibility that all local public health departments in Minnesota are required to provide:

- Assure an adequate local public health infrastructure
- Promote healthy communities and healthy behaviors
- Prevent the spread of infectious disease
- Protect against environmental health hazards
- Prepare for and respond to disasters and assist communities in recovery
- Assure the quality and accessibility of health services

The continued work on maintaining and establishing strong internal and external partnerships to prevent, promote and protect the health of the public is essential to meet the above responsibilities and to successfully address the social determinants of health and wellbeing.

#### **Social Services**

Children & Family Services

 Child Maltreatment Screening, Child Protection Services, Child Welfare Services, Children's Mental Health Assessment and Services, Child Foster Care Licensing and Adoption, Truancy Reduction and Collaborative Services

Adult Services.

 Adult Intake, Adult Protection, Adult Mental Health, Chemical Health, Pre-petition Screening, Supportive Housing, Crisis Response and Crisis Stabilization
 Community Living Services (Adults and Children)  Intellectual and Developmental Disabilities, Long Term Services and Supports (MnChoices), Home & Community Based Waiver Services, Personal Care/Consumer Supports

Housing and Community Supports

 Housing Services and Coordinated Entry, Social Services Coordination, Resource Development, Adult Foster Care Licensing, Transportation Services, Eviction Assistance Program, Child Care Licensing, Emergency Shelter

Administrative Operations and Quality Assurance

 Case Aide, Support, Central Reception, Systems Management, Information Technology Services, Data Entry, Service Arrangements, Accounts Payable, Accounts Receivable, Data Records

#### **Veterans' Services**

- Advocates for veterans, military service members, their family members and dependents by connecting to and supporting their access to veteran benefits, programs, resources and services
- Supports and promotes Integrated Service Delivery within the Community Service Division and with other county stakeholders by providing outreach and education on veteran's benefits and programs to and by working collaboratively with these stakeholders to serve veteran clients
- Serves as the primary community resource on veteran programs and services to external stakeholders and service providers and promotes coordinated service delivery to veteran clients
- Responds to the needs of current Active Duty, Reserve, and National Guard service members, their families, and communities by supporting their unique needs before, during, and after deployment
- Recognizes the increased diversity and complexity of veterans, military service members, their families and dependents. Through training and education, Veteran Services works diligently in recognizing these needs and supports the diversity of veterans residing in Dakota County
- Uses a military cultural competency lens to assess the unique needs of veterans, military service members, their families and dependents.

#### **University of Minnesota Extension, Dakota County**

Dakota County Extension is a component of University of Minnesota Extension, which includes educational outreach in the following program areas:

- 4-H Youth Development Programs positive youth development education
- Master Gardener Programs horticultural and environmental education
- Agriculture and Environmental Programs small farm, natural resources, urban farming, and environmental education
- Health and Nutrition Programs food, nutrition, and health education
- Family Resiliency Programs financial and parenting education
- Community Vitality Programs analysis of tourism and economic development and community leadership development

#### **Employment and Economic Assistance**

Dakota County Employment and Economic Assistance Department manages public assistance programs, child support, workforce development, county fee collections, and fraud programs.

- Public assistance programs include: Medical Assistance, food, cash and childcare eligibility programs
- Child Support collects and disperses court-ordered financial support
- Workforce development supports people in poverty, youth, dislocated workers, and the general public with employment assistance
- County fee collections and fraud units assist in program compliance efforts

## Physical Development Division

#### **Physical Development Administration**

The Physical Development Administration department is responsible for providing support services to various business needs of the departments within Physical Development Division. The department has three different units that include the Office of Planning, Administrative Coordinating Services (ACS) and Contract Services. In addition, the department supports the development and management of the division's \$41,473,740 operating budget and \$149,895,711 (not including Data Networks) capital budget. These offices provide support to the entire Physical Development Division to support the work of staff in administering the Division's 50 programs and services. The centralized staff managed under Physical Development Administration efficiently allocate resources to support fluctuating needs across division departments and drive operational excellence throughout the division.

#### **Parks**

The mission of the Parks Department is to enrich lives by providing high quality recreation and education opportunities in harmony with natural resources preservation and stewardship. The department accomplishes this mission by providing inclusive natural resource-based recreation and outdoor education, plus natural resource stewardship of County parks and greenways.

#### **Fleet Management**

Fleet Management is responsible for planning, monitoring, and developing the operations and personnel responsible for the management of all County fleet assets as well as outside agencies that have agreements for fleet services.

- Maintenance and repairs of 774 active County units with \$31.5 million replacement value
- 5-year \$13.1 million Fleet Capital Equipment Program (Fleet CEP) that covers planning, research, acquisition, setup, and remarketing of all County fleet assets
- Fuel management of 6 fuel islands, facilities generators, 800 MHz radio tower generators, and fuel credit card system and databases
- Regulatory compliance for all fleet related activities including MN Pollution Control Agency, Homeland Security, OSHA, MN State statutes and tax regulations, and vehicle/equipment factory recalls
- Fabrication and repair services for other County departments and outside agencies for non-fleet vehicle or equipment projects

#### **Facilities Management**

The Facilities Management department plans, designs, constructs, and managers County-owned facilities throughout the County. This includes the following:

- Maintenance and repair of County infrastructure including facilities, grounds, parks and greenways
- · Security systems
- Leases and use permits
- Planning and programming for all County facilities, including the five-year Building Capital Improvement Program and Long-Range Facilities Plan
- Design of new facilities and improvements to existing facilities

•

Project management of all facility-related and park improvement projects

#### **Environmental Resources**

The mission of the Environmental Resources Department is to "Protect, preserve and enhance the environment for the health, enjoyment and benefit of current and future generations." The department accomplishes this mission through a combination of regulatory and non-regulatory programs that address groundwater and surface water quality, solid waste management, hazardous waste management, brownfield and contaminated site assessment and redevelopment, land conservation, and the operation and maintenance of a hydro-electric dam located on Lake Byllesby. The Department also assists other departments within the Physical Development Division with water resources engineering, storm water management and land acquisition for parks and greenways; and is a key partner in the County's Environmentally Preferable Purchasing (EPP) program.

The Department enforces the requirements of numerous county ordinances (Ordinance 50 Shoreland and Floodplain Management, Ordinance 110 Solid Waste Management, Ordinance 111 Hazardous Waste Regulation, Ordinance 113 Subsurface Sewage Treatment Systems, Ordinance 114 Well and Water Supply Management and Ordinance 132 Dakota County Storm Drain System) and administers the policies outlined in the Dakota County Solid Waste Master Plan and the Vermillion River Watershed Management Plan (for the Vermillion River Watershed Joint Powers Organization).

#### **Transportation**

The Transportation Department provides safe and efficient multi-modal transportation and survey services that are responsive to the needs of Dakota County. The services include planning, design, right-of-way acquisition, construction, maintenance, operation, and administration of the Dakota County transportation system. The department also coordinates with other County departments and external transportation agencies to maximize safety and efficiency of the overall transportation system.

# **Strategic Plans and Performance Measures**

#### **Dakota County Strategic Plan Goals**

The Strategic Plan goals reflect the Dakota County Board of Commissioners' vision for the County and are meant to guide the work of Dakota County and to provide direction and context for the work of staff. Dakota County has four Strategic Plan goals:

**A Great Place to Live**: Dakota County strives to be a welcoming place where all people are safe, have opportunities to thrive, and enjoy a high lifelong quality of life.

A Healthy Environment with Quality Natural Areas: Dakota County protects and maintains natural resources for the health and enjoyment of current and future residents.

A Successful Place for Business and Jobs: Dakota County fosters business and employment success through modern infrastructure, low taxes, and a prepared, connected workforce.

**Excellence in Public Service**: Dakota County demonstrates sound stewardship of human and financial resources, communicates, and engages with the public, and innovates and collaborates to provide excellent service.

#### **Strategic Plan Progress**

Strategic Plan progress is monitored through three Strategic Plan Performance Measures:

**Attracting and Keeping County Employees**: Measures the percentage of employees retained over two years. This measure has been tracked since 2009.

**County Staff Service Quality**: Since 2008, this measure has been tracked as part of the County's triannual survey.

**County Tax Levy**: Measures the growth in County tax levy compared to household growth and inflation. This measure has been tracked since 2000.

Dakota County also tracks eleven Strategic Plan Indicators and twelve Community Indicators. Historical data for the Strategic Plan Performance Measures, Strategic Plan Indicators, and Community Indicators are available for public viewing on the County website.<sup>3</sup>

#### **Performance of Programs and Services**

For the last nine years, Dakota County collects an annual set of performance measures for each program and service provided by the County. The information is compiled within Dakota County's Program and Service Inventory (PSI). The PSI measures three categories: "How Much," "How Well," and "Is Anyone Better Off." These measures are based on Results-Based Accountability practices, a disciplined way of thinking and taking action that can be used to improve quality of life in communities, cities, counties, states, and nations, as well as to improve the performance of programs.

**How Much:** Measures the effort and quantity of a program.

**How Well:** Measures the effort and the quality of a program.

<sup>3</sup> https://www.co.dakota.mn.us/Government/Analysis/Demographics/

**Is Anyone Better Off:** Measures the effect, the quantity, and the quality of a program.

#### **Program Performance Tied to Strategic Plan Goals**

The Program and Service Inventory (PSI) measurements are tied back to the strategic goal each program represents. 2023 Department Financial Budget Summaries, or Volume II, includes performance measure data for each program in the form of the Program and Service Inventory.

Dakota County is comprised of eight divisions and 37 departments. Those departments oversee 223 separate programs and each program is tied to one of the four strategic goals. The following summary illustrates how each individual program and service performance measure is directly linked to a Dakota County goal.

As part of the annual budget process, progress for the individual program and service measures are reported annually to the County Board

Figure 1 Countywide Programs/Services by Primary Strategic Plan Goal

County Strategic Plan Goal	Number of Programs/Services	FTEs	Budget	Levy
A great place to live	92	1,308.66	1,308.66 \$192,223,399	
A healthy environment with quality natural areas	20	59.18 \$13,561,335		\$1,395,043
A successful place for business and jobs	3	11.51	\$2,491,477	\$581,225
Excellence in public service	108	609.05	\$98,693,788	\$80,710,497

<sup>\*</sup> Estimated Allocation 2023 - Budget, levy, and FTEs data reflect the 2023 budget planning base. Data are current as of 10/19/2023.

A Great Place to Live: The strategic plan goal for 91 programs from 13 departments within seven divisions.

A Healthy Environment with Quality Natural Areas: The strategic plan goal for 20 programs from four departments all within one division.

A Successful Place for Business and Jobs: The strategic plan goal for two programs from two departments and divisions.

**Excellence in Public Service: The** strategic plan goal for 108 programs from 26 departments and all eight divisions.

# **Contributions of Performance Measures Toward Strategic Plan Goals: A Great Place to Live**

The following example illustrates how a performance measure within Community Services contributes toward the strategic plan goal of "A Great Place to Live."

Strategic Plan Goal: A Great Place to Live

Figure 2 Countywide Resources Contributing Toward Goal

	2018	2019	2020	2021	2022	2023
Program s/Servic es	91	96	93	93	91	92
FTEs	1,113.53	1,219.9	1,224.5	1,242.7	1,257.52	1,308.66
Budget	\$148,888,18 7	\$159,205,462	\$168,297,518	\$171,054,600	\$174,068,976	\$192,223,399
Levy	\$74,873,155	\$83,873,557	\$89,306,296	\$90,776,983	\$91,806,398	\$101,384,229

#### **Individual Program Contribution Toward Goal**

**Division:** Community Services

**Department:** Community Corrections

Program: Adult/Jail and Work Service Programs

**Program Description**: Jail and Work Service Programs allow clients to stay in the community where they can maintain treatment, family involvement, and employment while remaining out of jail. These programs include: Electronic Home Monitoring (EHM), Sentencing to Service (STS), Work Release (WR), Community Work Service (CWS), Conditional Release, and Adult Detention Alternatives Initiative (ADAI).

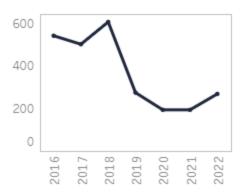
**Program Goal**: Community Corrections coordinates a variety of programs and services designed to hold clients accountable, provide opportunities for positive change, and help restore justice to victims and the community. Diversion programming for adult clients is under the auspices of the Dakota County Attorney's Office.

#### "How Much" Performance Measures

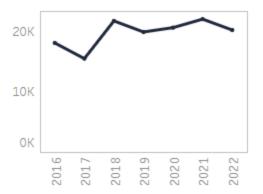
The "How Much" performance measure typically measures the intersection of quantity and effort. In the first chart we see the number of clients served on the pretrial program has been steadily declining until recently. There was a spike in 2018, but it appears that datapoint was an outlier. The second chart shows the number of post sentencing electronic monitoring days served, which despite a dip in 2017 and a spike in 2018, appears to be leveling off. The third measure identifies the number of new Sentencing To Serve (STS) clients which has dropped steadily and consistently until 2020, and recently seen a small uptick. These numbers are tracked and measured to compare overall numbers to previous years. Declining numbers do not necessarily mean that the program is doing worse, in fact declining numbers can mean that other areas upstream have improved necessitating fewer clients and fewer days served.



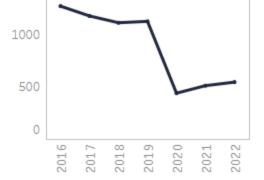
Number of clients served on the Pretrial Program



Number of Post Sentence Electronic Monitoring days served



Number of new STS clients

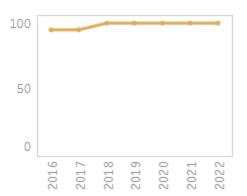


#### "How Well" Performance Measures

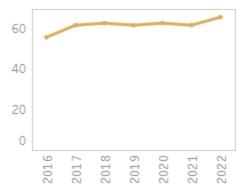
"How Well" measures the effort put in by the program staff and the quality of the product. The first chart shows an increase in the percent of clients who successfully completed the post sentence electronic monitoring program. The number jumps from 94 percent completed in 2016 and 2017 to an astounding and consistent 99 percent complete from 2018 to present. The second chart shows a jump in the percent of clients who successfully completed the Sentencing to Serve (STS) program from 2016 to 2017. After that point, the Community Corrections department has been able to keep the number at 62 to 63 percent with another jump this year up to 66 percent. These first two measures show continued growth and improvement in the department and of the program specifically. The third chart shows a decline in the percent of clients who successfully completed the pretrial program. Despite there being a small uptick from 2018 to 2019, there was a 33 point drop off from 2019 to 2020. It is unclear at this time what precipitated this.

#### How Well

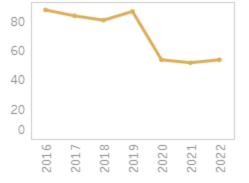
Percent of post sentence electronic monitoring clients successfully completed the program



Percent of clients that successfully completed the STS Program



Percent of clients that successfully completed the Pretrial Program



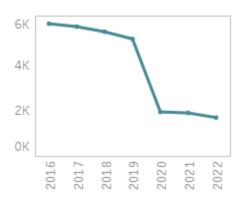
#### "Is Anyone Better Off" Performance Measures

The "Is Anyone Better Off" performance measure illustrates the quantity and the quality of the effect on the program. The first chart shows the number of jail bed days that were saved with Sentencing To Serve (STS) as an option instead of jail, and the number has steadily declined from 5,800 in 2016 to 5,200 in 2019, when there was a large drop off into 2020 where the number continues to fall under 2,000. It is likely that the 2020 number is related to the COVID-19 pandemic and decline in the use of jail beds as an option for clients. The second chart shows the value of the service hours provided to the community from STS clients. Non-profit organizations benefit from the community work service hours provided by the clients, and the clients help repair the harm to the community by giving back their time and effort. The value of worth was steady and consistent from 2016 to 2019. The large drop off in 2020 can again likely be attributed to fewer

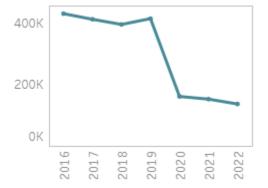
volunteer opportunities in the community due to COVID-19 and people taking COVID-19 precautions.



Number of jail bed days that were saved with STS in lieu of jail



Value in dollars of worth of service STS clients provided to the community



As previously mentioned, Dakota County has four strategic plan goals. The information in this section illustrates how a program or service within Community Services contributes toward the strategic plan goal of "A Great Place to Live."

The Community Corrections department provides eleven programs, one of which is the Adult Jail and Work Service Programs, which allows clients to stay in the community where they can maintain treatment, family involvement, and employment while remaining out of jail. This is just one of the 92 specific programs and services that contribute to "A Great Place to Live" throughout Dakota County. Each of those programs and services collects data using the same Results-Based Accountability framework of "How Much," "How Well," and "Is Anyone Better Off."

# Contributions of Performance Measures Toward Strategic Plan Goals: A Healthy Environment with Quality Natural Areas

The following example illustrates how a performance measure within Physical Development contributes toward the strategic plan goal of "A Healthy Environment with Quality Natural Areas."

Strategic Plan Goal: A Healthy Environment with Quality Natural Areas

Figure 3 Countywide Programs/Services by Primary Strategic Plan Goal

	2018	2019	2020	2021	2022	2023
Programs/Servi ces	20	20	20	19	20	20
FTEs	57.12	61.6	59.3	53.2	55.89	59.18
Budget	\$13,617,3 87	\$14,321,0 11	15,852,0 32	13,054,2 79	\$13,577,1 49	\$13,561,3 35
Levy	\$4,182,87 0	\$4,374,64 1	\$4,147,8 32	\$1,544,6 94	\$1,613,03 5	\$1,395,04 3

#### **Individual Program Contribution Toward Goal**

**Division:** Physical Development

**Department:** Environmental Resources **Program:** Hazardous Waste Management

**Program Description**: Develop and provide education and collection services for Household Hazardous Waste (HHW), Business Hazardous Waste, Pharmaceuticals, and other problem materials. Things that are classified by the Environmental Protection Agency (EPA) as hazardous waste have the potential to cause serious harm to people, animals, and the environment. Hazardous waste can cause fires and explosions, burn skin and eyes, and/or be toxic/poisonous.

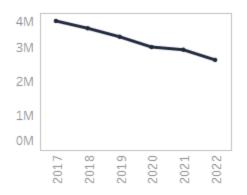
**Program Goal**: Protect the environment and public health by ensuring the proper recycling, reuse, or disposal of household hazardous wastes.

#### "How Much" Performance Measures

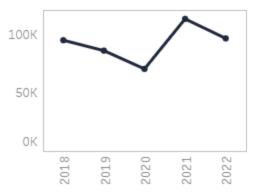
The "How Much" performance measure typically measures the place where quantity and effort meet. In the first chart we see the number of pounds of household hazardous waste that was managed by Dakota County. The number is steadily declining year over year, sometimes by as much as 300,000 lbs. per year. The second chart shows the number of pounds of very small quantity generator waste managed by the County. This chart shows three straight years of steady decline followed by a spike in 2021. The most recent number shows the line declining in the most recent year, but it is too early to be able to tell if this is a new downward trend or if we will see another spike.

#### How Much

Lbs of household hazardous waste managed



Lbs of Very Small Quantity Generator (VSQG) waste managed

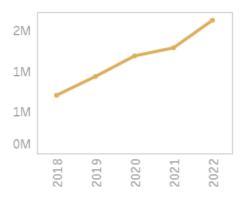


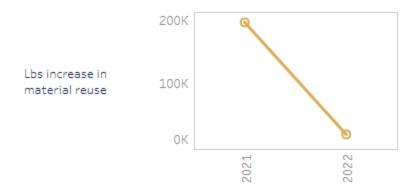
#### "How Well" Performance Measures

The "How Well" measures the effort from program staff and the quality level of the product. The first "How Well" chart shows inverse of the first "How Much" chart; it shows how many pounds Dakota County has reduced the Household Hazardous Waste since 2016. The steady increase in amount reduced aligns perfectly with the amount of Household Hazardous Waste Dakota County has reduced. The second chart, while only showing two data points so far, tells a fascinating story too. The amount of hazardous material that has been reused fell by 172,000 lbs. from 2021 to 2022. There are not enough data to make an assessment yet, but the data available in the coming years will be fascinating.

#### How Well

Ib. reduction in Household Hazardous Waste Managed compared to 2016 baseline year



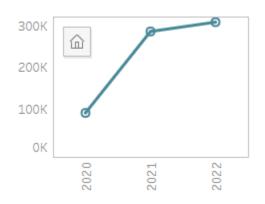


#### "Is Anyone Better Off" Performance Measures

The "Is Anyone Better Off" performance measure illustrates the quantity and the quality of the effect on the program. This chart, while only having three data points, is still rather interesting. It shows the pounds of material being reused though the Reuse Area at the Recycle Zone increasing by near 200,000 from 2020 to 2021, and 20,000 from 2021 to 2022. This is a great start and certainly the direction we want the chart to go, but we should off on drawing too many conclusions until more data is gathered.

#### **Better Off**

Lbs of material reused through the Reuse Area at the Recycling Zone (RZ)



As previously mentioned, Dakota County has four strategic plan goals. The information in this section illustrates how a program or service within Physical Development contributes toward the strategic plan goal of "A Healthy Environment with Quality Natural Areas."

The Environmental Resources department provides 15 programs, one of which Hazardous Waste Management, which develops and provides education and collection services for Household Hazardous Waste, Business Hazardous Waste, Pharmaceuticals, and other problem materials. This is just one of the 20 specific programs and services that contribute to "A Healthy Environment with Quality Natural Areas" throughout Dakota County. Each of those programs and services collects data using the same results-based accountability framework of "How Much," "How Well," and "Is Anyone Better Off."

# Contributions of Performance Measures Toward Strategic Plan Goals: A Successful Place for Business and Jobs

The following example illustrates how a performance measure within Community Services contributes toward the strategic plan goal of "A successful place for business and jobs."

# **Strategic Plan Goal:** A successful place for business and jobs

Figure 4 Resources Countywide Contributing Toward Goal

	2018	2019	2020	2021	2022	2023
Programs/Servic es	3	3	3	2	2	3
FTEs	9.71	13.8	7.9	7.3	7.31	11.51
Budget	\$1,903,10 2	\$2,715,79 8	\$2,027,51 8	\$1,997,30 7	\$2,037,76 9	\$2,491,47 7
Levy	\$506,014	\$192,863	(\$567,690 )	(\$112,152 )	(\$86,743)	\$581,225

#### **Individual Program Contribution Toward Goal**

**Division:** Community Services

**Department:** Employment and Economic Assistance **Program:** CareerForce Center Resource Rooms

**Program Description**: Resource Rooms serve as a business office for job seekers and employers and offer knowledgeable staff to assist the job seeker at every step of the job search. It is an office, library, and classroom all in one place, free of charge and with no appointment necessary. The Dakota-Scott Workforce Development area has three WorkForce Centers with locations in Shakopee, West St. Paul, and Burnsville

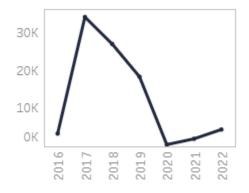
**Program Goal**: Job seekers get jobs and employers find employees.

#### "How Much" Performance Measures

The "How Much" performance measure typically measures the intersection of quantity and effort. In the first chart we see the number of clients served in the Dakota County CareerForce Center Rooms at three locations: Burnsville, West St. Paul, and Shakopee. The most striking feature of this graph seems to be the spike from 2016 to 2017 followed by a continuous decline through 2020 and two subsequent years of steady increases. The reason for this perceived decline in the following charts is due to the fact that class evaluations were not gathered the past two years. This was due to hosting variabilities with online and in person courses.

#### How Much

Number served in all three locations (West St. Paul, Burnsville, and Shakopee)

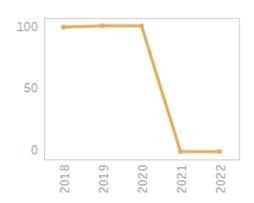


#### "How Well" Performance Measures

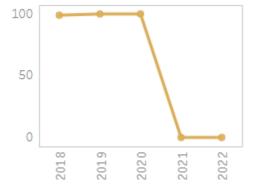
The "How Well" measures the effort put in by the program staff and the quality of the product. Both charts show a steady level of responses from class participants, followed by a steep and significant drop off. The first chart shows a one percent increase (from 98% to 99%) for the first three years of those who said the information in the workshop classes was presented clearly and then a drop to zero. The second chart shows a one percent increase from 99% to 100% during the first three years for those who said the instructor was knowledgeable, and then program evaluations were not gathered due to hosting variabilities.

#### How Well

Percentage of responses to Workshop Class Evaluations: The information was presented clearly



Percentage of responses to Workshop Class Evaluations: The instructor was knowledgeable



#### "Is Anyone Better Off" Performance Measures

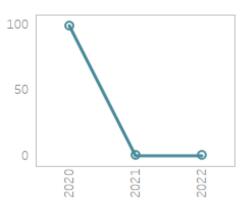
"Is Anyone Better Off" performance measures illustrate the quantity and the quality of the effect on the program. The data states there was a 98 percent response rate for survey after the workshop in 2020, but the number dropped to zero in 2021 and 2022.

As previously mentioned, Dakota County has four strategic plan goals. The information in this section illustrates how a program or service within Community Services contributes toward the strategic plan goal of "A Successful Place for Business and Jobs."

The Employment and Economic Assistance department provides twenty-two programs, one of which is the CareerForce Center Resource Rooms program, which provides space and resources for job seekers and employers. This is one of the two specific programs and services that contribute to "A Successful Place for Business and Jobs" throughout Dakota County. Each of those programs and services collects data using the same results-based accountability framework of "How Much," "How Well," and "Is Anyone Better Off."

#### Better Off

Percentage of responses to Workshop Class Evaluations: The information provided in the workshop was relevant to my job search



# Contributions of Performance Measures Toward Strategic Plan Goals: Excellence in Public Service

The following example illustrates how a performance measure within the County Sheriff's Office contributes toward the strategic plan goal of "Excellence in Public Service."

Strategic Plan Goal: Excellence in Public Service

Figure 5 Resources Countywide Contributing Toward Goal

	2018	2019	2020	2021	2022	2023
Programs/Servi ces	111	107	107	110	111	108
FTEs	685.18	598.5	598.1	605.3	601.67	609.05
Budget	\$86,983,2 22	\$83,944,3 58	\$88,529,5 89	\$87,882,1 66	\$88,314,2 99	\$98,693,7 88
Levy	\$71,008,8 11	\$68,542,5 19	\$73,323,9 01	\$71,036,6 59	\$73,036,6 59	\$80,710,4 97

#### **Individual Program Contribution Toward Goal**

**Division:** County Administration **Department:** Communications

Program: Social Media

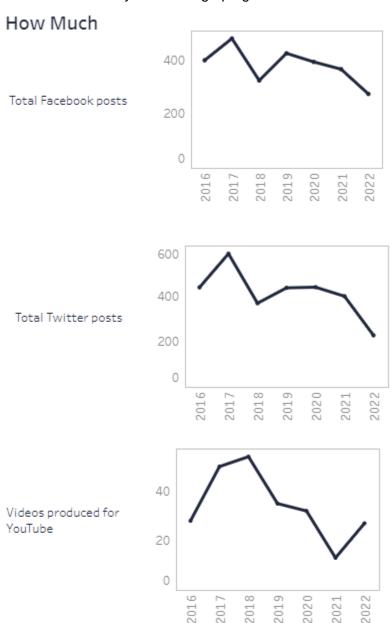
**Program Description**: Promotes the work and value of Dakota County government. Allows for better visibility with residents and the media. Provides greater transparency about Dakota County government.

**Program Goal**: Transparency and increased awareness of the value County government adds to residents' daily lives.

#### "How Much" Performance Measures

The "How Much" performance measure typically measures the intersection of quantity and effort. These charts compiled from the Communications Office shows how many Facebook posts, X posts (formerly known as Twitter), and YouTube videos were produced over the last seven years.

Each tends to show some mild fluctuation followed by drop in recent years, with the exception of YouTube which may be trending up again.

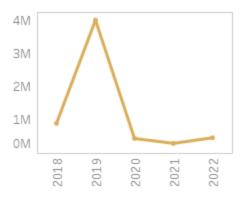


#### "How Well" Performance Measures

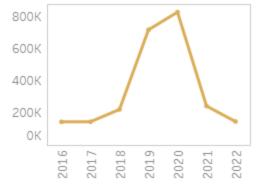
The "How Well" measures the effort put in by the program staff and the quality of the product. These charts show the number of views for each of the three aforementioned social media platforms. When seen in connection with the number of posts produced, there appears to be a correlation between views and posts, with 2019 Facebook views being an outlier in this respect. "Views" in a social media context refers to the total number of people reached, or the total number of people who saw they post.

#### How Well

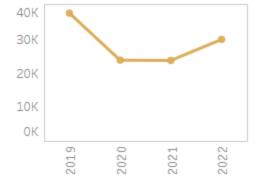
Total people reached on Facebook



Twitter impressions



Number of views on Dakota County YouTube channel

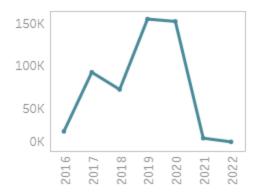


## "Is Anyone Better Off" Performance Measures

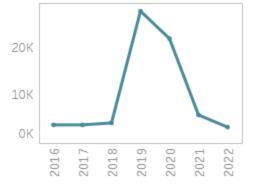
"Is Anyone Better Off" performance measures illustrate the quantity and the quality of the effect on the program. As seen in the charts below, the total number of engagements for Facebook and Twitter again seem to correlate to the number of total posts and the number of people reached. Engagement, in this context, is defined as the number of clicks, comments, likes, and shares of a given post. In other words, the number of times a person engaged with the social media post.

#### **Better Off**

Facebook engagements



Twitter engagements



As previously mentioned, Dakota County has four strategic plan goals. The information in this section illustrates how a program or service within Communications contributes toward the strategic plan goal of "Excellence in Public Service."

The Communications department provides eight programs, one of which is social media which provides information, news, and updates about the County to the public at large. This is one of the 108 specific programs and services that contribute to "Excellence in Public Service" throughout Dakota County. Each of those programs and services collects data using the same results-based accountability framework of "How Much," "How Well," and "Is Anyone Better Off."

# FINANCIAL POLICIES AND GUIDELINES

The purpose of this section is to provide an understanding of the following:

- Financial philosophy that guides Dakota County's financial operation
- Long-range financial policies
- Fund balance management plan and practices
- Debt Administration
- Investment Policy
- Budget Compliance Policy

### **Financial Philosophy**

The basic principles that drive the development of financial policies and guidelines for Dakota County are to:

- Maintain a clear definition of accountability and spending authority
- Maintain a long-term financial approach for responding to both current and future issues Examples of this approach include multi-year outlooks for budget planning as well as balancing the budgeting of tenuous state revenues between the operating and capital budgets. Additionally, as a matter of practice, the county begins budgeting for the operating costs of capital at the time major projects are approved to begin, ensuring resources are in place when the project is complete.
- Maintain appropriate levels of fund balance by:
  - utilizing fund balance for time-limited projects or services
  - o fully funding all plans and obligations
  - o enhancing funding for building projects

### **Long-Range Financial Policies**

Dakota County has a number of policies and practices that are long-term in scope, but there is no one stated long-range financial policy. For example, the County has a fund balance plan that advocates prudent use of fund balance to promote long-term budget stability. Fund balance is used to smooth the impact of one-time expenditures or revenue shortfalls. Additionally, Dakota County designates a portion of its fund balance for budget stabilization to account for unforeseen disruptions in revenue. Budget planning starting in 2012 has explicitly moved beyond single year budgeting for operations and has considered the longer term environment for revenue as well as likely cost pressures.

Dakota County also engages in long-term facilities planning. The Facilities Management Department, in cooperation with other County departments has created a Long Range Facilities Plan. This plan was last updated in 2017 and looks at the County's facilities needs for the next fifteen years. The Long Range Facilities Plan is a planning document only. However, capital costs of future projects are quantified to allow for fiscal planning. In addition to the capital costs, the cost of operating these facilities is considered. Dakota County has a practice of building up operating funds when new facilities are planned to open. This longer-term planning for operating costs allows for a gradual increase in the amount of funding necessary to staff and run the facilities without causing an unusually high increase in property taxes in the years in which the facilities open.

In terms of long range financial planning, Dakota County utilizes a long-term approach to strategic planning and goal setting. For budget planning the County compiles a 5 year projection by applying an estimated inflation rate and making assumptions about future FTE growth.

### Fund Balance Management

### **Background**

When reviewing fund balance, it is important to understand how it is built and used. Dakota County's fund balance management practices have grown and evolved significantly over time. In the 1980's, planned sources and uses of fund balance were very limited. Throughout the 1990's, these practices became much better defined and evolved into the current practices evident in the 2024 budget. Our practices and policies help to assure an appropriate level of fund balance and

Page | 109

allow for the planned use of fund balance for defined purposes, including property tax relief and service and building improvements. As we face a more challenging economic environment, our fund balance practices will again warrant review as we manage risks and continue our transition to a future of lower revenue.

Our financial strengths are affirmed by the current bond ratings by both Moody's and Standard & Poor's indicating Dakota County's strong capacity to meet its financial obligations. The County's strong financial condition was recognized by the AAA bond rating by Standard and Poor's and Aaa bond rating by Moody's.

#### **Current Bond Ratings**

Moody's Municipal: Aaa

Standard & Poor's: AAA

The County plans to be able to maintain long-term appropriate fund balance amounts. It is our desire to maintain an appropriate fund balance level, which allows the County sufficient lead time and resources to respond to budget deficits arising from revenue losses or expenditure increases.

The proper amount of fund balance and budget surplus is a very difficult issue. We believe the proper amount of fund balance varies for every county. Our belief is supported by there being no widely accepted guidelines for proper fund balance amounts. We also believe that each county's fund balance needs vary from year-to-year. Dakota County's fund balance needs increase when planning for major capital expenditures or when we fear declining revenue. Nevertheless, Dakota County does not plan to utilize fund balance for on-going expenditures, but rather for one-time items such as capital purchases or improvements. The major issue related to fund balance is not the amount but rather that we understand our financial condition, have a solid financial plan, and review our plan on a regular basis.

### **Dakota County's Fund Balance Plan**

Fund Balance Plan	
Components of Fund	Demonstration of Achievement of Plan
Balance Plan	Demonstration of Achievement of Plan
	Cash flow requirements fully funded
Maintain and possibly	•IBNR fully funded
grow fund balance to	Compensated absences increases fully
meet obligations	covered (annual transfer to Internal Service
	Fund)
Maintain flexibility to	Contingency funds
cover unforseen	•Losses in external funding

#### **Explanation of Fund Balance Plan Components**

**Maintain and possibly grow fund balance to meet obligations.** Dakota County currently has fund balance fully sufficient to cover all cash flow requirements and incurred but not recognized (IBNR) items.

Maintain flexibility to cover unforeseen costs. Dakota County manages its fund balance to ensure that unforeseen expenditure increases or revenue losses can be covered in the short-term, thereby allowing the County Board and management sufficient lead time to respond to the financial situation. An unforeseen and untimely loss of revenue occurred at the end of 2008, when the Governor "unallotted" state aids to cities and counties on December 24<sup>th</sup>, just days before the close of the fiscal year (a state law allows the Governor to reduce state payments when in a state budget shortfall). This resulted in a loss of revenue of \$2.3 million. The County's fund balance was necessary in this case, as there was no way to reduce expenses by this amount in that short of time period.

### **Debt Administration Policy**

Dakota County has established debt administration guidelines. While the guidelines have not been formally adopted as a policy by the Board, they nevertheless provide guidance for debt administration. The purposes of the guidelines are to: maintain a high credit standing, preserve debt capacity for future capital needs, acquire capital at the lowest-possible borrowing cost and administer obligations in an efficient manner. Several key policy issues form the framework for the County's debt procedures. A listing of the key issues follows:

- Competitive and open bonding processes will be the standard.
- Communications with the investor and the national bond rating communities will be given high priority.
- Complete and full disclosure of all financial and economic operations will be met through the timely distribution of information.
- Compliance with the terms, conditions, and covenants of all outstanding bond or lease transactions will be monitored.
- Complex financial transactions requiring county limited or unlimited may be publicly sold through negotiation with a syndicate of investment banks with proper oversight.
- Determination of type and level of security of debt should be made based upon: direct and indirect beneficiaries of the project, time pattern of the stream and the project's useful life, and ability of a project to fund itself through use fees.

- Refunding and advance refunding opportunities will be monitored and the target level of a minimum of four percent Net Present Value debt service savings.
- General obligation bond proceeds will not be employed to fund general operation of the County.

The County policy on debt administration also addresses several guidelines to promote balance. The guidelines outline a variety of factors to consider when issuing debt is presented as a funding option. Samples of the guidelines are listed below:

- Debt service for general obligation (GO) property tax-supported debt and capital leases will not exceed seven percent (7%) of general fund and special revenue expenditures.
- Direct GO debt and capital leases will not exceed 0.65% of indicated Market Value of taxable property.
- Direct GO debt and capital leases will not exceed \$300 per capita.
- Direct GO property tax-supported debt and capital leases will not exceed two percent (2%) of aggregate household income.
- The minimum debt capacity to be preserved for future projects and contingencies will be seventy percent (70%).
- Average life of county GO property tax-supported bonds should not exceed 10 years.
- Variable rate debt will not make up more than twenty percent (20%) of the combined debt portfolio of the County.

### **Investment Policy**

While funds are in the custody of the County, the funds shall be invested prudently and in accordance with Minn. Stat. § 118A to assure the preservation of principal, provide needed liquidity for daily cash requirements, and provide an acceptable rate of return.

The portfolio is established to preserve financial assets for future operating and capital expenses. The portfolio will be actively invested to achieve growth of capital through appreciation of securities held and through the accumulation and reinvestment of interest income.

The Dakota County Finance Director is the fiduciary agent of the Portfolio. The responsibility for conducting investment transactions involving public funds of the County reside with the Cash Management Unit of the Finance Department under the direction of the Finance Director. In the management and investment of the Portfolio, an employee must act in accordance with the standards of the prudent person rule. All transactions shall be made in good faith with the degree of judgment and care, under the circumstances, that a person of prudence, discretion, and intelligence would exercise in the management of their own affairs.

Employees involved in the investment process shall refrain from personal business activity that could conflict with proper execution and management of the investment program or that could impair their ability to make impartial decisions. Employees shall disclose any material direct interests in financial institutions with which the County conducts business. They shall further disclose any personal financial and investment positions that could be related to the performance of the investment portfolio. Related party disclosures will be made during the annual audit for related party transactions. Employees acting in accordance with written procedures associated with this Investment Policy and exercising due diligence shall be relieved of personal liability in managing the portfolio.

The objectives for investing the Portfolio shall be, in order of priority:

- 1. Legality. Investments will be made in accordance with Minn. Stat. § 118A governing the investment of public funds, and in conformance with the County's Investment Policy. Prior to completing an initial transaction with a broker, Dakota County shall obtain a fully executed "Notification to Broker and Certification by Broker" form, and annually thereafter as applicable.
- Safety of Principal. Investments shall be made in a manner that seeks to ensure the
  preservation of principal in the overall portfolio whether from security defaults or fluctuations
  in market value, and to mitigate market risks. The County recognizes that occasional
  measured losses are inevitable and should be considered as part of the context of the entire
  portfolio.
  - a. Credit Risk The risk of loss due to the failure of the security issuer or backer will be minimized by:
    - i. Pre-screening and authorizing financial institutions, broker or dealers, contractual investment managers, and intermediaries with which Dakota County will do business.
    - ii. Diversifying the portfolio through a variety of approved securities, maturities, and issuers.
    - iii. Requiring safekeeping, insurance and collateral to ensure return of capital.
  - b. Interest Rate Risk The risk that the market value of securities in the portfolio will change due to variability in the markets. Interest rates risk will be managed by:
    - i. Diversifying purchases of securities by staggering or laddering the portfolio so that securities are limited in length by maturity periods, while meeting cash requirements for daily operations.
    - ii. Avoiding undue concentration of assets in any one maturity or market sector by balancing investments between short and long-term periods.
    - iii. Investing operating funds primarily in shorter-term securities, money market mutual funds, or similar investment pools and limiting the average maturity of the portfolio in accordance with this policy.

All investment securities purchased by the County shall be held in safekeeping by a third-party designated institution (the "custodian") as agent for the County. All trades of marketable securities will be executed by delivery vs. payment (DVP) to ensure that securities are deposited in an eligible financial institution, separate from a brokerage firm. Cash, certificates of deposit and other depository accounts shall be collateralized by pledged securities as specified in Minn. Stat. § 118A. Dakota County requires that all pledged collateral be placed in safekeeping at a Federal Reserve Bank or in an account at a trust department of a commercial bank or other financial institution not owned or controlled by the financial institution furnishing the collateral. Custodial and collateral holdings will be monitored cash management staff, at least monthly, for compliance.

3. Liquidity. The liquidity of the portfolio should be sufficient to meet all County cash flow requirements. A reasonable portion of the investments should be liquid, with a secondary or resale market (dynamic liquidity) and maturities should be laddered over time and structured to meet cash flow requirements to the extent possible (static liquidity). Additionally, a liquidity buffer of at least 10% should be maintained. A portion of the portfolio may be placed in money market mutual funds or local government investment pools, which offer same-day liquidity for short-term investments. Securities may be liquidated to meet unanticipated cash requirements or to purchase other investments deemed more attractive in meeting the portfolio objectives.

4. Yield. The investment portfolio shall be designed with the objective of attaining a market rate of return throughout budgetary and economic cycles, taking into account the investment risk constraints and liquidity needs.

Securities shall generally be held until maturity with the following exceptions:

- a. Liquidity needs of the portfolio require that a security be sold
- b. A security swap would improve the quality, yield or duration in the portfolio.
- c. A security with declining credit may be sold early to minimize loss of principal

### **Budget Compliance Policy**

The Board annually adopts a budget, which is the spending and funding plan for the County. The budget is balanced with revenues equaling expenditures. The County Board expects that funds will be spent and earned in compliance with the budget. Budget compliance requires expenditures to be equal or less than and the revenues to equal or exceed the budget amount. A projected budget deficit exists when expenditures estimates exceed authorized spending levels or when projected revenues are lower than budgeted. A projected deficit requires either a plan of action to reduce spending or a budget amendment. A budget amendment might reallocate resources or modify revenue levels to bring each deficit activity back into balance.

The chief purposes of the Budget Compliance Policy (BCP) are to:

- Identify clearly staff's authority to amend the budget;
- Identify clearly where staff is held accountable;
- Provide staff with authority to resolve most projected budget deficits;
- Expect staff to resolve most projected budget deficits.

Budget compliance is measured at budget accountability points. A budget accountability point is the identified level used to evaluate each account group for budget compliance. Budget accountability points are at differing levels. Reasons for differing levels of budget accountability points include: external and internal reporting needs; county policies and practices; and varying levels of desired flexibility.

The BCP identifies the circumstances under which staff may amend the budget without Board action. In most cases, the authority has been granted to the County Manager, who has then designated authority to lower levels. The following authorities have been granted to amend the budget:

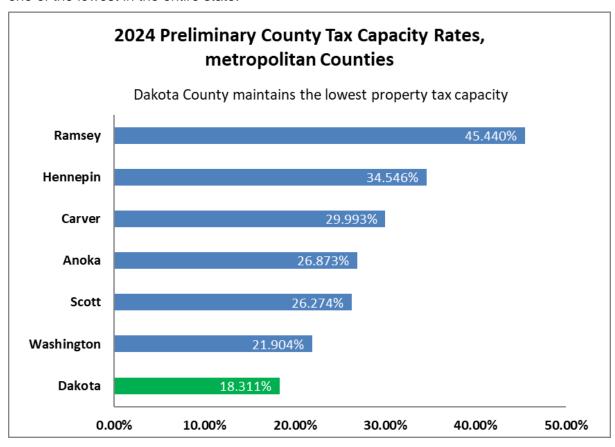
- Transfer spending authority within a program or department;
- Transfer spending authority between or among programs/department within a division;
- Transfer spending authority between or among divisions;
- Reduce spending authority or increase other revenue budgets related to deficits;
- Expand spending authority related to new or increased categorical revenue sources;
- Transfer spending authority below the budget accountability point;
- Make budget corrections or amendments falling under the authority of other policies.

Budget amendments are required as soon as budget deficits are identified. All other budget amendments are required prior to implementing spending changes.

# **APPENDIX**

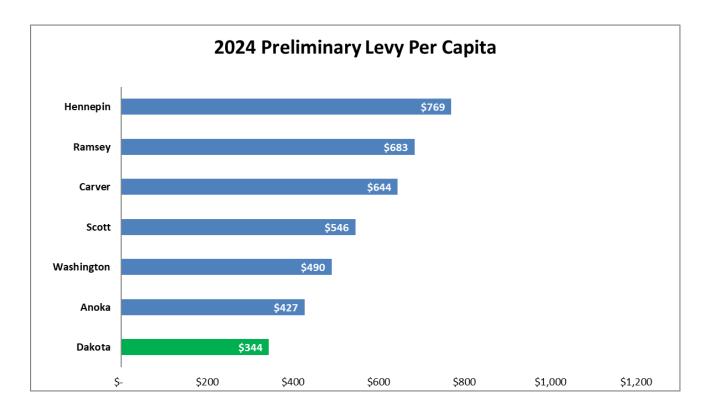
### **Item 1: Metropolitan Counties Property Tax Rates**

Dakota County has the lowest property tax rate of all the seven metropolitan counties, as well as one of the lowest in the entire state.



# **Item 2: Metropolitan Counties Per Capita Property Tax**

Dakota County has the lowest per capita net property tax of the seven metropolitan counties.

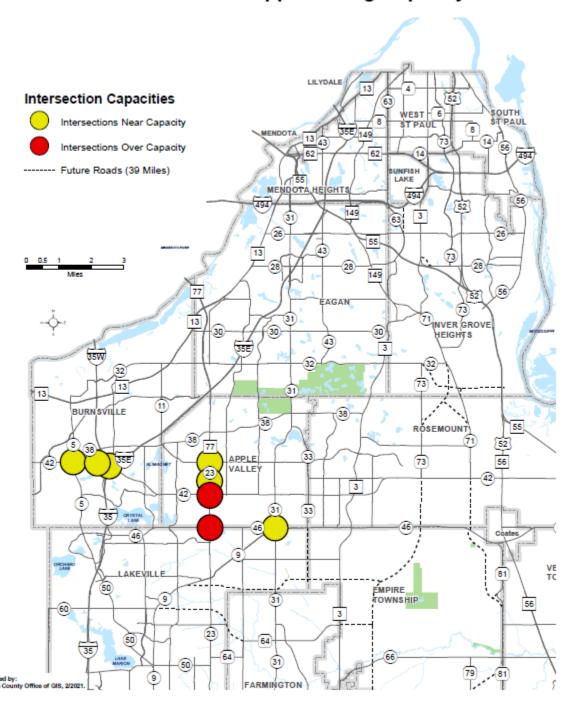


# **Item 3: Dakota County Park System**



# **Item 4: Intersection Capacity Map**

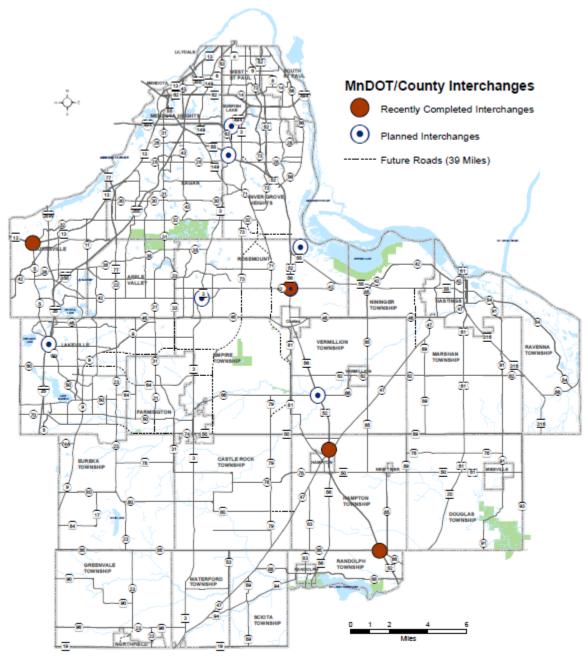
# 2040 Intersections Approaching Capacity



Dakota County 2040 Transportation Plan - Figure 46

# Item 5: Intersections - Interchanges

# 2040 MnDOT and County Highway Intersections-Interchanges



Prepared by:

Dakota County 2040 Transportation Plan - Figure 47

# **Glossary**

In some cases, definitions for common terms are adopted from other government reports.

Accrual Basis	The recording of financial effects on a government of transactions and other events and circumstances that have cash consequences for the government in the periods in which those transactions, events and circumstances occur, rather than only in the periods in which cash is received or paid by the government.
Activity	A specific and distinguishable service performed by one or more organizational components of a government to accomplish a function for which the government is responsible.
Adopted Budget	The County budget for a fiscal year (January to December) as adopted by the County Board of Commissioners.
Advance Refunding	A transaction in which new debt is issued to provide monies to pay interest on old, outstanding debt as it becomes due, and to pay the principal on the old debt either as it matures or at an earlier call date.
Agency Fund	One of four types of fiduciary funds. Agency funds are used to report resources held by the reporting government in a purely custodial capacity (assets equal liabilities).
Allotment	Portion of an annual or biennial budget appropriation allocated to an interim period.
Arbitrage	The reinvestment of the proceeds of tax-exempt securities in materially higher yielding taxable securities (GFOA).
Assessed Valuation	A value established for real property for use as a basis for levying property taxes.
Attorney Forfeiture Special Revenue Fund	To account for the 20 percent of the proceeds from the sale of forfeited property this is distributed to the County Attorney as a supplement to operating monies for prosecutorial purposes.
Audit	An official inspection of the County's accounts. Dakota County's audit is performed on a calendar year by an external organization.
Available Fund Balance	The portion of fund balance not reserved for an existing obligation and could be used to finance appropriations.
Balanced Budget	A budget in which revenues equal expenses with no deficit. Dakota County maintains a balanced budget.
Basic Financial Statements	The minimum combination of financial statements and note disclosures required for fair presentation in conformity with GAAP.
Basis differences	Differences that arise through the employment of a basis of accounting for budgetary purposes that differs from the basis of accounting prescribed by GAAP for a given fund type.
Basis of Accounting	The timing of recognition, that is, when the effects of the transactions or events should be recognized for financial reporting purposes. Basis of accounting is an essential part of measurement focus because a particular timing of recognition is necessary to accomplish a particular measurement focus.

Page | 120

Budget	A comprehensive financial plan of operation for a specified period of time that matches all planned revenues and expenditures.
Budgetary Basis of Accounting	The method used to determine when revenues and expenditures are recognized for budgetary purposes.
Budgetary Guidelines	Recommendation on budgeting issued by the National Advisory Council on State and Local Budgeting (NACSLB). The NACSLB's budgetary guidelines are chiefly of interest to accountants because of the emphasis they place on performance measurement in the context of the budgetary process.
Budgetary Reporting	The requirement to present budget-to-actual comparisons in connection with general purpose external financial reporting. Budgetary reporting is required in connection with the basic financial statements for both the general fund and individual major special revenue funds with legally adopted annual budgets. Budgetary reporting also is required within the comprehensive annual financial report to demonstrate compliance at the legal level of control for all governmental funds with legally adopted annual budgets.
Budget Compliance	The control or management of a government or enterprise in accordance with an approved budget to keep expenditures within the limitations of available appropriations and available revenues.
Budget Compliance Points	The level at which spending in excess of budget and/or collecting revenue less than budget would be in violation of Dakota County's Budget Compliance Policy.
Budget Incentive Policy (BIP)	Dakota County policy whereby departments and divisions are able to receive a portion of their prior years' budget savings to purchase small capital items and supplement funding for short-lived or one-time projects.
Business-type Activities	One of two classes of activities reported in the government-wide financial statements. Business-type activities are financed in whole or in part by fees charged to external parties for goods or services. These activities are usually reported in enterprise funds.
Capital Expenditures	Expenditures resulting in the acquisition of or addition to the government's general fixed assets.
Capital Improvement	Major construction, repair of or addition to building, parks, roads and bridges, and bikeways.
Capital Improvements Budget	The schedule of project expenditures for the acquisition and construction of capital assets for the current fiscal year.
Capital Improvement Program	Five year plan for capital improvement projects.
Capital Projects Fund	Fund type used to account for financial resources to be used for the acquisition or construction of major capital facilities (other than those financed by proprietary funds and trust funds).
Cash Basis of Accounting	Basis of accounting that recognizes transactions or events when related cash amounts are received or disbursed.
Challenges	Anticipated tests to the departments or organization's abilities or resources in achieving stated goals or undertakings.

Class Rates	The percent of market value set by state law that establishes the property's tax capacity subject to the property tax.
Community Services Special Revenue Fund	To account for all costs for human services. Financing comes primarily from an annual property tax levy and intergovernmental revenue from the State and Federal Governments.
Countywide Operations Department	An accounting entity where expenditures and revenues are recorded that impact or benefit all county departments.
Community Indicators	These provide a "snap-shot" of the quality of life in a community or county. They report on crime levels, housing conditions, environmental pollution, child immunization rates, demographic trends, incidents of youth and domestic violence, household wealth, community voting rates, and other aspects of community life.
County Library Special Revenue Fund	To account for the operating cost of the Dakota County Library System. Financing is provided by an annual property tax levy.
County Parks Special Revenue Fund	To account for park acquisition, development, and operating costs. Financing is provided by an annual property tax levy and grants from the Metropolitan Council.
Debt Service Fund	A fund established to account for the accumulation of resources for, and the payment of, general long-term debt principal and interest.
Defeased	Elimination of debt. Dakota County currently has no debt issues.
Deficit	(1) The excess of expenditures over revenues during an accounting period. (2) When actual revenue received is less than budgeted. (3) When actual expenditures are greater than budgeted.
Department	An organizational entity designated by the County Board of Commissioners as a department.
Depreciation	A reduction in the value of an asset with the passage of time, due in particular to wear and tear.
Designated Fund Balance	A portion of an unreserved fund balance that has been identified for a specific purpose. Designations can be either required by state statute or other policy or resolution.
Effectiveness Indicators	Performance indicators that measure how well a particular service accomplishes the intended purpose and that is of direct importance to managers, clients, and the public. It may measure an intermediate outcome (an initial outcome that is expected to lead to the desired end, but is not an "end" in itself, or an end outcome (long-term results that are anticipated or desired.
Efficiency Indicators	Measures that indicate how well resources are being used. It is expressed as a ratio between the amount of input and the amount of output or outcome, and is often described as the cost per unit of output. It may be the cost per library material circulated or the cost per person hired. The input may also be expressed in staff time; such as the number of welfare applications processed per financial worker FTE or the number of inspections completed per assessor per hour.

Enterprise Fund	(1) A fund established to account for operations financed and operated in a manner similar to private business enterprises (e.g., airports, transit systems). In this case the governing body intends that costs (i.e., expenses, including depreciation) of providing goods or services to the general public on a continuing basis be financed or recovered primarily through user fees. (2) A fund established because the governing body has decided that periodic determination of revenues earned, expenses incurred and/or net income is appropriate for capital maintenance, public policy, management control, accountability or other purposes.
Environmental Management Special Revenue Fund	To account for environmental management activities within the county including waste reduction, planning, administration, regulation, and education.
Expenditure	Use of an appropriation to purchase goods and services (including services of employees) necessary to carry out the responsibilities of a department or organization.
Expenditure-driven Grants	Government-mandated or voluntary non-exchange transactions in which expenditure is the prime factor for determining eligibility. Also referred to as reimbursement grants.
Expenditures	Decreases in net financial resources. Expenditures include current operating expenses requiring the present or future use of net current assets, debt service, and capital outlays, and intergovernmental grants, entitlements and shared revenues.
Expenses	Outflows or other using up of assets or incurrence of liabilities (or a combination of both) from delivering or producing goods, rendering services or carrying out other activities that constitute the entity's ongoing major or central operations.
FTE	Full Time Equivalent. A full time employee works 2,088 hours per year. FTE's are calculated by dividing hours worked per year (or planned hours to be worked) by 2,088. For example, an employee working 1,044 hours per year divided by 2,088 equals 0.50 FTE.
Fiduciary Funds	Funds used to report assets held in a trustee or agency capacity for others and which therefore cannot be used to support the government's own programs.
Financial Resources	Resources that are or will become available for spending. Financial resources include cash and resources ordinarily expected to be converted to cash (e.g., receivables, instruments). Financial Resources also may include inventories and prepaid items (because they obviate the need to expend current available financial resources.
Fiscal Year	A 12-month period not necessarily corresponding to a calendar year.
Formula Grants	Government-mandated or voluntary non-exchange transactions involving the provision of resources based upon established criteria (e.g., number of full-time equivalent students) other than the incurrence of qualifying expenditures.
Function	A group of services aimed at accomplishing a defined purpose. Functions may cross-organizational boundaries.
Fund	An independent fiscal accounting entity with a self-balancing set of accounts. Examples are the General Fund, Special Revenue Funds, Capital Projects, Enterprise, and Internal Service Funds. Annual budgets may or may not be adopted for different funds.

Page | 123

Fund Balance	In accounting terms, it is the net fund assets minus fund liabilities. In simple non-accounting terms, ignoring such things as loans, designations, and reserves, fund balance can be considered the beginning fund balance + actual revenues – actual expenditures.
Fund Classifications	One of the three categories (governmental, proprietary, and fiduciary) used to classify fund types.
Fund Type	Any one of seven categories into which all funds are classified in governmental accounting. The seven fund types are: general, special revenue, debt service, capital projects, enterprise, internal service, and trust and agency.
Funded Mandate	Also known as a government-mandated non-exchange transaction. A situation where a government at one level provides resources to a government at another level and requires the recipient to use the resources for a specific purpose (for example, federal programs that state of local governments are mandated to perform).
GAAP	Generally Accepted Accounting Principles, the accounting standards recognized by the County and United States Securities and Exchange Commission.
General Fund	To account for all financial resources not required to be accounted for in another fund.
<b>General Obligation</b>	A security backed by the full and faith and credit of a municipality.
General Revenue	All revenues that are not required under GASB 34 to be reported as program revenues, for example, taxes—even those that are levied for a specific purpose.
GFOA	Government Finance Officer's Association
Goal	A broad statement of the desired outcome for a county, division, department, or program.
Governmental Activities	Activities generally financed through taxes, intergovernmental revenues, and other non-exchange revenues. These activities are usually reported in governmental funds and internal service funds.
Governmental Fund	The County's governmental funds include: general, capital, debt service and special revenue funds.
Homestead and Agricultural Aid (HACA)	A property tax relief program that replaced the former homestead agricultural credit program. HACA is tied to class rate reduction for certain classes of property. HACA is no longer recognized as tax revenue, but rather revenue from the State.
Incurred But Not Reported (IBNR) Claims	Term used in connection with risk financing. Claims for insured events that have occurred but have not yet been reported to the governmental entity, public entity risk pool, insurer, or reinsurer as the date of the financial statements. IBNR claims include (a) known loss events that are expected to be presented later as claims (b) unknown loss events that are expected to become claims, and (c) expected future development on claims already reported.
Indirect Expenses	Expenses that cannot be specifically associated with a given service, program, or department and thus, cannot be clearly associated with a particular functional category.

Input	A resource used to achieve a department goal. Examples include, staff, volunteers, facilities, equipment, and funding. Departments use inputs to support their activities, which are organized as services or programs.
Interfund Transfers	A transfer of moneys between two different funds.
Internal service funds	Proprietary fund type that may be used to report any activity that provides goods or services to other funds, departments, or agencies of the primary government and its component units, or to other governments, on a cost-reimbursement basis.
Intrafund Transfer	A transfer of moneys between departments in the same fund.
Investment Trust Funds	Fiduciary fund type used to report governmental external investment pools in separately issued reports and the external portion of these same pools when reported by the sponsoring government.
Legal Level of Budgetary Control	The level at which a government's management may not reallocated resources without special approval from the legislative body (see Budget Compliance Points).
Local Tax Rate	The rate used to compute most taxes for each parcel of property. Local tax rate is computed by dividing the certified levy (after reduction for fiscal disparities distribution levy, if applicable, and counting disparity reduction aid) by the taxable tax capacity.
Major Fund	Dakota County's major funds include general fund, highway fund, environmental legacy, Dakota County Transportation Sales Tax, special federal revenue and capital projects fund. These funds all meet the criteria set by Governmental Accounting Standards Board.
MFIP	Minnesota Family Investment Program – State welfare-reform program that encourages and promotes employment by supporting families who do not earn enough to support themselves on their wages alone. The program has a 60-month lifetime limit. Federal TANF funds are used to help support this program.
Mission	A concise statement of the fundamental current and future purpose of a county, division, department, or program.
Modified Accrual Basis of Accounting	Basis of accounting according to which (a) revenues are recognized in the accounting period in which they become available and measurable and (b) expenditures are recognized in the accounting period in which the fund liability is incurred, if measurable, except for un-matured interest on general long-term debt and certain similar accrued obligations, which should be recognized when due.
Net County Cost	The difference between budgeted appropriations (expenses) and departmental revenue. The total dollar difference is funded by property tax levy.
Net Interest Cost	Represents the average coupon rate of a bond issue, weighted to reflect the term adjusted for the premium or discount. It does not consider the time value of money, as does the true interest cost (TIC).
Objective	A broad statement of the desired outcome for a county, division, department, or program.
Overlapping Debt	The proportionate share of debt in addition to a community's own direct obligations, such as those by a county or school district in which it is located.

Outcome Claim	A general description of the relationship between what is expected (the outcomes), what means (program or service activities) will be used to achieve the desired outcome, and how it will be known that the outcomes have been achieved (by looking at indicators of effectiveness, efficiency, responsiveness). "If particular activities are completed, "then" what will result?
Outcome Statement	A concrete statement of a specific outcome that contributes to an overall goal.
Output Indicators	These measure the product of activity, the completion of service or program "units." These track internal activity, the amount of work done within an organization, rather than the result, impact, or outcome of that activity. For example, they are the number of interviews completed, the number of brochures distributed, the number of users served, or the number of transactions logged. A program or service's outputs should produce desired outcomes for the program's participants.
Pass-through Grants	Grants and other financial assistance received by a governmental entity to transfer to or spend on behalf of a secondary recipient.
Planning Base	Starting point for budget development. Typically, this is prior-year budgeted expense and updated estimate of revenue.
Process Indicators	A measure of some factor critical to the successful implementation of a program. This kind of data does not fit into any of the other indicator category, but provides crucial management information. For example, they could be staff quality indicators (the percent of certified workers), or the percent of approved staff positions that are filled.
Program	Group activities, operations or organizational units directed to attaining specific purposes or objectives.
Program Aid	State aid program for local governments. This revenue source replaces the former HACA program.
Property Class	The classification assigned to each parcel based on the use of the property. For example, owner occupied residential property is classified as homestead.
Proprietary Funds	Funds that focus on the determination of operating income, changes in net assets (of cost recovery), financial position, and cash flows. There are two different types of proprietary funds: enterprise funds and internal service funds.
Recommended Budget	The County budget for a fiscal year as proposed by the County Manager to the County Board of Commissioners, based on department requests.
Refunding	The issuance of new debt whose proceeds are used to repay previously issued debt. The proceeds may be used immediately for this purpose (a current refunding), or they may be placed with an escrow agent and invested until they are used to pay principal and interest on the old debt at a future time (an advance refunding).
Regional Rail Authority Special Revenue Fund	To account for revenues and expenditures of the Regional Rail Authority established by the Dakota County Board of Commissioners to plan and develop light rail transit within the County.
Reimbursement Grant	A grant for which a potential recipient must first incur qualifying expenditures to be eligible. Reimbursement grants are also referred to as <i>expenditure-driven grants</i> .
Reserved Fund Balance	The portion of a governmental fund's net assets that is not available for appropriation.

Responsiveness Indicators	These measure the customer's evaluation of a product or service. It captures the customer's level of satisfaction with the timelines, accuracy, or convenience of a service (in terms of its location, hours of operation, and staff availability). Customers may also provide valuable feedback regarding staff pleasantness, friendliness, and flexibility in adapting to and meeting client needs. Departments are being responsive when they use customer feedback from surveys, focus groups, feedback cards, or other sources to change and improve service or program activities.
Retained Earnings	For Dakota County this is excess revenue over expenditures or fund balance.
Revenue	Income from taxes, fees, and other charges, Federal or State government, excluding interfund transfers, fund balance, or debt issuance proceeds.
Road and Bridge Special Revenue Fund	To account for all costs for maintenance and construction of streets and highways. Financing comes primarily from an annual property tax levy and intergovernmental revenue from local, State and Federal Governments. Also known as <i>Transportation Fund</i> .
Same Price Per Citizen	A term Dakota County uses to refer to the practice of charging taxes at the same rate as population growth plus inflation.
Service/Program	Departments provide an array of programs and services - basic units or functions of activity organized for management or cost accountability purposes. These activities are what a department does with its inputs to fulfill its mission. Activities result in outputs.
Special Revenue Fund	A fund used to account for the proceeds of specific revenue sources (other than expendable trusts or major capital projects) that are legally restricted to expenditure for specified purposes. GAAP only requires the use of special revenue funds when legally mandated.
Strategies	Proposed continuation or modification of organizational activities and/or structures that will serve or appear to serve an important function in improving outcomes.
TANF	Temporary Assistance for Needy Families – Federal formula grant program to States, Territories, or Tribes to assist needy families with children so that children can be cared for in their own homes; to reduce dependency by promoting job preparation, work, and marriage; to reduce and prevent out-of-wedlock pregnancies; and to encourage the formation and maintenance of two-parent families.
Tax Capacity	The valuation of property based on market value and statutory class rates. The property tax for each parcel is based on its tax capacity.
True Interest Cost	A method of calculating interest cost while taking into account the time value of money.
Undesignated Unreserved Fund Balance	Available expendable financial resources in a governmental fund that are not the object of tentative managements (i.e., designations).
Use of Fund Balance	The amount of fund balance needed to fund current or budgeted expenditures.
Vision	A statement of an ideal future for an organization, or geographic location.
Wheelage Tax	A per vehicle fee of \$5 assessed by Dakota County at the time of license plate

# **INDEX**

2023 – 2027 Parks CIP61	Evaluation of Project Needs	
2023 Adopted Budget Overview7, 28	Expenditures	42
2023 Dakota County Budget Summary by	Expenditures & Revenues by Major Accou	unt
Department37	Groups	
2023-2027 Parks CIP Summaries63	Explanation of Fund Balance Plan Compo	
Anticipated Operational Costs Associated with	· · · · · · · · · · · · · · · · · · ·	
CIP Projects	Federal Revenues	
<b>APPENDIX</b> 115	Final Budget Adoption	_
Assigned49	Financial Philosophy	
Basis of Budgeting (Accounting Perspective)43	FINANCIAL POLICIES AND GUIDELINE	
Budget at a Glance20	Fund Balance	
Budget Compliance Policy42, 114	Fund Balance Changes	
Budget Development Process40	Fund Balance History and Projection	
Budget Highlights21	Fund Balance Management	
Budget Highlights by Department38	Fund Types	
Budget Incentive Program Expenditures33	Funding Sources	
BUDGET SUMMARY18	Funding Strategies	
Building Capital Improvement Projects71	Future Bonding	
• , ,	GLOSSARY	
Building CIP Financial Summaries*73		
Byllesby Dam Capital Improvement Projects76	Governmental Fund Type	
Capital Expenditures32	Greenways & Regional Trails	
CAPITAL IMPROVEMENT PROGRAM	Highlighted Highway Projects	66
Capital Improvement Program & Debt Service 26	Highlights of the 2023 Buildings Capital Bu	-
Challenges Facing the County21	and 2023-2027 Capital Improvement Pr	
Changes to the Planning Base42		
CIP Budget Process57	Impact on Operating Budget	58
Citizen Advisory Committees and Commissions	Investment Policy	
16	Item 1: Metropolitan Counties Property Ta	
Client Services & Materials Expenditures32	Rates	
Committed49	Item 2: Metropolitan Counties Per Capita	
Committees of the Whole15	Property Tax	
Completed CIP Projects58	Item 3: Dakota County Park System	
Computation of Legal Debt Margin55	Item 4: Intersection Capacity Map	118
County Goals & Objectives19	Item 5: Intersection - Interchanges Map	119
Countywide, Elected Officials14	Land Use	10
Dakota County Board of Commissioners14	Licenses, Fines & Charges	34
Dakota County Facts9	Location and History	10
Dakota County Organizational Structure17	Long-Range Financial Policies	109
Dakota County Structure13	Long-Term Liabilities - Bonds Payable	
Dakota County's Fund Balance Plan111	Maintaining Fiscal Health	
Data Networks Capital Improvement Projects .77	Major Funds	
<b>DEBT</b> 54	Nonspendable	
Debt Administration Policy111	Office Support	
Debt Expenditures Ratio56	Operations	
Debt Management54	ORGANIZATION OF REPORT	
Demographic Trends10	Organization Structure	
Department/County Support32	Other Fund Types	
Economic Trends12	Other Intergovernmental Revenues	
Employee Benefits31	Other Revenues	
Environmental Resources CIP73	Park System Plan	
/0		

Parks60	Schedule for Bond Retirement	56
Parks Capital Improvement Projects61	State Revenues	35
Plan Goals & Programming Strategies64	Strategies to Accomplish the 2024 – 2028	3 Parks
Planning Base Development42	CIP	61
Property Tax34	Summary	33, 36
Property Tax Levy Practice23	Summary of Bonds Payable	55
Proposed Investments for the 2024-2028 Capital	Summary of Expenditures	25
Improvement Program67	Summary of Fund Balance Changes – Ma	ajor
Proprietary Fund Type45	Funds	49
Providing services for all residents21	Summary of Revenue	27
Public Employment Retirement Association31	Total Expenditures	30
Ratio of Net Bonded Debt to Tax Capacity54	Total Revenue	
Regional Rail Authority's CIP80	Transportation Capital Improvement Proje	ects . 64
Reserved and Designated Fund Balance48	Transportation Plan Vision	64
Restricted48	Transportation Sales & Use Tax CIP	75
Revenue42	Travel & Training Expenditures	32
Salaries and Wages31	Unassigned	49