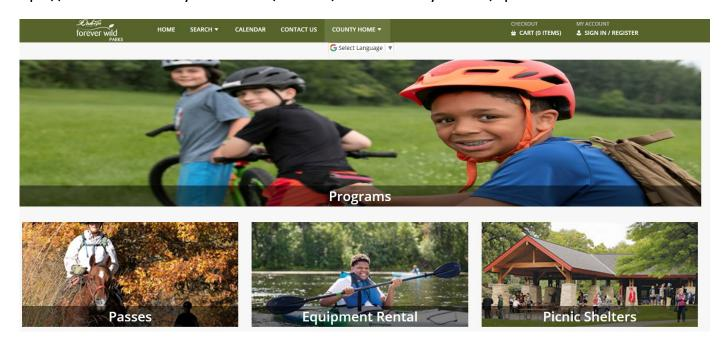
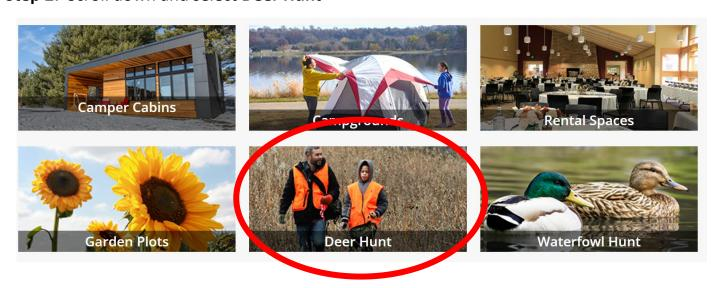
How to Register for the Deer Hunt Lottery

Step 1: Go to the Dakota County Parks reservation site <u>HERE.</u>

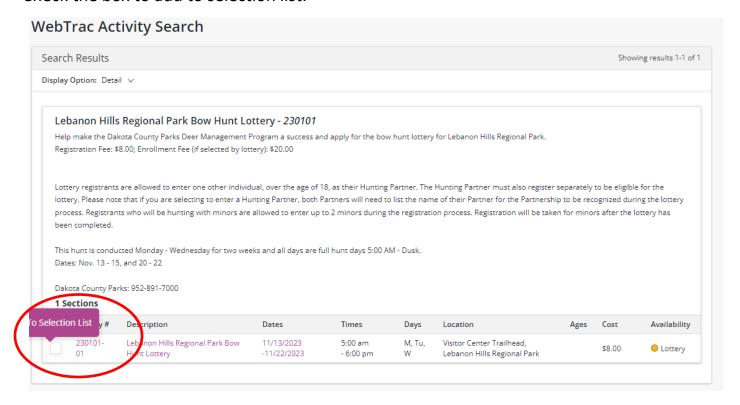
https://web2.vermontsystems.com/wbwsc/mndakotactywt.wsc/splash.html



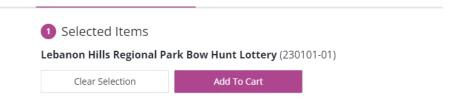
Step 2: Scroll down and select Deer Hunt



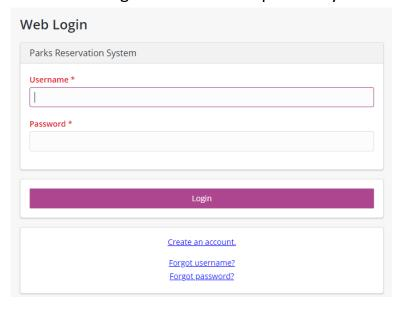
Step 3: Find the lottery you want to enroll in and select the description box to expand. Check the box to add to selection list.



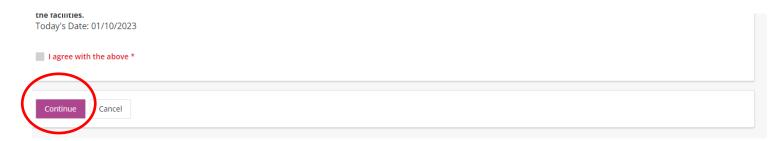
Step 4: Review selection list then select Add to Cart



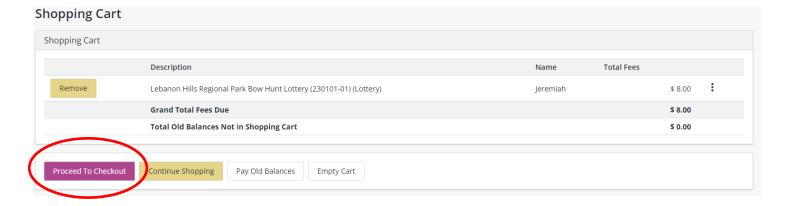
Step 5: Log in to your account. If you have received preference points in a past deer hunt lottery, make sure you use the same login information as previous years.



Step 6: Answer any questions. Read and review the waiver language. Agree to the terms and conditions and select **Continue**.



Step 7: Review shopping cart, then select **Proceed to Checkout**.



Step 8: Review the billing information, enter payment information then select **Continue** to process. Once entered you will be taken to a confirmation page. An email receipt is automatically sent to the email address on file.

