

Dakota City Node 2, South St. Paul Signage framework

Sign Types "I": Interpretive | Instructional

Sign Types "L": Location

Sign Types "E": Environmental

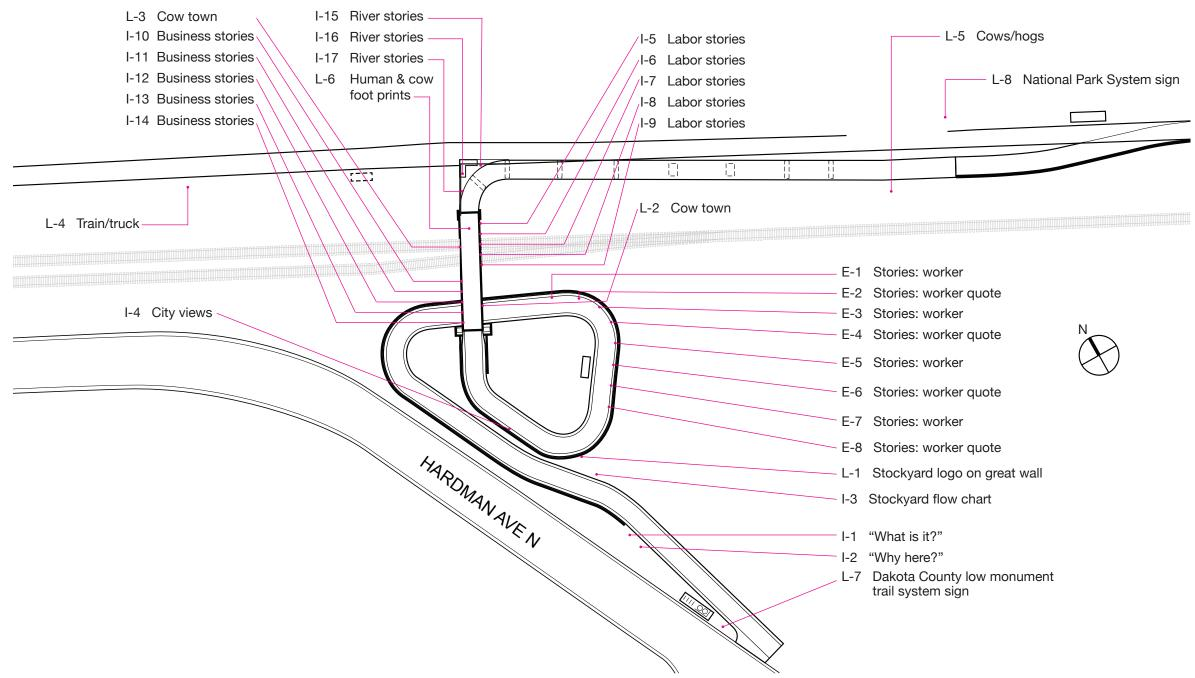
NOTE:

MORE INFORMATION TO BE PROVIDED

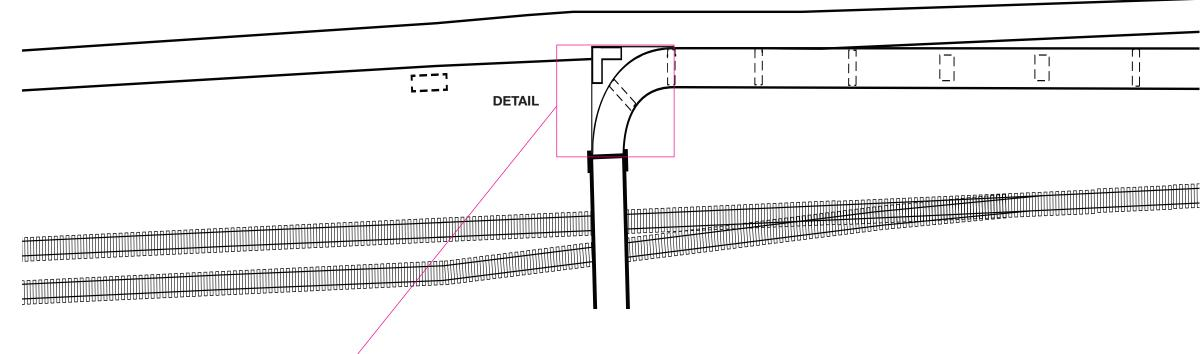
SIGN TYPE

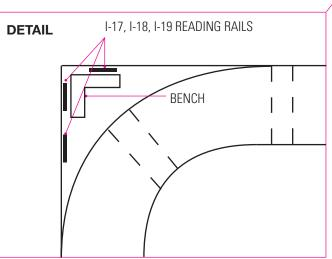
Sign	Sign type	Sign content
I-1	"WHAT IS IT?"	Union stock yards gate photo with copy
I-2	"WHY HERE?"	1920s railroad map image with copy
I-3	Stockyard flow chart	The public livestock market illustration
L-1	Stockyard logo on great wall	South St. Paul World's Largest Stockyard 1886 image
E-1	Stories: worker	Photo of a male worker
E-2	Stories: worker quote	"There was some old boys" with gate latch attached
E-3	Stories: worker	Photo of women workers in uniform
E-4	Stories: worker quote	"We paid for the frocks" with metal mesh attached
E-5	Stories: worker	Photo of male worker
E-6	Stories: worker quote	"There was no end to the movement" with wood attached
E-7	Stories: worker	Photo of male worker eating and holding a cup
E-8	Stories: worker quote	"My dad"
I-4	City views	2 gty photos, panoramic city view and water tower, horse and carts with copy
I-5	Labor stories	Photo "New Jobs in the Packing Plant" of women working for Swift meat trimming dept. with copy
I-6	Labor stories	2 qty photos "Picket and Protests" of striking workers with copy and quote
I-7	Labor stories	2 qty photos "I started Swifts in '47" of women workers with copy and quote
I-8	Labor stories	2 gty photos "Upheaval" of striking workers with copy and quote
I-9	Labor stories	Photo "Daily Commute" of trolley and cars in South St. Paul with copy and quote
I-10	Business stories	2 qty photos "It's dirty all the way along" of cows and worker with copy
I-11	Business stories	2 qty photos "Rails to Roads" with copy
I-12	Business stories	Photo "End of and Era" plant demolition with copy
I-13	Business stories	2 qty photos "It's dirty all the way along" of livestock corrales
I-14	Business stories	2 qty photos "Coming home from work" city views
L-2	Cow town	"Cow Town" type on bridge
L-3	Cow town	"Cow Town" type on bridge
I-15	River stories	2 qty photos "A Changing River" of river views with copy
I-16	River stories	Photo "Wasted River" of river view with copy and quote
I-17	River stories	2 qty photos "It was just a phenomenal story" of trash and river barge with quote
L-4	Train/truck	Photos: train viewed from one direction and truck viewed from the other direction
L-5	Cows/hogs	Photos: cows viewed from one direction and hogs viewed from the other direction
L-6	Human & cow foot prints	Human & cow foot print on bridge deck
L-7	Dakota County	Low monument trail system sign
L-8	National Park	Park system sign

SIGNAGE PLAN



LOCATION PLAN: BRIDGE ADDITION





TYPOGRAPHY AND COLOR PALETTE

Univers 47 Light Condensed

ABCDEFGHIJKLMNOPQRSTUVWXYZ abcdefghijklmnopqrstuvwxyz 1234567890

Univers 57 Condensed

ABCDEFGHIJKLMNOPQRSTUVWXYZ abcdefghijklmnopqrstuvwxyz 1234567890

Univers 67 Bold Condensed

ABCDEFGHIJKLMNOPQRSTUVWXYZ abcdefghijklmnopqrstuvwxyz 1234567890

Color palette

C 25 M 69 Y 97 K 54

C 8 M 6 Y 27 K 0

Dakota County Brand Color palette

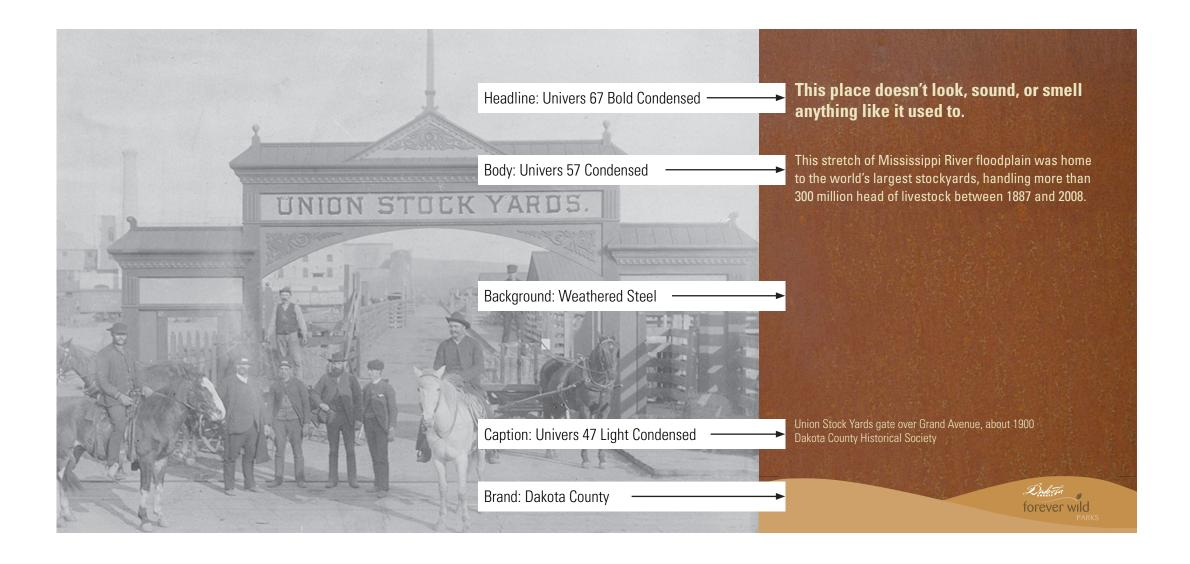
C 19 M 36 Y 65 K 0 C 22 M 44 Y 81 K 3

Finishes





SAMPLE GRAPHIC STANDARDS

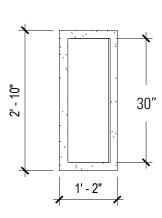


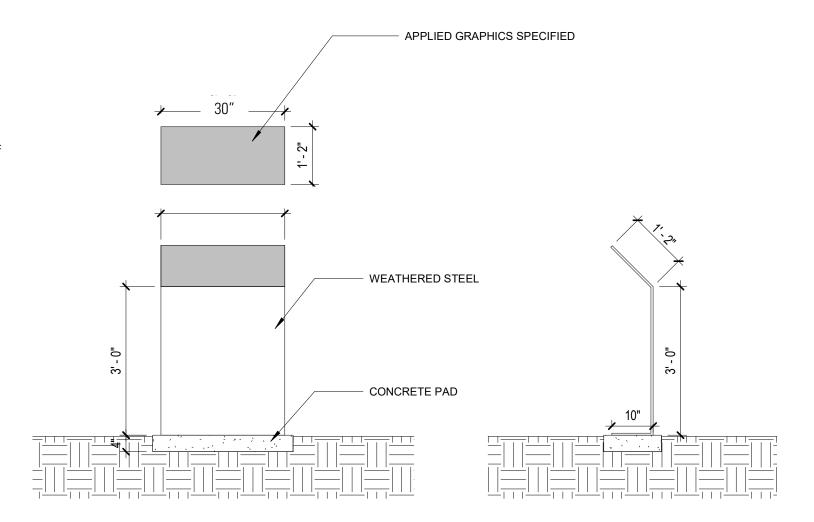
applied to plate. Base of plate bolted to concrete pad.

bolted to concrete pad. I-1, I-2 **BLADE SIGNS**

Notes:

3/8" formed aluminum blade weathered steel finish. Panels to be Alto graphic embedded stud mounted to blade. Base of plate bolted to concrete pad.












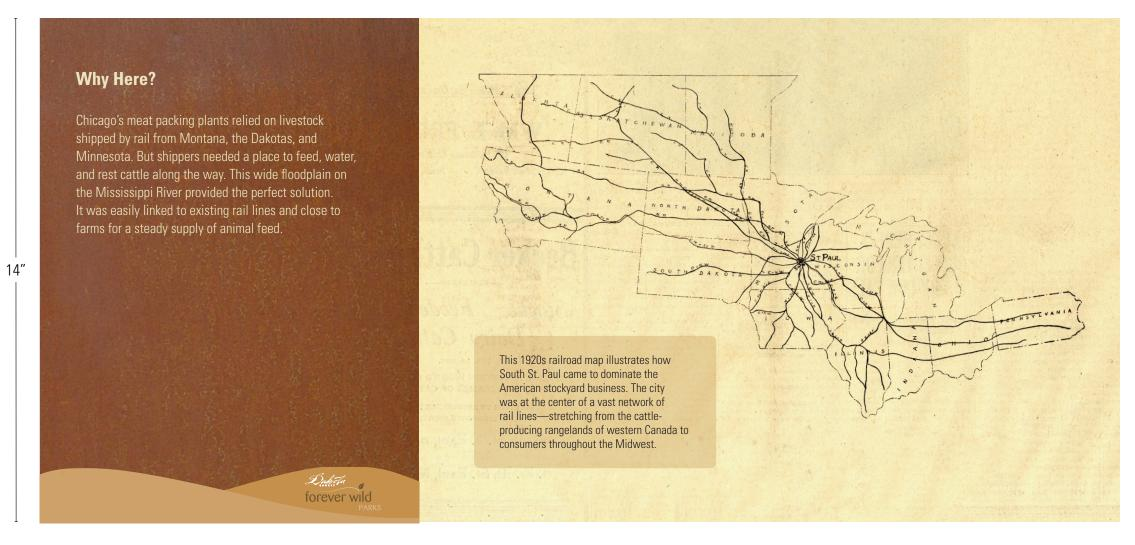
I-1 WHAT IS IT?

30"



1-2 WHY HERE?

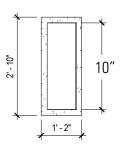
30"

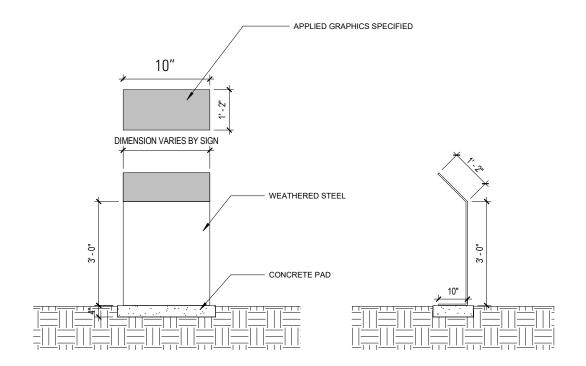


I-3 BLADE SIGNS

Notes:

3/8" formed aluminum blade weathered steel finish. Panels to be Alto graphic embedded stud mounted to blade. Base of plate bolted to concrete pad.












-3 **STOCKYARD FLOW CHART**

10"




14"

L-1 STOCKYARD LOGO ON GREAT WALL

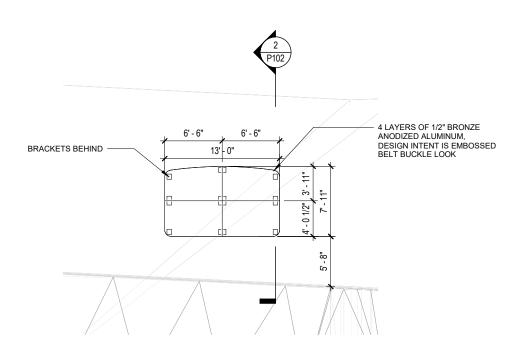
SOUTH ST. PAIL

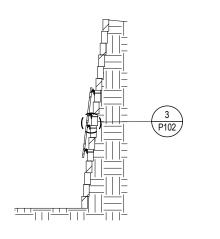
1886

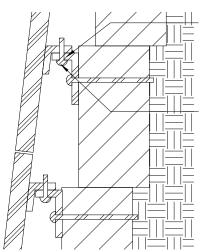
WORLD'S LARGEST STOCKYARDS



L-1 STOCKYARD LOGO ON GREAT WALL







- SIZE, LOCATION, DESIGN, AND NUMBER OF BRACKETS AND FASTENERS TO BE DETERMINED BY FABRICATOR. REPRESENTATION FOR DESIGN INTENT

- BOLT THROUGH BOTTOM ANGLE, NO NUT REQUIRED ON TOP BRACKET EXCEPT TOP PANEL TO LOCK IN PLACE

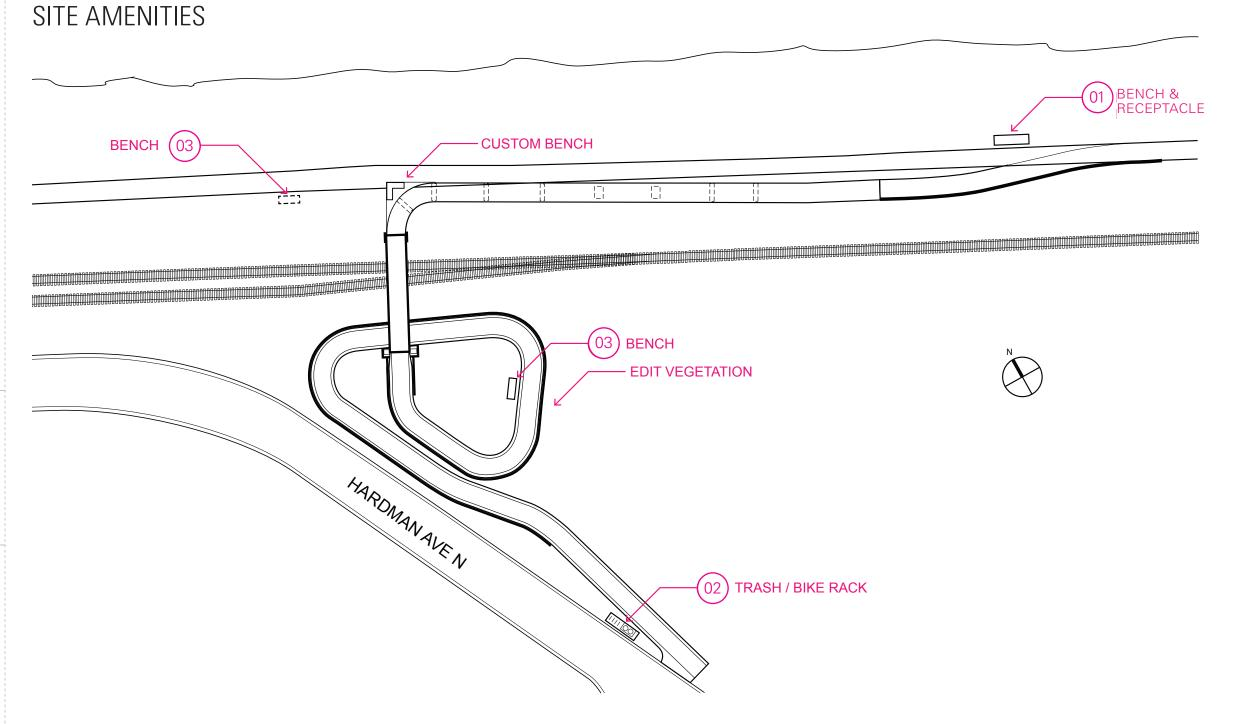
1 STOCKYARD LOGO ELEVATION NTS

2 LOGO SECTION
NTS

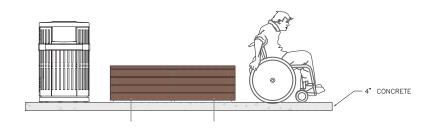
3 LOGO SECTION - DETAIL NTS

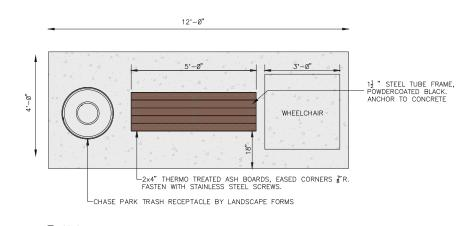
Notes:

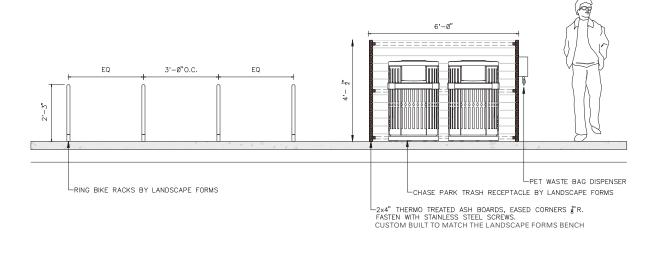
Four layers of 1/2 inch bronze anodized aluminum cut into shape of buckle design, welded together/hidden joints. Plate mounted to brackets bolted to CMU block retaining wall.

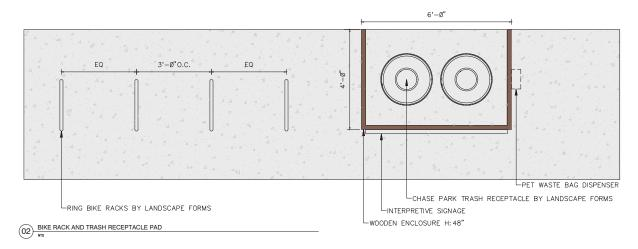


SITE AMENITIES

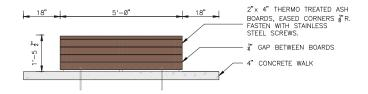


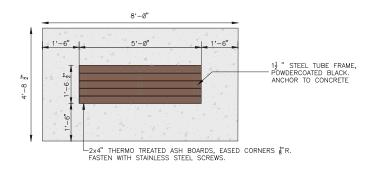






SITE AMENITIES









LANDSCAPE FORMS PARALLEL 42 MODULAR WOOD BENCH STRAIGHT UNIT

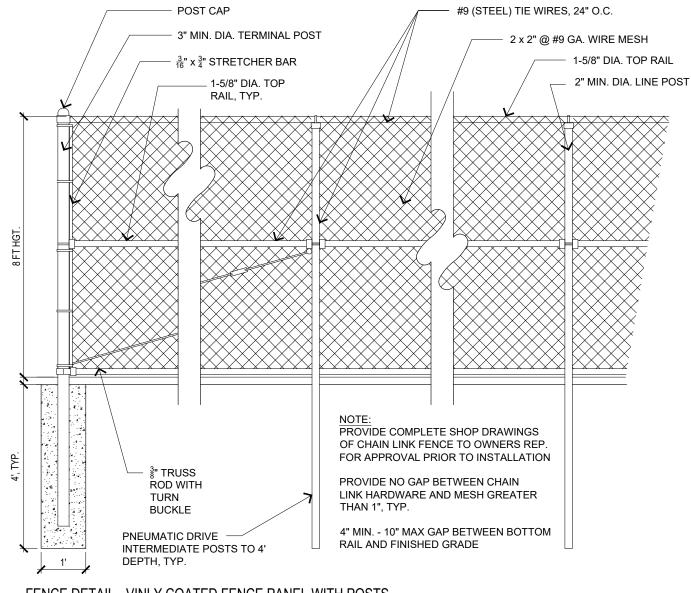




SIZE: 5" D x 10" W x 17" L



SITE AMENITIES



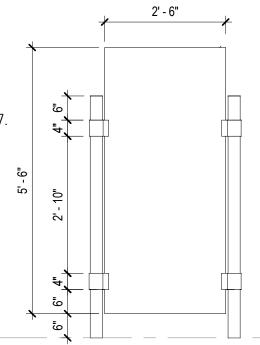
FENCE DETAIL - VINLY COATED FENCE PANEL WITH POSTS

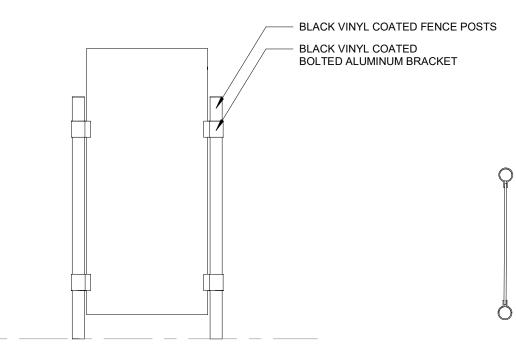
NTS

E-1, E-2, E-3, E-4, E-5, E-6, E-7, E-8 **WORKER STORIES**

Notes:

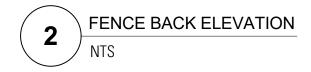
1/2 Panels to be Alto graphic embedded. Graphics one side, back finished to match weathered steel. Panels bolted to black vinyl coated aluminum bracket to attach to black vinyl coated fence posts. Add post caps per fence detail on page 17.





GROUND LEVEL 100' - 0"



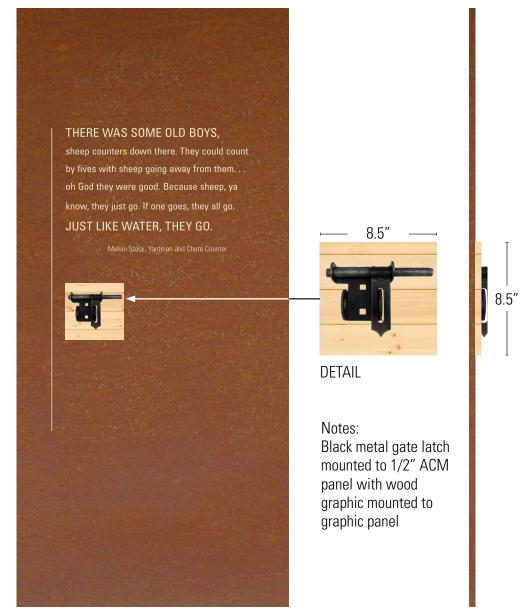




E-1 WORKER STORIES

66"


E-2 **WORKER QUOTE**



E-3 WORKER STORIES



E-4 **WORKER QUOTE**



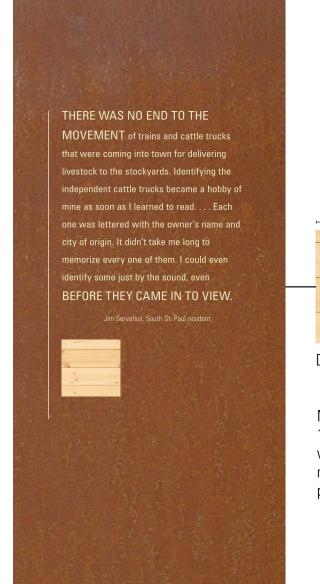
E-5 **WORKER STORIES**

66"

30"



E-6 **WORKER QUOTE**






DETAIL

Notes: 1/2" ACM panel with wood graphic mounted to graphic panel


section

8.5"

E-7 **WORKER STORIES**



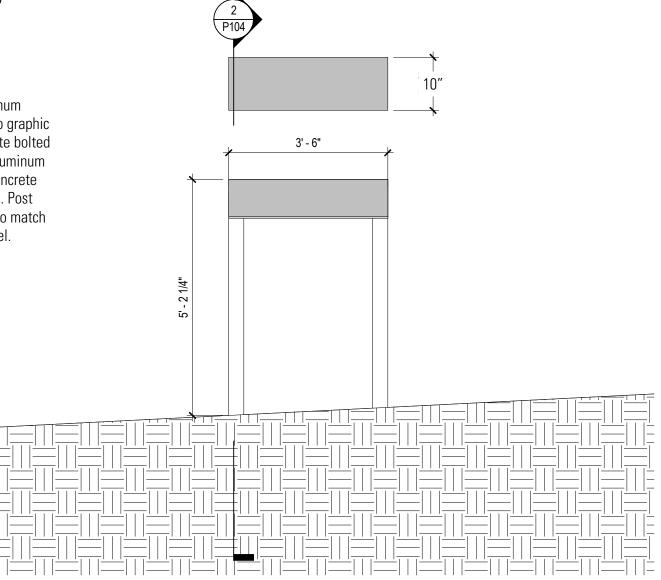
E-8 **WORKER QUOTE**

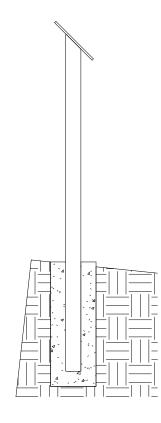


I-4 **CITY VIEW**

Notes:

1/2 inch aluminum plate to be Alto graphic embedded. Plate bolted to 4" square aluminum posts, set in concrete below frostline. Post to be finished to match weathered steel.








LANDSCAPE SIGN ELEVATION


NTS


2 LANDSCAPE SIGN SECTION

NTS

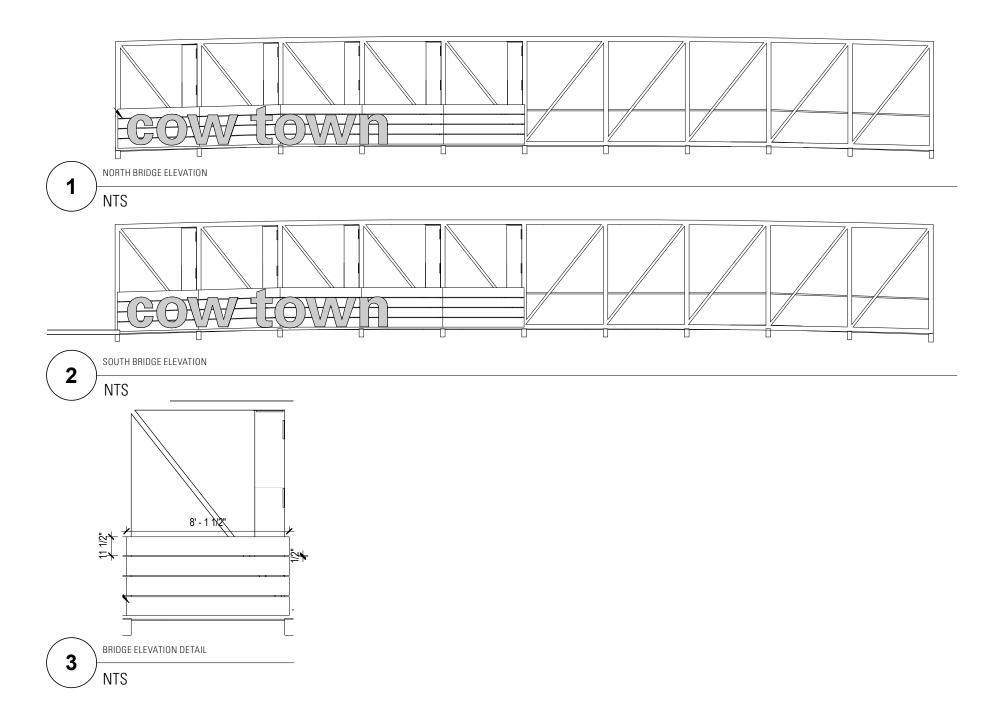
I-4 **CITY VIEW**



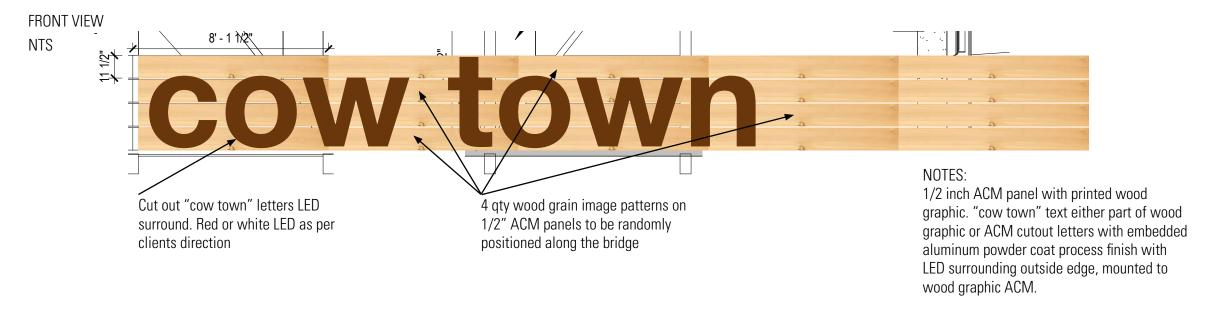


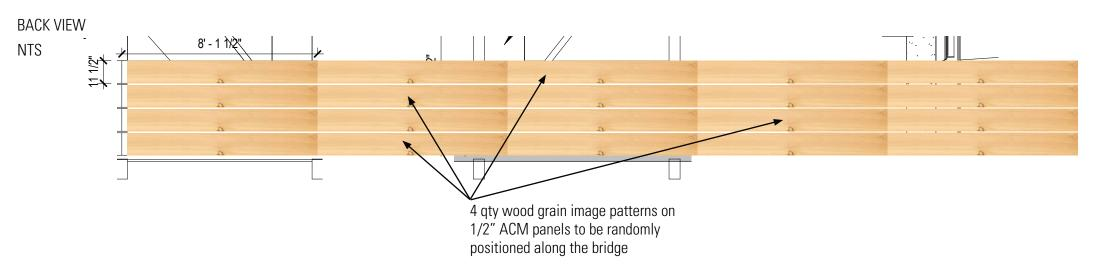


SOUTH ELEVATION ILLUSTRATION



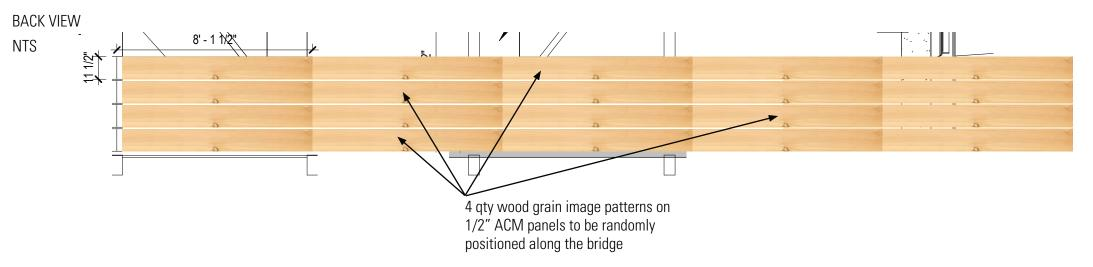
OPTION: 1





OPTION: 2





OPTION: 1



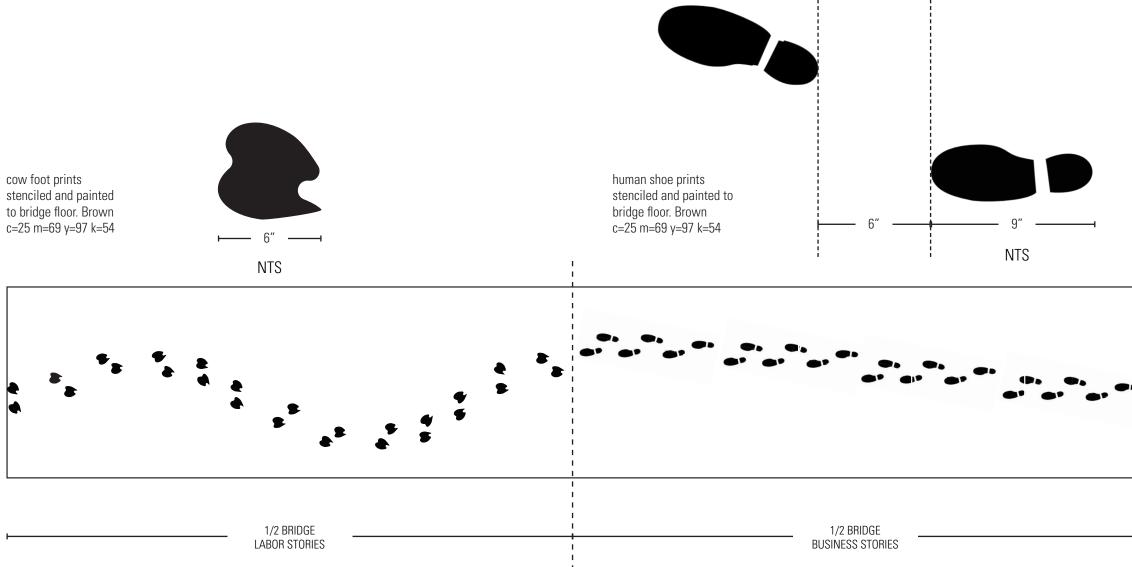
Cut out "cow town" letters LED surround. Red or white LED as per clients direction





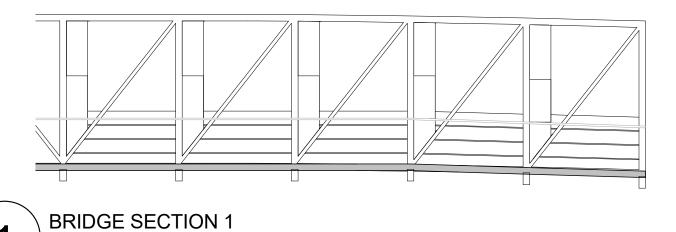
"cow town" lettering and wood grain image on 1/2" ACM panels mounted to bridge

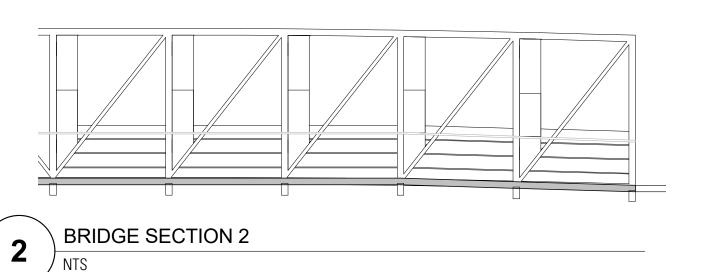
L-6 **HUMAN & COW FOOT PRINTS**

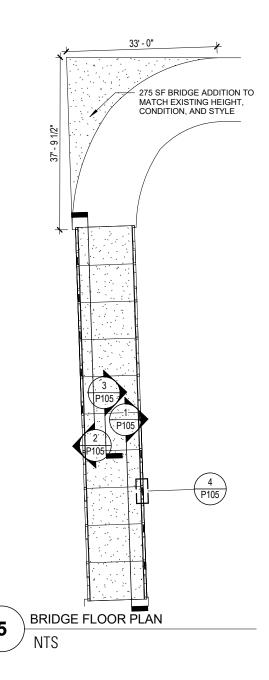


NTS

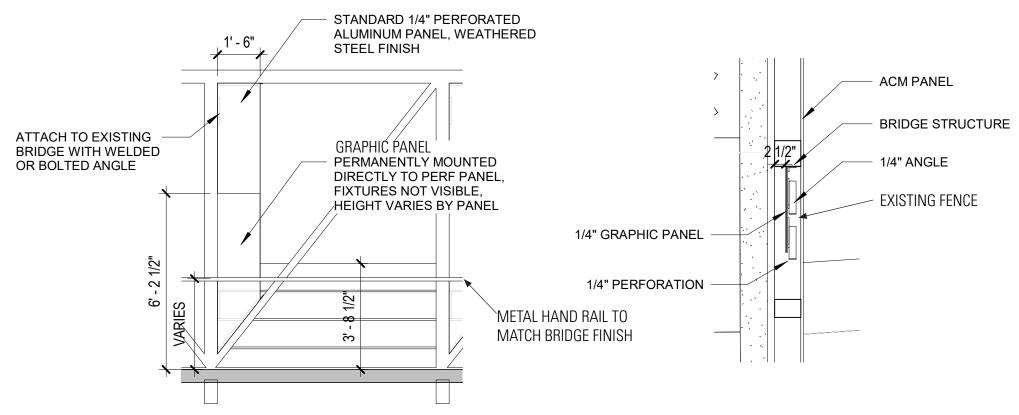
I-5, I-6, I-7, I-8, I-9 **LABOR STORIES** I-10, I-11, I-12, I-13, I-14 **BUSINESS STORIES**





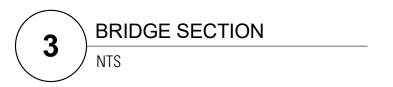


I-5, I-6, I-7, I-8, I-9 **LABOR STORIES**I-10, I-11, I-12, I-13, I-14 **BUSINESS STORIES**



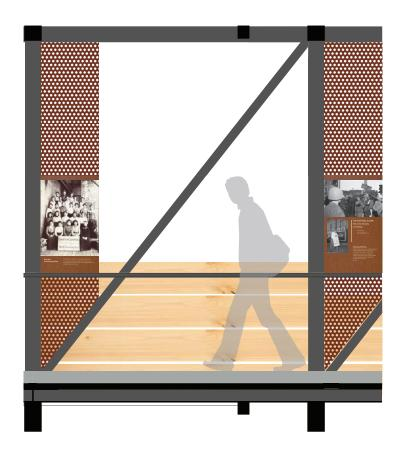
Notes:

1/4 inch aluminum perforated plate with Alto graphic embedded, 3/8" dia. perforations, 1 inch unperforated border. Attach perforated plate to existing bridge frame with angle or brackets. 1/8 inch graphic panel attached to perforated plate with invisible fastening. Back side of perforated plates and attachments to be weathered steel finish.





I-5, I-6, I-7, I-8, I-9 **LABOR STORIES** I-10, I-11, I-12, I-13, I-14 **BUSINESS STORIES**



ILLUSTRATION




I-5 LABOR STORIES

30"

18" SWIFT PO COMPANY Meat Trimming Dept. New Jobs in the Packing Plants In 1930, less than one percent of all employed women in the U.S. worked in meatpacking. In South St. Paul, 13 percent of wage-earning women worked in the industry, including hundreds of immigrants from eastern Europe.

I-6 LABOR STORIES



35

1-7 **LABOR STORIES**

18" 30" I started Swift's in '47 IT'S A WONDER THAT I STAYED because they put me in the frozen meats department, and it was cold.
.. this girl I worked with, she was
very, very nice. She knew I was
cold, so she said 'Why don't you go cod, so she said. Why don't you go upstairs.' So instead of going to the bathroom, I went upstairs and was warming my hands because I was so cold. If it wasn't for her, I don't think I'd have gone back the next day. . THAT'S MARGE, AND WE'VE BEEN FRIENDS FOREVER.

I-8 LABOR STORIES

Upheaval and one individual that I remember was going to go through the line with his fairly new automobile. He got part way and they all swarmed around him and tipped his car over on the side. Peace officers came on the side. Peace officers came down there and uprighted him, and they said, "Fella, back this thing out of here and don't try it again," BECAUSE THEY DIDN'T WANT TO SEE ANY FURTHER VIOLENCE.

I-9 LABOR STORIES

Daily Commute


In the 1940s, the South St. Paul packing houses provided jobs to roughly half of employed men and women living in St. Paul's Mexican community.

South St. Paul provided work, but not homes for local Mexicans families.

Workers began and ended their days on the Concord Street streetcar

Streetcar heading into St. Paul on Concord Street, 1949
Dakota County Historical Society


I-10 BUSINESS STORIES



I-11 LABOR STORIES

Rails to Roads

I-12 BUSINESS STORIES



I-13 LABOR STORIES

18"


It's dirty all the

30"

It's dirty all the way along THEY HAD TO WAIT 'til it chilled down and got the animal heat out of it. . . . They would get their various cuts out of that. . . . and you had the remainder, trunk or belly, as we called it. That was sliced and trimmed . . . then it went down to the sweet pickle, we called it, where they cured them . . . in the brine, then sent over and smoked, then SUCED AND SHIPPED OUT FOR THE STORES. Leonard Carlier, pork cutting department, Swift and Company, 1948 - 1959 BETWEEN THE STOCKYARDS AND THE PACKING HOUSES, that's what this whole town was built on. The banking and all the merchants. Everything supported the community. And the stockyards were just AS INTEGRAL AS THE PACKING HOUSES. Joseph Kaliszewski, State Weightmaster

I-14 BUSINESS STORIES


18



Coming home from work

SOME PEOPLE WOULD RIDE the jitney [bus]. But otherwise people would walk, and say at 3:30 when the stockyards were kind of cleaning up and Swifts would be emptied out and all of those people would be going up Grand Avenue. It would be just like solid people going up the hill. SO YOU GOT TO KNOW A LOT OF PEOPLE, JUST BY WALKING ALONG.

lob Keogh, Central Livestock Sales



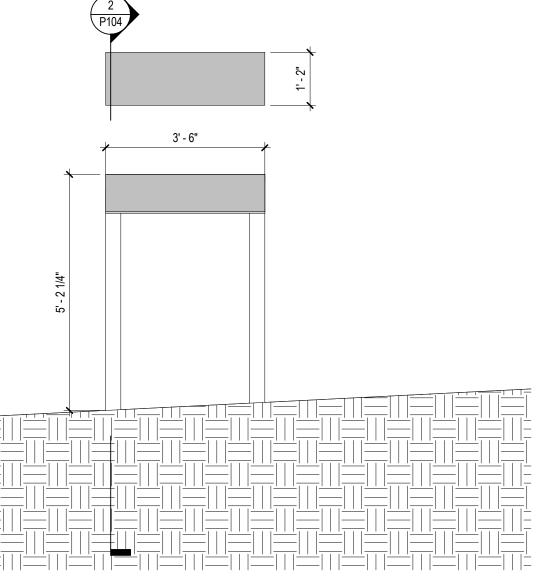
THE STREETCAR TRACKS ran within 20 feet of our front door, and the railroad tracks were directly behind our house. Beyond the tracks were . . . the world's largest stockyards, and the huge mestpacking plants of Swift's and Amour's. . . Twenty-four-seven, there were cattle lowing, pigs squealing and sheep bleating. Amazingly enough, IT ALL SEEMED QUITE NORMAL FOR THE FOLKS WHO LIVED THERE.

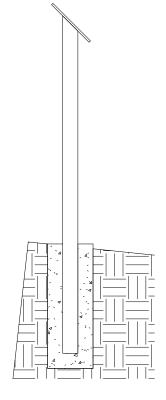
Jim Servatius, South St. Paul resident

I-15, I-16, I-17 **RIVER STORIES**

Notes:

1/2 inch aluminum plate to be Alto graphic embedded. Plate bolted to 4" square aluminum posts, set in concrete below frostline. Post to be finished to match weathered steel.







LANDSCAPE SIGN ELEVATION

NTS

2 LANDSCAPE SIGN SECTION NTS

14"

I-15 RIVER STORIES


A Changing River

Wing dams built of stomes and branches constricted the flow of varter, scouring a deeper channel for stomehours. A level between the falloued tracks and the free vars built higher and higher following each major flood.

When Mingarred at S. St. Paul, Min tooling up stream, 1891 |
Seven Stone, photographers U.S. Arry Copy of Explanation Control Science (Science Copy) |
Seven St. Paul, Mingarred at S. St. Paul, Mingarred (Science Copy) |
Seven St. Paul, Mingarred at S. St. Paul, Mingarred (Science Copy) |
Seven St. Paul, Mingarred at S. St. Paul, Mingarred (Science Copy) |
Seven St. Paul, Mingarred at S. St. Paul, Mingarred (Science Copy) |
Seven St. Paul, Mingarred at S. St. Paul, Mingarred (Science Copy) |
Seven St. Paul, Mingar

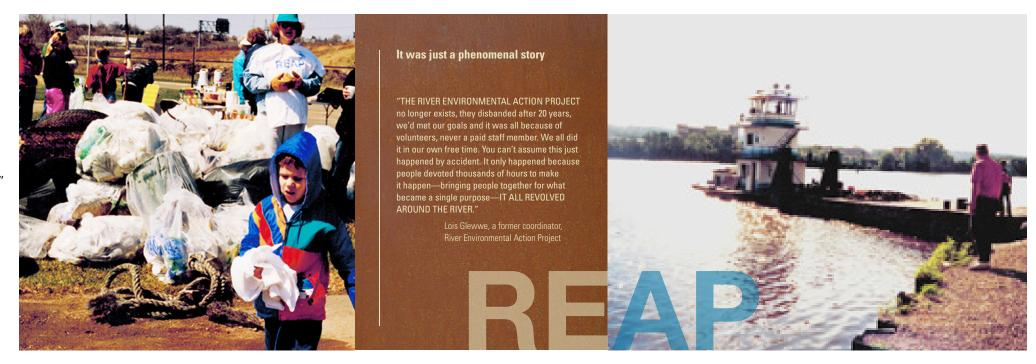
I-16 RIVER STORIES

12"



I-16 RIVER STORIES

42"



I-4, L-5 **LENTICULAR SIGNS** 11' - 3" 11' - 5 1/2" 11' - 5 1/2" 11' - 3" **LENTICULAR SECTION 2** LENTICULAR ELEVATION FRONT LENTICULAR SECTION LENTICULAR ELEVATION BACK P107 LENTICULAR PLAN LENTICULAR PLAN DETAIL

NOTES:

NTS

Square aluminum tube posts with weathered steel finish set in concrete below frostline. Aluminum channel horizontal members with weathered steel finish, welded or bolted joints. Triangular custom

folded brackets attach to horizontal members, with 1/4 inch folded aluminum Alto graphic embedded panel bolted to brackets. Posts and back of lenticular panels to be weathered steel finish.

NTS

L-4 **LENTICULAR**



VIEW LOOKING LEFT




VIEW LOOKING RIGHT

L-5 **LENTICULAR**



VIEW LOOKING LEFT



VIEW LOOKING RIGHT

PROJECT ESTIMATE

DESCRIPTION	ESTIMATE
Bridge Addition:	
design	\$15,000
engineering	\$5,000
construction	\$180,000 - \$250,000
Demolition & Earthwork:	
Earthwork Mobilization/SWPP	\$5,000
Hardscape:	
Steel edging	\$450
Landscape:	4
Grass Seed Restoration	\$3,000
Site Furnishings (includes installation):	4
Decorative sign lighting	\$3,700
Electrical service changes	\$2,400
Waste enclosure	\$4,500
Waste receptacle	\$5,400
Bike rack	\$2,800
Custom bench	\$13,000
Dog waste bag dispenser	\$700
TOTAL	\$240,950
	+= 10,000

DESCRIPTION	SUBTOTAL BY SIGN TYPES
Sign type:	
I-1	****
I-2	\$6,000
Sign type:	фо. ого
I-3	\$3,250
Sign type: L-1	\$18,000
Sign type:	Ψ10,000
E-1	
E-2	
E-3	
E-4	
E-5	
E-6	
E-7	
E-8	\$34,200
Sign type:	
I-4	\$2,960
Sign type:	
L-2	
L-3	\$29,100
Sign type:	.
L-6	\$1,850
Sign type:	
I-5	
I-6 I-7	
I-7 I-8	
I-0 I-9	
I-10	
I-10	
I-12	
I-13	
I-14	\$25,000
Sign type:	. ,
I-15	
I-16	
I-17	\$8,880
Sign type:	
L-4	
L-5	\$29,100
	<u> </u>
TOTAL	\$158,340